

#### NOTICE

NOTICE IS HEREBY GIVEN THAT THE TWENTY SEVENTH ANNUAL GENERAL MEETING OF THE MEMBERS OF XANDER FINANCE PRIVATE LIMITED WILL BE HELD ON MONDAY, SEPTEMBER 25, 2023 AT 5:00 P.M. (IST) THROUGH VIDEO CONFERENCING/AUDIO-VISUAL ELECTRONIC COMMUNICATION MEANS ("VC/AVEC"), TO TRANSACT THE FOLLOWING BUSINESSES:

### **ORDINARY BUSINESS:**

- 1. To receive, consider and adopt:
  - a) the Audited Standalone Financial Statements of the Company for the Financial Year ended March 31, 2023 together with the Reports of the Board of Directors and the Auditors thereon; and
  - b) the Audited Consolidated Financial Statements of the Company for the Financial Year ended March 31, 2023 together with the Report of the Auditors thereon.

By order of the Board of Directors Xander Finance Private Limited

MANSI

Disputs from the yakket (Albert)

Children (Albert)

CHINKIT

CHINKI

Mansi Gandhi Company Secretary

ICSI Membership No: ACS-58471

Date: September 20, 2023

Place: Mumbai



#### Notes:

- 1. Due to outbreak of COVID-19 pandemic, the Ministry Of Corporate Affairs ("MCA") has vide its General Circular No. 14/2020 dated April 08, 2020, General Circular No. 17/2020 dated April 13, 2020, General Circular No. 20/2020 dated May 5, 2020, General Circular No. 33/2020 dated September 28, 2020, General Circular No. 02/2021 dated January 13, 2021, General Circular No. 19/2021 dated December 08, 2021, General Circular No. 21/2021 dated December 14, 2021, General Circular No. 02/2022 dated May 05, 2022 and General Circular No. 10/2022 dated December 28, 2022 and other applicable circulars, has permitted to hold the Annual General Meeting ("AGM / Meeting") of Members of the Company through Video Conferencing ("VC") / Audio-Visual Electronic Communication means ("AVEC") without the presence of the Members at a common venue. In due compliance with the above MCA Circulars, the AGM of the Company is being convened through VC/AVEC.
- 2. The Members are requested to follow the below instructions: -
- a) Participation:
  - i. Pursuant to the aforementioned general circulars, the physical presence of the Members has been dispensed with and therefore the appointment of Proxy(ies) is/are not permitted. However, in pursuance of Section 112 and 113 of the Companies Act, 2013 ("the Act"), Members may appoint representatives for the purpose of participation and voting in the meeting. The Corporate Members proposing to participate at the meeting through their representative(s), will be required to forward the necessary authorization under Section 113 of the Act and such representation to the Company should be communicated by sending an e-mail to Ms. Mansi Gandhi, Company Secretary at mansi gandhi@xanderfinance.com before the commencement of the Meeting.
  - ii. Members participating through the VC/AVEC facility shall be reckoned for the purpose of quorum under Section 103 of the Companies Act, 2013.
  - iii. The Meeting of the Members will be held through VC/AVEC as per MCA circulars. The Members are requested to use the Dial-in details as mentioned below to join the Meeting:

Weblink	https://us06web.zoom.us/j/83148836549?pwd=4bdTlqxCAoRaPWAw95zgCRYt6MLvYa.1
Meeting	831 4883 6549
ID	
Password	336509

- 3. For ease of participation of the Members, during the Meeting, Members (including their representatives) may post questions through typing in the "comment box"/ "chat box" in the above Dial-in. The Members may also, submit any questions they may have through e-mail at mansi\_gandhi@xanderfinance.com before the commencement of the Meeting.
- 4. On the date of the Meeting, the Members, Directors, Key Managerial Personnel and all other persons authorized to attend the meeting, may join, using above the Dial-in details from 5:00 P.M. (IST) post which, no person shall be able to join the meeting.
- 5. In case, any member requires assistance for using the aforementioned Dial-in before or during the Meeting, you may reach out to Ms. Mansi Gandhi, Company Secretary at <a href="mansi\_gandhi@xanderfinance.com">mansi\_gandhi@xanderfinance.com</a>.
- 6. Voting:



- a. In case a poll is demanded, Chairman shall follow the procedure provided in Section 109 of the Act, and Rules made thereunder, in all other cases matter will be put to vote by way of a show of hands.
- b. On demand of the poll, the Members may vote by sending an e-mail on the designated E-mail ID: mansi\_gandhi@xanderfinance.com stating their assent/ dissent.

Please note that the e-mail with the vote of a member should be sent only from the registered Email ID of the member.

#### 7. Other instructions/information:

- a. Members are requested to address all communications through their registered E-mail ID only.
- b. The recorded transcript shall be maintained in safe custody of the Company.
- c. The Register of Directors and Key Managerial Personnel and their shareholding, maintained under Section 170 of the Act and the Register of Contracts or Arrangements in which Directors are interested, maintained under Section 189 of the Act read with Rules made thereunder, authorizations for voting by body corporates and the Articles of Association of the Company will be available for inspection by the Members through electronic mode. Also, the documents referred to in this Notice are available electronically for inspection without any fee by the Members from the date of circulation of this Notice up to the date of the Annual General Meeting. Members seeking to inspect such registers/documents can send an email to mansi gandhi@xanderfinance.com
- d. The Audited Financial Statements (standalone & consolidated) of the Company for the Financial Year ended on March 31, 2023, the Reports of the Board of Directors and Auditors thereon shall be sent to the Members and to all other persons so entitled on their email IDs registered with the Company/Registrar and Transfer Agents or with the Depository Participant(s).
- e. Members who hold shares in physical form and have not registered / updated their Email addresses with the Company, are requested to register / update the same by writing to the Company at mansi\_gandhi@xanderfinance.com stating details of folio number and attaching a self attested copy of PAN card.
- f. Members holding shares in dematerialised mode, who have not registered / updated their email addresses with their Depository Participants, are requested to register / update their email addresses with the Depository Participants with whom they maintain their Demat accounts.
- g. Members, who need assistance before or during the AGM, can contact Ms. Mansi Gandhi, Company Secretary at 022-61196090 or email her at mansi gandhi@xanderfinance.com.
- h. Since the AGM will be held through VC/OAVM, the Route Map is not annexed in this Notice.

By order of the Board of Directors Xander Finance Private Limited

MANSI
CHINKIT

Mansi Gandhi Company Secretary

ICSI Membership No:ACS-58471

Date: September 20, 2023

Place: Mumbai



### TWENTY-SEVENTH ANNUAL REPORT FINANCIAL YEAR: 2022-23

## XANDER FINANCE PRIVATE LIMITED ('THE COMPANY') (CIN: U65921MH1997PTC258670)

BOARD OF DIRECTORS

Mr. Rohan Sikri

Mr. Rajesh Kumar Jogi

Mr. Tariq Chinoy

Mr. Varun Gopinath (till July 19, 2023)

STATUTORY AUDITOR

M/s. Ravi Rajan & Co. LLP, Chartered

Accountants

PRINCIPAL OFFICER

Mr. Tariq Chinoy

SECRETARIAL AUDITOR

M/s. RJSY & Associates, Company Secretaries

REGISTERED AND CORPORATE OFFICE

101, 5 North Avenue, Maker Maxity, Bandra Kurla Complex, Bandra East,

Mumbai – 400051 Tel No.: 022-61196010

Fax No.: 022-61196080

Email: info@xanderfinance.com

**SECURITY & DEBENTURE TRUSTEES** 

Catalyst Trusteeship Limited Windsor, 6<sup>th</sup> Floor, Office No. 604, C. S. T. Road, Kalina, Santacruz (East),

Mumbai – 400098 Tel. No.: 022-49220555

Email: dt.mumbai@ctltrustee.com

DESIGNATED DIRECTOR

Mr. Rajesh Jogi

COMPANY SECRETARY & COMPLIANCE OFFICER

Ms. Mansi Gandhi

INTERNAL AUDITORS

M/s. Aneja Associates, Chartered Accountants

**BRANCH OFFICES** 

Gurgaon Bengaluru

Chennai

**REGISTRAR & TRANSFER AGENT** 

Link Intime India Private Limited C 101, 247 Park, LBS Marg,

Vikhroli (West), Mumbai – 400 083.

Tel. No.: 022-49186270 Fax. No.:022-49186060

Email: rnt.helpdesk@linkintime.co.in



### DIRECTORS' REPORT

### TO, THE MEMBERS

Your Directors take pleasure in presenting the Twenty-Seventh Annual Report on the affairs of your Company together with the annual audited financial statements for the year ended March 31, 2023.

### 1. FINANCIAL HIGHLIGHTS:

The highlights of the standalone financial statements of the Company for the Financial Years 2021-22 and 2022-23 are as under:

Particulars	For the year ended March 31, 2023 (₹ In Crores)	For the year ended March 31, 2022 (₹ In Crores)
Total Income	47.13	65.99
Total Expenditure	39.98	46.82
Profit before tax	7.15	19.17
Less: Provision for taxation		
- Current Tax	4.62	
- Deferred Tax	(3)	5.81
Net Profit after tax	5.54	13.36
Earnings per share (Face Value ₹ 10/-)		
- Basic (In ₹)	0.37	0.90
- Diluted (In ₹)	0.37	0.90

The highlights of the consolidated financial statements of the Company for the Financial Years 2021-22 and 2022-23 are as under:

Particulars	For the year ended March 31, 2023 (₹ In Crores)	For the year ended March 31, 2022 (₹ In Crores)
Total Income	45.91	66.40
Total Expenditure	40.03	46.88
Profit before tax	5.88	19.52
Less: Provision for taxation		
- Current Tax	4.72	0.09
- Deferred Tax	(3)	5.81
Net Profit after tax	4.16	13.62



Earnings per share (Face Value ₹ 10/-)		
- Basic (In ₹)	0.28	0.92
- Diluted (In ₹)	0.28	0.92

### 2. FINANCIAL PERFORMANCE AND COMPANY'S STATE OF AFFAIRS:

Over the past two years, owing to the overall economic scenario and challenges faced by the Non-Banking Financial Company ('NBFC') industry and the real estate sector, your management in concurrence with the Board has decided to follow a far more conservative approach, focussing on monetizing the underlying assets and deleveraging its liabilities. Considering the prevalent market risks during this period, it is with this objective and guidance that the Company has seen limited fresh disbursements resulting in muted growth in Assets Under Management ('AUM') during the period under review. The AUM as it stands today is a result of a calibrated, account-wise strategy adopted by the Company over this two-year period to achieve the agreed objective and has thus resulted in large realizations, utilized to pay down borrowings.

Simultaneously, the Company continues to maintain a healthy asset book backed by adequate security/hard collateral and continues to implement robust control and checks over its security including cash-flow being generated from its borrowers.

The revenue of your Company decreased from ₹65.99 crores in financial year 2021-22 to ₹47.13 crores in the financial year 2022-23, a decline of 28.57% over the previous financial year. The Net Profit after Tax has decreased from ₹13.36 crores to ₹5.53 crores. Due to the prepayments from select borrowers, Asset Under Management of the Company reduced from ₹258.68 crores to ₹83.76 crores as compared to the previous financial year.

Continuing to maintain a prudent provisioning policy for loan assets, the Company is carrying Expected Credit Loss ('ECL') provision of ₹ 8.37 crores as on March 31, 2023 which is in excess of the minimum regulatory requirement for standard asset provisioning of 0.40% as stipulated by the Reserve Bank of India ('RBI') pursuant to applicable regulations in this regard for the financial year 2022-23. Your Company has maintained sufficient liquidity in form of fixed deposits with Banks; well managed its Asset Liability Management ('ALM') profile and maintained its conservative underwriting practices.

Your Company has continued to maintain its prudent practices towards real estate and corporate lending. It has adopted stringent asset recovery measures. The gross NPA was 41.85% and net NPA was 35.68% as on March 31, 2023. The gross NPA was 6.71% and net NPA was 6.06% as on March 31, 2022.

The Company intends to leverage its expertise and gradually start increasing its AUM with fresh disbursals targeting deals with solid security structures and opportunities in debt-syndication, advisory and asset management. With continued and sustained support from management, pedigree of the Board, and a very strong and experienced team of professionals, the Company is well poised to enter the next phase of its growth cycle as per the planned approach.



#### 3. TRANSFER TO RESERVES:

During the year under review, an amount of ₹ 1.11 crores (previous year: ₹2.67 crores) was transferred to Statutory Reserve as required under section 45-IC of the Reserve Bank of India Act, 1934.

### 4. CAPITAL ADEQUACY:

Your Company has maintained a healthy capital adequacy ratio at well above the levels directed by RBI. As on March 31, 2023, the overall capital adequacy ratio of your Company was 147.54% (85.67% as on March 31, 2022). Your Company aims to maintain adequate capital cushion over and above the regulatory requirements.

### 5. DIVIDEND:

During the financial year 2022-23, your Company had declared an interim dividend of ₹2.9268 per share to the shareholders of the Company as on November 30, 2022 from the retained earnings and accumulated profits of the Company. (No final dividend has been recommended for the year ended March 31, 2023.)

### 6. NON - DEPOSIT ACCEPTING NBFC:

Your Company being a Systemically Important Non-Banking Financial (Non-Deposit Accepting or Holding) Company has not accepted any deposits from public and shall not accept any deposits from the public without obtaining prior approval from the RBI. Accordingly, the disclosure requirements under Rule 8(5)(v) and (vi) of the Companies (Accounts) Rules, 2014 are not applicable to the Company.

### 7. RESERVE BANK OF INDIA ('RBI') REGULATIONS - COMPLIANCE:

As on March 31, 2023, the Company has complied with all regulations and guidelines of the RBI, as are applicable to it as a Systemically Important Non-Deposit Accepting Non-Banking Financial Company.

In terms of Master Direction- Non-Banking Financial Company Returns (Reserve Bank) Directions, 2016 issued vide notification no. DNBS.PPD.02/66.15.001/2016-17 dated September 29, 2016, your Company has obtained a certificate from its Statutory Auditors, certifying that the Company has complied with the terms and conditions relating to foreign direct investment in India as prescribed in the said Master Directions.



# 8. COMPLIANCE WITH PROVISIONS OF FOREIGN EXCHANGE MANAGEMENT (NON-DEBT INSTRUMENTS) RULES, 2019 RELATING TO DOWNSTREAM INVESTMENT:

In terms of Foreign Exchange Management (Non-debt Instruments) Rules, 2019 dated October 17, 2019 announced by Ministry of Finance (Department of Economic Affairs), your Company has obtained a certificate from its Statutory Auditors, certifying that the Company has complied with the provisions of downstream investment as prescribed in the rules.

### 9. ASSET - LIABILITY MANAGEMENT AND FINANCIAL LEVERAGE:

Your Company has a well-defined Asset/Liability Management Policy ('ALM') policy to address the risk of mismatch between assets and liabilities. Your Company's Asset-Liability Committee ('ALCO') is set up in line with the guidelines issued by RBI. It monitors asset-liability mismatches to ensure that there are no imbalances or excessive concentrations on either side of the Balance Sheet.

Your Company follows a conservative and prudent cash flow management policy. The Company raises resources for a longer tenor than the experienced maturity of its assets which is supported by a conservative leverage ratio.

Your Company recognises the risk of funding long term projects with short term tenor funds and thus has not borrowed any short term funds. Your Company has a well managed ALM profile and has averted the possibility of a liquidity squeeze in its business operations. The Company has repaid all borrowings during the year and there is no debt outstanding as on March 31, 2023.

Your Company has never defaulted on its liabilities and has timely serviced its dues on respective due dates. No liquidity risks were foreseen and the surplus funds of the Company were parked in fixed deposits with the banks. The Company has adopted a sound liquidity risk management framework which involves detailed analysis and estimation of the cash inflows and outflows over various time buckets.

### 10. DEBT SOURCING

In continuation with its business strategy, your Company has deleveraged its liabilities and has not raised any fresh debt capital during the financial year 2022-23. The primary focus of the Company was monetisation of the underlying portfolio and ensuring maximum collections from the borrowers. Considering the cash flow position of the Company and availability of funds, the debt was repaid during the year. Accordingly, the Company does not hold any debt as on March 31, 2023. Non-convertible debentures listed on WDM segment of BSE Limited have been delisted with effect from October 24, 2022.



## 11. PARTICULARS OF LOANS, GUARANTEES AND INVESTMENTS UNDER SECTION 186 OF THE COMPANIES ACT, 2013:

The Company, being a Non-Banking Financial Company registered with the Reserve Bank of India and engaged in the business of giving loans, is exempt from complying with the provisions of section 186 of the Companies Act, 2013, in respect of loans and guarantees. Accordingly, the disclosures of the loans given, as required under the aforesaid section, have not been made in this Report.

Information regarding investments covered under the provisions of section 186(1) of the Companies Act, 2013 is provided in the financial statements.

#### 12. CONSOLIDATED FINANCIAL STATEMENTS:

In terms of Section 129 of the Companies Act, 2013, your Company has prepared consolidated financial statements of the Company and its wholly owned subsidiary company 'Balestier Ventures Private Limited' (formerly known as 'Yuj Home Finance Private Limited').

The consolidated financial statements of the Company shall be placed before the ensuing 27<sup>th</sup> Annual General Meeting of the Company along with the standalone financial statements of the Company.

The salient features of the said subsidiary company are given in Form AOC-1 annexed to this Directors' report as 'Annexure I' as required under Section 129(3) of the Companies Act, 2013 read with Rule 5 of the Companies (Accounts) Rules 2014.

### 13. PERFORMANCE REVIEW OF SUBSIDIARY COMPANY / ASSOCIATE COMPANIES / JOINT VENTURES:

Your Company has 1 (one) unlisted wholly owned subsidiary, Balestier Ventures Private Limited (formerly known as 'Yuj Home Finance Private Limited'). Your Company does not have any joint venture(s) / associate company(ies) within the meaning of Section 2(6) of the Companies Act, 2013.

No business operations have been commenced by BVPL during the year under review. During the year under review, your Company has not invested any amount in the equity share capital of BVPL. No loan has been granted by your Company to BVPL during the year under review.

### 14. STATE OF AFFAIRS OF THE COMPANY:

During the year under review, there has been no change in the nature of business of the Company.

### 15. MANAGEMENT DISCUSSION AND ANALYSIS REPORT:

The Management Discussion and Analysis Report for the year under review is presented in 'Annexure – II' forming part of this Annual Report.



### 16. DIRECTORS AND KEY MANAGERIAL PERSONNEL (KMP):

### A. Appointment and cessation of Director(s):

The Nomination and Remuneration Committee recommends to the Board for any appointment of Directors and Key Managerial Personnel of your Company. The Committee considers the qualification, fit and proper status, positive attributes as per the suitability of the role and other skill sets as may be required from the candidate before such appointment.

During the year under review, following changes took place in the composition of the Board of Directors and Key Managerial Personnel of the Company:

- Ms. Hinal Shah, designated Company Secretary of Company, resigned with effect from October 18, 2022.
- Ms. Purnima Paliwal, designated Company Secretary of Company, appointed with effect from December 1, 2022.

After the Financial Year under review, following changes took place in the composition of the Board of Directors and Key Managerial Personnel of the Company:

- a. Ms. Purnima Paliwal, designated Company Secretary of Company resigned with effect from April 05, 2023.
- Ms. Mansi Gandhi designated Company Secretary of Company appointed with effect from April 28, 2023.
- c. Mr. Varun Gopinath, Director of the Company resigned with effect from July 19, 2023.

### B. Director(s) Disclosures:

Based on the declarations and confirmations received in terms of provisions of the Companies Act, 2013, circular(s)/ notification(s)/direction(s) issued by the RBI and other applicable laws, none of your Directors on the Board of the Company are disqualified for appointment as Directors. The Company is not required to appoint Independent Directors under the provisions of the Act and hence statement on declaration under section 149(6) of the Companies Act, 2013 is not applicable.

### 17. EMPLOYEE STOCK OPTION SCHEME:

Your Company has formulated and implemented 'Xander Finance Employee Incentive Scheme 2016' (the 'Scheme') with an intent to reward the employees of the Company for their performance and to motivate them to contribute to the growth and profitability of the Company. The Company also intends to use this scheme to retain talent with the Company.



The said Scheme of the Company is implemented and administered by the Nomination and Remuneration Committee. Pursuant to the recommendation of the Nomination and Remuneration Committee, the Board of Directors at their meeting had granted phantom stocks to eligible employees as per the terms and conditions of the scheme.

Disclosure with respect to the said Scheme in terms of Section 62 of the Act read with Rule 12(9) of the Companies (Share Capital and Debentures) Rules, 2014, have been provided at 'Annexure III' to this Directors' report for financial year ended on March 31, 2023.

### 18. DETAILS OF BOARD AND COMMITTEE MEETINGS:

The dates of Board and Committee Meetings held during the financial year indicating the number of Board and Committee Meetings attended by each director is mentioned in 'Annexure IV' of this Directors' report. Details of sub-committees of the Board during the financial year 2022-23 are as below:

#### a. Audit Committee:

In terms of Section 177 of the Companies Act, 2013, following is the constitution of the Audit Committee:

Name of member	Designation	
Rajesh Jogi	Chairman	
Rohan Sikri	Member	
Tariq Chinoy	Member	

### b. Nomination and Remuneration Committee:

In terms of Section 178 of the Companies Act, 2013, following is the constitution of the Nomination and Remuneration committee:

Name of member	Designation	
Rohan Sikri	Member(chairman)	
Rajesh Jogi	Member	
Tariq Chinoy	Member	

### c. Corporate Social Responsibility Committee:

In terms of Section 135 of the Companies Act, 2013, following is the constitution of the Corporate Social Responsibility committee:

Name of member	Designation
Varun Gopinath	Member (Chairman)
Tariq Chinoy	Member



Rajesh Jogi	Member	

After the Financial Year under review, the CSR Committee was reconstituted with the following members:

Name of member	Designation	
Rohan Sikri	Member	
Tariq Chinoy	Member	
Rajesh Jogi	Member	

### d. Asset-Liability Management Committee:

Your Company has constituted an Asset Liability Management Committee ('ALCO') which is primarily responsible for liquidity risk management; interest rate risk management; credit risk management and other operational risks. The ALCO is responsible for funding and capital planning; determination of the business strategy of the Company in line with the financial budget approved by the Board and forecasting and analyzing of risks and preparation of various contingency plans. The ALCO meets on a quarterly basis and assesses the macro-economic factors and global developments which may have an influence on the business operations of the Company, fund flow status, determination of product pricing for loans and advances, liquidity management and performance of the Company against the budgeted figures.

Following is the present constitution of the ALCO:

Name of the Member	Designation
Priyanka Khanna	Member
Tariq Chinoy	Member
Srinivasan J	Member
Reshma Janwalkar	Member

### e. Information Technology ('IT') Strategy Committee:

Pursuant to Master Direction on Information Technology Framework for the NBFC sector issued by RBI on June 8, 2017, your Company has constituted an IT Strategy committee at the meeting of the Board of Directors held on June 19, 2018. The IT Strategy Committee is responsible for monitoring and implementation of IT security and controls as provided in the above-mentioned RBI framework. The IT Strategy committee of the Company was reconstituted by the Board of Directors of the Company at their meeting held on December 1, 2022. Following is the constitution of the IT Strategy committee:

Name of the Member	Designation
Varun Gopinath	Member
Priyanka Khanna	Member
Purnima Paliwal	Member
Sachin Sawant	Member

After the Financial Year under review, the IT Strategy Committee was reconstituted with the following members:



Name of the Member	Designation	
Priyanka Khanna	Member	-77
Mansi Gandhi	Member	
Sachin Sawant	Member	
Tariq Chinoy	Member	
Rattish Sekhar	Member	

# 19. COMPLIANCE WITH SECRETARIAL STANDARDS ISSUED BY INSTITUTE OF COMPANY SECRETARIES OF INDIA ('ICSI') ON BOARD AND GENERAL MEETINGS:

Your Company has complied with the Secretarial Standards issued by 'The Institute of Company Secretaries of India' on Board Meetings ('SS-1') and General Meetings ('SS-2').

#### 20. COMPANY POLICIES:

### a) Whistle Blower policy / Vigil Mechanism:

Pursuant to the provisions of Section 177 (9) of the Companies Act, 2013 read with Rule 7 of Companies (Meetings of Board and its Powers) Rules, 2014, your Company has in place a Whistle Blower policy which provides for a vigil mechanism that encourages and supports its Directors and employees to report instances of illegal activities, unethical behaviour, actual or suspected, fraud or violation of the Company's Code of Conduct and Code of Business Ethics. It also provides for adequate safeguards against victimization of persons who use this mechanism.

Your Company has constituted a Vigilance and Ethics committee who shall be responsible for receiving protected disclosures from whistle blowers, maintaining records thereof and placing the same before the Audit Committee for its disposal.

The Whistle Blower Policy / Vigil Mechanism is available on your Company's website i.e https://www.xanderfinance.com/.

### b) Nomination and Remuneration policy:

The Board of Directors of your Company have approved a Nomination and Remuneration policy which lays down a framework in relation to remuneration of Directors, Key Managerial Personnel and Senior Management of the Company. The policy also lays down criteria for selection and appointment of Board Members and Key Managerial personnel. In terms of section 178 of the Companies Act, 2013 the Company has constituted a Nomination and Remuneration Committee of the Board of Directors.

The Nomination and Remuneration Committee of the Board of Directors has laid down the performance evaluation and assessment criteria/parameters for the Board (including Board Committees) and individual Directors.



The Nomination and Remuneration policy is available on your Company's website i.e https://www.xanderfinance.com/.

### c) Prevention of Sexual Harassment at workplace policy:

Your Company is committed to create an environment in which all individuals are treated with respect and dignity and promote a gender sensitive safe work environment. As required by the Sexual Harassment of Women at Workplace (Prevention, Prohibition & Redressal) Act, 2013, the Company has formulated a Prevention of Sexual Harassment at workplace policy.

Your Company has constituted an Internal Complaints Committee pursuant to the provisions of Sexual Harassment of Women at Workplace (Prevention, Prohibition & Redressal) Act, 2013. Your Company has appointed Ms. Poornima Hatti as the external person from non-governmental organisation in the Internal Complaints Committee.

During the year under review, no complaints related to sexual harassment had been received by the Internal Complaints Committee.

### d) Risk Management policy:

Your Company has in place a mechanism to identify, assess, monitor and mitigate various risks associated with the business of the Company. Major risks identified by the business and functions, if any, are systematically addressed through mitigating actions on a continuing basis. The Board of Directors of your Company have adopted a Risk Management framework which shall manage, mitigate and attempt to build an estimate of the various components of risk that exist at any point in time.

Your Company has constituted a Risk Management Committee ('RMC') which is responsible for review of risk management practices covering credit risk, operational risk, market risk and integrated risk.

The Risk Management Committee of the Company has not identified any elements of risk which, in their opinion, may threaten the existence of your Company.

### e) Know Your Customer policy and Anti-Money Laundering measures:

Your Company in the ordinary course of business grants loans to various borrowers. The Company is required to abide by the extant regulatory and statutory norms relating to Know Your Customer and Anti-money Laundering measures laid down by RBI.

Your Company has in place a Board approved Know Your Customer policy and Anti-Money Laundering measures that enables the Company to know and understand its customers and their respective financial dealings better which in turn will help to manage its risks prudently.



### f) Fair Practice Code:

Your Company has in place a Fair Practice Code, which includes guidelines on the terms and conditions relating to receipt of loan applications from the prospective borrowers and processing thereof, sanction, monitoring, recovery of loans and grievance redressal mechanism in case any dispute arises between the Company and its borrowers.

### g) Policy on Related Party Transaction:

Your Company adopted a Policy on Related Party Transaction which defines materiality of related party transactions and manner of dealing with related party transactions and ensure proper approval and reporting of related party transactions between the Company and its related parties. During the year under review, your Company had entered into related party transactions on arms-length basis and under ordinary course of business.

### 21. CORPORATE SOCIAL RESPONSIBILITY ('CSR'):

Your Company has in place a Corporate Social Responsibility ('CSR') policy, as per the provisions of the Companies Act, 2013 and Companies (Corporate Social Responsibility Policy) Rules, 2014, as amended, which, inter-alia, lays down the guidelines and mechanism for undertaking socially useful projects for welfare and sustainable development of the community at large.

As per the provisions of Section 135 of the Companies Act, 2013, your Company has constituted a Corporate Social Responsibility Committee. The Corporate Social Responsibility Committee assists the Board in fulfilling its duty towards the community and society at large by identifying the activities and programmes that can be undertaken by the Company, in terms of the CSR policy of the Company.

During the year under review, your Company has contributed ₹ 0.64 crores towards CSR activities as stipulated under Schedule VII of the Companies Act, 2013. The details about the CSR activities/initiatives taken by the Company during the financial year 2022-23 have been appended as 'Annexure V' to this Report.

### 22. RELATED PARTY TRANSACTIONS:

During the year under review, your Company entered into related party transactions in the ordinary course of business and at arm's length basis that were duly approved by the Audit committee and the Board. These transactions are not covered within the purview of Section 188(1) of the Companies Act, 2013 and further, the Company had no material contracts or arrangement or transactions at arm's length basis during the period under review. Therefore, the requirement of disclosure of related party transactions in terms of Section 134(3)(h) of the Companies Act, 2013 in Form AOC – 2 is not applicable to the Company.



All Related Party Transactions as required under Indian Accounting Standards ('Ind AS-24') are reported in notes to financial statements.

### 23. AUDITORS:

In terms of Section 139, 141 and other applicable provisions of the Companies Act, 2013, M/s. Ravi Rajan & Co. LLP, Chartered Accountants (FRN No. 009073N/N500320) were appointed as Statutory Auditors of the Company to hold office from the conclusion of the ensuing 26<sup>th</sup> Annual General Meeting until the conclusion of the 28<sup>th</sup> Annual General Meeting to be held for the financial year 2023-24.

M/s. Ravi Rajan & Co. LLP, Chartered Accountants, (FRN: 009073N/N500320) have confirmed their eligibility to the effect that their appointment, if made, would be within the prescribed limits under the Companies Act, 2013 and that they are not disqualified to be appointed and have expressed their willingness to act as Statutory Auditors of the Company. The Company has also received a certificate from them under Section 139(2) of the Companies Act, 2013.

### 24. COMMENTS ON THE QUALIFICATION, RESERVATION OR ADVERSE REMARK OR DISCLAIMER MADE BY THE AUDITORS:

Your Directors state that there are no adverse qualifications, reservations or adverse remarks or disclaimer made by the Statutory Auditors on the financial statements for financial year 2022-23. During the year under review, the Statutory Auditors have not reported any incident of fraud to the Board.

### 25. INTERNAL AUDITORS AND THEIR REPORT:

In terms of Section 138 of the Companies Act, 2013 and other applicable laws, M/s. Aneja Associates, Chartered Accountants were reappointed as Internal Auditors of the Company for the financial Year 2022 -23.

### 26. SECRETARIAL AUDITORS AND THEIR REPORT:

In terms of Section 204 of the Companies Act, 2013 and the Companies (Appointment and Remuneration of Managerial Personnel) Rules, 2014, the Company has appointed M/s. RJSY & Associates, Company Secretaries, to undertake the Secretarial Audit of the Company for the financial year ended March 31, 2023. The Report of the Secretarial Auditors in prescribed Form MR-3 is given at 'Annexure VI' to this Director's report.

### 27. MAINTENANCE OF COST RECORDS:

The Company is not required to maintain cost records under sub-section (1) of section 148 of the Companies Act, 2013.



### 28. CONSERVATION OF ENERGY, TECHNOLOGY ABSORPTION AND FOREIGN EXCHANGE EARNINGS AND OUTGO:

The information under Section 134 (3) (m) of the Companies Act, 2013 read with Rule 8 (3) of the Companies (Accounts) Rules, 2014 for the year ended March 31, 2023 is as mentioned below:

### A. Conservation of Energy:

The Company is not a manufacturing Company; however, energy conservation continues to receive priority attention at all levels. All efforts are made to conserve and optimise energy.

### B. Technology Absorption:

In its endeavour to deliver the best to its clients, your Company is constantly active in harnessing and tapping the latest and best technology in the industry. Since the Company is not involved in the manufacturing of any product, the benefits derived are not quantifiable. Also, no technology has been developed and/or imported by way of foreign collaboration nor has the company incurred any expense on Research and Development.

### C. Foreign Exchange Earnings and outgo:

During the year under review, your Company did not have any foreign exchange earnings (Previous year: Nil) and incurred foreign currency expenditure of ₹ 0.17crore (Previous year: ₹0.04 crore).

### 29. SIGNIFICANT AND MATERIAL ORDERS PASSED BY THE REGULATORS:

No orders have been passed against your Company by any regulator(s) or courts or tribunals which would impact the going concern status and / or the future operations of your Company.

## 30. MATERIAL CHANGES AND COMMITMENTS, IF ANY, AFFECTING THE FINANCIAL POSITION OF THE COMPANY:

No material changes and commitments have occurred after the close of the year till the date of this Report, which affect the financial position of the Company.

### 31. DIRECTORS' RESPONSIBILITY STATEMENT:

As per Section 134 of the Companies Act, 2013 the Directors confirm:

- that in the preparation of the annual accounts, the applicable accounting standards have been followed along with proper explanation relating to material departures.
- ii. that the directors have selected such accounting policies and applied them consistently and made judgements and estimates that are reasonable and prudent so as to give a true and fair view of



the state of affairs of the Company at the end of the financial year and of the profit of the Company for that period.

- iii. that the directors have taken proper and sufficient care for the maintenance of adequate accounting records in accordance with the provisions of this Act for safeguarding the assets of the Company and for preventing and detecting fraud and other irregularities.
- iv. that the directors have prepared the annual accounts on a going concern basis.
- v. the directors, had laid down internal financial controls to be followed by the Company and that such internal financial controls are adequate and were operating effectively.
- vi. that the directors had devised proper systems to ensure compliance with the provisions of all applicable laws and that such systems were adequate and operating effectively.

# 32. INTERNAL CONTROL / INTERNAL FINANCIAL CONTROL SYSTEMS AND THEIR ADEQUACY:

To the best of our knowledge and belief and according to the information and explanations obtained by us, and relying on the Reports of Internal Auditors and Statutory Auditors of the Company for the financial year 2022-23, your Directors are of the view that the internal financial controls with reference to the Financial Statements of the Company were adequate and operating efficiently and further confirm that:

- the Company has comprehensive internal control systems that are commensurate with the size and nature of its business;
- the Company has laid down standards, processes and structures which enable implementation of internal financial controls across the organisation and ensure that the same are adequate and operating effectively;
- the systems are designed in a manner to provide reasonable assurance about the integrity and reliability of the financial statements;
- iv. the Company adopts prudent lending policies and exercises due diligence to safeguard its loan asset portfolio; and
- v. the loan approval process involves origination and sourcing of business, credit appraisal and credit approval in accordance with approved Policy.



33. DETAILS OF APPLICATION MADE OR ANY PROCEEDING PENDING UNDER THE INSOLVENCY AND BANKRUPTCY CODE, 2016 (31 OF 2016) DURING THE YEAR ALONGWITH THEIR STATUS AS AT THE END OF THE FINANCIAL YEAR:

No applications are made by the Company under the Insolvency and Bankruptcy Code, 2016 (31 of 2016) during the year and no proceedings for the same are pending against the Company.

34. DETAILS OF DIFFERENCE BETWEEN AMOUNT OF THE VALUATION DONE AT THE TIME OF ONE TIME SETTLEMENT AND THE VALUATION DONE WHILE TAKING LOAN FROM THE BANKS OR FINANCIAL INSTITUTIONS ALONG WITH THE REASONS THEREOF:

Not applicable. The Company has not made any one-time settlement amount to Banks and Financial Institutions.

### 35. ANNUAL RETURN:

Pursuant to Section 92(3) read with Section 134(3)(a) of the Companies Act, the Annual Return as on March 31, 2023 is available on the website of the Company at https://www.xanderfinance.com/.

### 36. ACKNOWLEDGEMENTS:

Your Directors take this opportunity to express their appreciation to all stakeholders of the Company including the Reserve Bank of India, the Ministry of Corporate Affairs, the Securities and Exchange Board of India and other Regulatory Authorities, Credit rating agencies, Security and Debenture Trustees, Members, Customers and Employees of the Company for their continued support and trust.

The Directors are grateful for the support extended by them and look forward to receiving their continued support and encouragement. The Directors also wish to thank the bankers and other financial institutions of the Company for their continued support.

On behalf of the Board of Directors For Xander Finance Private Limited

Director

DIN: 03341036

Tariq Chinoy Director

DIN: 08830666

Date: 03 10 2023

Date: 03 10 2023



### ANNEXURE I TO DIRECTORS' REPORT

#### FORM AOC-1

(Pursuant to first proviso to sub-section (3) of section 129 read with rule 5 of Companies (Accounts) Rules, 2014)

### Statement containing salient features of the financial statement of subsidiaries/associate companies/joint ventures

### Part "A": Subsidiaries

(Information in respect of each subsidiary to be presented with amounts in ₹)

Sl. No.	Particulars	Details
1.	Name of the subsidiary	Balestier Ventures Private Limited
2.	Reporting period for the subsidiary concerned, if different from the holding company's reporting period	Same reporting period ending as at March 31, 2023
3.	Reporting currency and Exchange rate as on the last date of the relevant Financial year in the case of foreign subsidiaries	Not applicable
4.	Share capital (authorised and paid up)	₹ 12,00,00,000/-
5.	Reserves & surplus	₹ 25,15,468/-
6.	Total assets	₹ 12,33,87,679/-
7.	Total Liabilities	₹ 12,33,87,679/-
8.	Investments	Nil
9.	Turnover	Nil
10.	Profit before taxation	₹ 33,39,126/-
11.	Provision for taxation	₹ 9,92,315/-
12.	Profit after taxation	₹ 23,46,811/-
13.	Proposed Dividend	Nil
14.	% of shareholding	100%

### Notes:

Names of subsidiaries which are yet to commence operations - Balestier Ventures Private Limited 1.

2. Names of subsidiaries which have been liquidated or sold during the year- Nil

On behalf of the Board of Directors

For Xander Finance Private Limited

Rajesh Jogi Director

**Tariq Chinoy** 

Director

DIN: 03341036

DIN: 08830666

Date: 03 10 2023

Place: Mumbai



### ANNEXURE II TO DIRECTORS' REPORT MANAGEMENT DISCUSSION AND ANALYSIS

#### INDIAN ECONOMY

The year commenced with a positive impact, after wreaking havoc for almost 2 years, the impact of the covid-19 pandemic on lives and livelihoods started receding. This was aided by a mass Immunisation Programme and the advent of a less virulent variant omicron. However, the flip side was the impact of the inflationary trends, supply chain disruptions emanating from China and the start of the Russia-Ukraine conflict impacting commodity prices.

In FY2023, Indian Economy faced multiple challenges. The Country's retail inflation indicator, consumer price inflation (CPI) inched above the RBI's tolerance range in January 2022. The RBI raised the monetary policy rates and reduced excess systematic liquidity. Major areas of concern for the economy were elevated commodity prices leading to a depreciation of the Indian rupee, higher rate inflation leading to the RBI raising interest rates and rationalising systematic liquidity and a rising current account deficit.

However, despite these challenging situations, India emerged as the fastest growing major economy in the World. The second advance estimate of national income released by the Central Statistics office (CSO) on February 28, 2023 expects real GDP growth in FY2023 to be 7.0%.

The Government of India announced a growth oriented and expansionary Budget for the FY 2024. It has tried to strike a balance between fiscal consolidation and growth by continuing its focus on capital expenditure and creating fiscal space for that by curtailing revenue expenditure. It has set a target of reducing the central government's fiscal deficit to 5.9% of the GDP in FY2024 from 6.4% in FY2023, while using the infrastructure capex tool to support the economy. The Government has budgeted for Rs. 10 trillion towards capital expenditure for FY2024, an increase of 33% year-on-year.

The Calendar Year 2023 began on a promising note with improved supply conditions, resilient economic activity, and some degree of stability in financial markets. In just a few weeks of March 2023 the sentiment changed as fresh headwinds emerged from the banking sector turmoil in some advanced economies. Bank failures in the USA and Switzerland with their contagion risks came to the forefront. However, the banking and non-banking financial services sector in India remained healthy and evolved in an orderly manner. The general expectation is that India's GDP for FY2024 would record a growth in excess of 6%.



### INDUSTRY OVERVIEW

### Non-Banking Finance ('NBFC') sector

Non-Banking Financial Companies ("NBFC") a key pillar of the Indian financial ecosystem, along with public sector banks, private banks and financial institutions – forms one of the four broad constituents of the credit ecosystem of the Indian financial sector. They serve as an alternative channel of credit flow to the commercial sector, cater to diverse financial needs of millions of small firms as well as individuals. NBFCs have a competitive edge in their superior understanding of regional dynamics, well-developed collection systems and personalised services in the drive to expand financial inclusion in India. Lower transaction costs, quick decision making, customer orientation and prompt provision of services have typically differentiated NBFCs from banks. The reach and last mile advantages of NBFCs have empowered them with agility, innovation and a cutting edge in providing formal financial services to underbanked and unserved sections of the society.

During the FY 2022-23, Reserve Bank of India ("RBI") continued its efforts to develop and deepen various segments of the financial markets by strengthening the regulatory framework and improving the NBFC infrastructure. In the recent years as impact of second covid-19 wave waned and the third wave turned out to be short-lived, the NBFC sector regained momentum, cushioned by proactive policy measures announced by the RBI and the Government. Important regulatory measures governing NBFCs issued by RBI are highlighted below:

### · Guidelines for transfer of loan exposures

A robust secondary market in loans can be an important mechanism for management of credit exposures by lending institutions. It also creates additional avenues for raising liquidity. The Master Directions on Transfer of Loan Exposures issued on September 24, 2021 lay down the comprehensive regulatory framework for transfer of loan exposures by banks, NBFCs and AIFIs. In particular, an enabling framework has been put in place for transfer of stressed loan exposures to a wider set of market participants, subject to specified conditions.

### Scale Based Regulation: A revised regulatory framework for NBFCs

RBI issued Scale Based Regulation (SBR) covering capital requirements, governance standards, prudential regulation, etc., for NBFCs. SBR guidelines shall be effective from October 1, 2022, except for the instructions relating to ceiling on IPO funding which was made effective from April 1, 2022.



In continuation to the aforesaid SBR, RBI has in the month of April, 2022 issued detailed guidelines on the following:-

- i) Compliance Function and Role of Chief Compliance Officer (CCO) NBFCs;
- ii) Loans and Advances Regulatory Restrictions by NBFCs basis their categorization as per SBR;
- iii) Disclosure in financial statements;
- iv) Capital requirements for NBFCs Upper Layer.

### Appointment of Internal Ombudsman

In order to ensure consumer protection and provide grievance redress mechanism to customers, RBI mandated that deposit-taking NBFCs having 10 or more branches and Non-Deposit taking NBFCs (NBFCsND) with asset size of Rs.5,000 crore and above and having public customer interface would require to appoint Internal Ombudsman (IO). The circular issued by RBI in this regard prescribes the detail guidelines on qualification, tenure, roles and responsibilities of IO.

### Legal Entity Identifier (LEI) for borrowers of NBFCs

RBI mandated that non-individual borrowers enjoying aggregate exposure of Rs. 5 Crore and above from banks and financial institutions (FIs) including NBFCs shall be required to obtain LEI codes as per the timeline given in the said circular. Borrowers who fail to obtain LEI codes from an authorized Local Operating Unit (LOU) shall not be sanctioned any new exposure nor shall they be granted renewal/enhancement of any existing exposure.

Further, apart from the above, Securities and Exchange Board of India ("SEBI") on September 7, 2021, SEBI (Listing Obligations and Disclosure Requirements) Regulations, 2015, were amended by introducing the concept of "High Value Debt Listed Entities" to mean a listed entity that has an outstanding listed Non-Convertible Debt Securities ("NCDs") of Rs. 500 Crore and above as on March 31, 2021. Basis the said threshold, the Company qualified to be a High Value Debt Listed Entity, pursuant to which certain regulations that were applicable only to equity listed entities are now made applicable to it on a 'comply or explain' basis till March 31, 2023. Accordingly, the Company has endeavoured to comply with the said Regulations to an extent.

### **COMPANY INFORMATION**

Established in 2010 by The Xander Group under license from the Reserve Bank of India (RBI), Xander Finance (XFPL) is a systemically important Non-Banking Financial Company in India. Innovative in approach and nimble in execution, XFPL is an industry leader in providing end to end credit solutions including advisory services, deal structuring, financing, and workouts to investors, developers, asset owners, private equity owners and large corporations across a range of industries including real estate, logistics, education, infrastructure, retail & entertainment. XFPL is headquartered in Mumbai with offices in Gurgaon, Bengaluru and Chennai.

Proprietary origination, innovative structuring and adopting a solution-based approach with active monitoring, XFPL is led by real estate, finance and legal professionals with substantial



experience, and is engaged in providing a range of credit solutions to companies in situations constrained for conventional funding. The Company has aligned its product offering to be situational - funding acquisitions and growth, providing capital to exit private debt and consolidate promoter holding, and growth capital to credible business groups as needed, to accelerate growth trajectories.

XFPL is focused on deals with first and exclusive charge on the underlying, ensuring a tight security structure including personal and corporate guarantees, control on project cashflows through escrow, first mortgage on land/ asset, hypothecation of receivables, majority share pledge, etc.

### Range of products include:

- Acquisition Finance
- Promoter Loan & Growth Capital
- · Construction Finance
- · Working Capital Loans
- · Loans for Capital Expenditure
- Inventory Funding
- Refinance Transactions
- · Loan against Property (Collateral backed)
- Exit of Private Equity Investors
- Corporate Advisory
- · Special Situations Management
- Debt syndication

### **BUSINESS OUTLOOK**

During the Financial Year 2022-23; your Company intends to enhance its business performance through the following initiatives:

### a) Increased focus on monitoring of restructured loan portfolio of the Company:

In line with the regulatory framework announced by RBI for relief from COVID-19 pandemic, your Company has invoked the resolution framework and has approved restructured of loan accounts of eligible borrowers. Your Company shall constantly monitor and assess the business and financial position of its customers / borrowers and shall take all necessary measures for collections from its customers / borrowers or monetise the loan account.



## b) Focus on monetizing and then gradually increasing the Asset Under Management ('AUM') of the Company:

The AUM as it stands today is a result of a calibrated, account-wise strategy adopted by the Company over the period to achieve the agreed objective and has thus resulted in large realizations, utilized to pay down borrowings. It is anticipated that the Company shall continue to execute this strategy. The Company intends to gradually start increasing its AUM with fresh disbursals targeting deals with solid security structures and opportunities in debt-syndication, advisory and asset management.

### c) Continue to focus on asset liability management:

Your Company follows prudent practices of asset liability management ('ALM'). The Company has repaid all the borrowings during the year and does not have any outstanding debt. Your Company has a well-matched ALM profile and has never borrowed any short-term funds for deploying into long term assets. Your Company shall continue to maintain its prudent ALM profile.

### d) To achieve better return on equity:

Your Company shall take measures to reduce unessential operating expenses which in turn shall help the Company to control its overall costs. Your Company shall endeavour to increase its profits by generating revenue by undertaking advisory services, deal structuring including syndication, financing etc.

### Risk Management

The Company has a sound credit appraisal system in place and is positioned as one of the most conservative lenders in the Indian market in its target segment. In addition to internal credit assessment, reputed professional agencies are appointed to conduct a thorough due diligence to understand and mitigate the risks before making any credit decision.

The Company adopts prudent risk management policies like Know Your Customer (KYC), Anti-Money Laundering Policy, Credit Policy, Risk Management Policy, Interest Rate Policy and Fair Practice Code and has multiple committees in place such as Risk Management Committee, Credit Committee, ALCO and Audit Committee to ensure consistent risk mitigation and value creation.

The Company has a separate asset management team in place that independently monitors all the assets on a continuous basis. This team communicates regularly with the management of the



borrowers and the Company's credit team to ensure that any deviations from the contractual terms are highlighted well in advance.

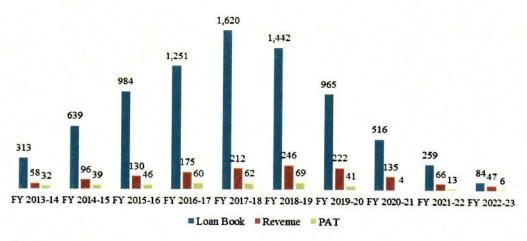
### **Internal Control Systems:**

The Company maintains a system of internal controls designed to provide a high degree of assurance regarding the effectiveness and efficiency of operations, the adequacy of safeguards of its assets, reliability of financial controls and compliance with applicable laws and regulations. The Company ensures adherence with all internal control policies and procedures as well as compliance with all regulatory guidelines. All the internal and regulatory compliance as well as significant audit observations of the Internal Auditors are reviewed and discussed by the Audit Committee.

### Discussion of financial performance

Following chart summarizes the operating history of the Company:

### Loan Book, Revenue and PAT



Notes: Figures in INR crores

### Financial performance during FY 2022-23

Due to prepayments from some of the existing borrowers, the Company's loan portfolio reduced from ₹258.68 crores to ₹83.76 crores as compared to previous financial year. The real estate loan book stood at ₹79.27 crores and the corporate lending book stood at ₹4.49 crores.



Your Company has continued to maintain its prudent practices towards real estate and corporate lending. It has adopted stringent asset recovery measures. The gross NPA was 41.85% and net NPA was 35.68% as on March 31, 2023. The gross NPA was 6.71% and net NPA was 6.06% as on March 31, 2023.

The revenue of your Company decreased from ₹65.99 crores in FY 2021-22 to ₹47.13 crores in FY 2022-23, a decline of 28.57% over the previous financial year. The Net Profit after Tax has decreased from ₹13.36 crores to ₹5.53 crores.

The borrowings of the Company stood NIL as on March 31, 2023, with entire debt being repaid during the year.

Particulars (₹ in crores)	FY 2022-23	FY 2021-22
Total Revenue	47.13	65.99
Profit after tax	5.53	13.36
Loan Portfolio	83.76	258.68
Borrowings	Nil	130.310
Net Worth	396.05	433.31
Capital Risk Adequacy Ratio	147.54%	85.67%
Debt Equity Ratio	Nil	0.3x
Gross NPA/Total advances	41.85%	6.71%
Net NPA/Total advances	35.68%	6.06%
NIM	8.9%	5.0%
ROA	1.1%	1.8%
ROE	1.3%	2.7%

Figures for the previous year have been regrouped, rearranged or reclassified, where necessary to confirm to the current year's classification.

### **Human Resource Management**

The Company believes that its human resources have the capability and expertise to meet challenging needs of the marketplace. The Company continues to undertake several initiatives in this financial year which include enhancement of staff benefits through comprehensive health care and life cover programmes across all levels.

The Company's pay-for-performance philosophy promotes a strong culture of performance. The Company is responsible for monitoring and implementation of ethical practices and policies at workplace. The Company has put in place policies that are designed to ensure a healthy and safe workplace, free from discrimination where employees can raise complaints without fear. It does



not discriminate on grounds of age, gender, colour, ethnicity, language, sexual orientation, caste, economic or social status or special ability. As on March 31, 2023, the Company had 14 employees on its rolls.

On behalf of the Board of Directors For Xander Finance Private Limited

Rajesh Jogi

Tariq Chinoy

Director

Director

DIN: 03341036

DIN: 08830666

Date: 03 10 2023

DII (, 00050000

Place: Mumbai



### ANNEXURE III TO DIRECTORS' REPORT

Disclosure under the Xander Finance Employee Incentive Scheme 2016 (the 'Scheme') pursuant to the provisions of Rule 12(9) of the Companies (Share Capital and Debentures) Rules, 2014 for the financial year ended on March 31, 2023:

Particulars	Disclosure as per the Xander Finance Employee Incentive Scheme 2016 (the 'Scheme')
Total number of options in force as on April 1, 2022	2,19,787
Number of options granted during financial year 2022-23	Nil
Number of options vested during financial year 2022-23	Nil
Number of options exercised during financial year 2022-23	Nil
Total number of shares arising as a result of exercise of options during financial year 2022-23 (refer note below)	Nil
Number of options lapsed / cancelled during financial year 2022-23	4,731
Exercise Price	Nil
Variation of terms of options	Nil
Money realised by the exercise of options during financial year 2022-23	Nil
Total number of options in force as on March 31, 2023	2,15,056

Note: Total number of shares arising as a result of exercise of options is nil since the above options were settled by way of cash payout as per the Scheme.

Details of options granted to Key Managerial Personnel ("KMP") under the Xander Finance Employee Incentive Scheme 2016 during financial year 2022-23:

No Options were granted during the financial year 2022-23.

Details of employees who received a grant of options in any one year of options amounting to five per cent or more of options granted during that year:

No Options were granted during the financial year 2022-23.



Identified employees who were granted options during any one year equal to or exceeding one percent of the issued capital (excluding outstanding warrants and conversions) of the Company at the time of grant:

No Options were granted during the financial year 2022-23.

On behalf of the Board of Directors For Xander Finance Private Limited

Director DIN: 03341036 **Tariq Chinoy** 

Director

DIN: 08830666

Date: 03/10/2023

Place: Mumbai



### ANNEXURE IV TO DIRECTORS REPORT

### DETAILS OF BOARD & COMMITTEE MEETINGS HELD DURING THE FIANNCIAL YEAR 2022-23

### 1. Board Meetings:

The Board met 6 (six) times during the year under review on the following dates:

First Quarter (April to June)	Second Quarter (July to Sept)	Third Quarter (Oct to Dec)	Fourth Quarter (Jan to March)	Total Board Meetings
27.05.2022	01.07.2022 06.09.2022 01.12.2022	01.12.2022	31.03.2023	6 (Six)

### 2. Committee Meetings:

### A. Audit Committee-

First Quarter (April to June)	Second Quarter	Third Quarter	Fourth Quarter	Total
	(July to Sept)	(Oct to Dec)	(Jan to March)	Meetings
27.05.2022	29.07.2022	22.12.2022	31.03.2023	4 (Four)

### B. Nomination and Remuneration Committee-

First Quarter (April to June)	Second Quarter	Third Quarter	Fourth Quarter	Total
	(July to Sept)	(Oct to Dec)	(Jan to March)	Meetings
16.05.2022 27.05.2022	06.09.2022	01.12.2022		4 (Four)

### C. Corporate Social Responsibility Committee-

First Quarter (April to June)	Second Quarter	Third Quarter	Fourth Quarter	Total
	(July to Sept)	(Oct to Dec)	(Jan to March)	Meetings
	206.09.2022	-	-	1 (One)

On behalf of the Board of Directors For Xander Finance Private Limited

Rajesh Jogi

Tariq Chinoy

Director

Director

DIN: 03341036

DIN: 08830666

Date: 03 10 2023

Place: Mumbai



## ANNEXURE V TO DIRECTORS' REPORT Report on Corporate Social Responsibility ('CSR')

### 1. A Brief outline on CSR Policy of the Company.

In terms of Section 135 of the Companies Act, 2013 read with the Companies (Corporate Social Responsibility Policy) Rules, 2014, the Company has adopted a CSR policy which helps the Company to achieves its business goals and objectives with a due consideration to community's economic, environmental and social aspirations through its services, conduct and initiatives, so as to promote sustained growth for the society and community.

The CSR policy inter-alia includes the following:

- CSR Committee and its composition;
- Areas / Categories of CSR projects or programs which the Company can undertake (within the purview of Schedule VII of the Companies Act, 2013);
- Annual allocation of CSR activities;
- Implementation process;
- · Role and Responsibility of the Board and CSR Committee;
- · Monitoring and Reporting framework

### 2. The Composition of the CSR Committee:

The Company has constituted a Corporate Social Responsibility Committee. In terms of Section 135 of the Companies Act, 2013, the Corporate Social Responsibility Committee of the Company constitutes of the following Member as on March 31, 2023:

- · Mr. Rajesh Jogi
- · Mr. Tariq Chinoy
- · Mr. Varun Gopinath

After the Financial Year under review, the Corporate Social Responsibility Committee of the Company consisted of the following Members:

- Mr. Rohan Sikri
- · Mr. Tariq Chinoy
- Mr. Rajesh Jogi

Sl. No.	Name of Director	Designation / Nature of Directorship	Number of meetings of CSR Committee held during the year	Number of meetings of CSR Committee attended during the year		
1.	Mr. Rajesh Jogi	Nominee Director	1	1		
2.	Mr. Tariq Chinoy	Nominee Director	1	1		
3.	Mr. Varun Gopinath	Director	1	1		



3. Web-link where Composition of CSR committee, CSR Policy and CSR projects approved by the board are disclosed on the website of the Company:

The composition of CSR committee, CSR Policy and CSR projects approved by the Board are disclosed on the Company's website i.e. https://www.xanderfinance.com/.

4. Details of Impact assessment of CSR projects carried out in pursuance of sub-rule (3) of rule 8 of the Companies (Corporate Social responsibility Policy) Rules, 2014, if applicable (attach the report):

Not Applicable

 Details of the amount available for set off in pursuance of sub-rule (3) of rule 7 of the Companies (Corporate Social responsibility Policy) Rules, 2014 and amount required for set off for the financial year, if any: Not Applicable

SI. No.	Financial Year	Amount available for set-off from preceding financial years (in Rs)	Amount required to be setoff for the financial year, if any (in Rs)
1.	-	-	_
2.	_		
3.			
	Total	-	

- 6. Average net profit of the company as per section 135(5): Rs. 32,18,26,554/-
- 7. (a) Two percent of average net profit of the company as per section 135(5): Rs. 64,36,531/-
  - (b) Surplus arising out of the CSR projects or programmes or activities of the previous financial years: Nil
  - (c) Amount required to be set off for the financial year, if any: Nil
  - (d) Total CSR obligation for the financial year (7a+7b-7c): Rs. 64,36,531/-
- 8. (a) CSR amount spent or unspent for the financial year:

Total Amount	Amo	ount Unspent (in Rs.)
Spent for the Financial Year.	Total Amount transferred to Unspent CSR Account as per section 135(6)	Amount transferred to any fund specified under Schedule VII as per second proviso to section 135(5)



(in Rs.)					
	Amount	Date of transfer	Name of the Fund	Amount	Date of transfer
64,36,531	-	-			1-

### (b) Details of CSR amount spent against ongoing projects for the financial year:

(1)	(2)	(3)	(4)		(5)	(6)	(7)	(8)	(9)	(10)		(11)
Sl. No.	Na me of the Proj ect	Item from the list of activi ties in Sche dule VII to the Act	Local area (Yes/ No)	Loc of proj	Dist rict	Proj ect durat ion	Amo unt alloc ated for the proje ct (in Rs.)	Amo unt spent in the curre nt finan cial Year (in Rs.)	Amount transferred to Unspent CSR Account for the project as per Section 135(6) (in Rs.).	Mode of Impleme ntation - Direct (Yes/No)	on	le of lementati -Through lementin
-	-	-	-	-	-	-	-	% <u>-</u>	-	- 1	r <del>e</del> s	

### (c) Details of CSR amount spent against other than ongoing projects for the financial year:

(1)	(2)	(3)	(4) (5) (6)	(5)		5)	(7)	(8)		
Sl. No.	Name of the Project	Item from the list of activitie s	Local area f (Yes/N o)	Location of the project		Amount for the (in Rs.)	spent project	Mod e of Impl eme ntati	Mode of Implementation - Through Implementing Agency	
		in Schedul e VII to the Act		State	Distric t			on - Dire ct (Yes /No)	Nam e	CSR Registratio n Number



1.	Promotion of education	promoti	No	New Delhi	Delhi	Rs.64,36,531	No	Implementing
	The Street of the Association of the Street	ng		Deini				Agency-
	by granting	educatio						International
	scholarships	n						Foundation for
	to students	among	-				1	Research and
		children						Education

- (d) Amount spent in Administrative Overheads: Not Applicable
- (e) Amount spent on Impact Assessment, if applicable: Not Applicable
- (f) Total amount spent for the Financial Year (8b+8c+8d+8e): Rs. 64,36,531/-
- (g) Excess amount for set off, if any: Nil

Sl. No.	Particular	Amount (in Rs.)
(i)	Two percent of average net profit of the company as per section 135(5)	Rs. 64,36,531
(ii)	Total amount spent for the Financial Year	Rs. 64,36,531
(iii)	Excess amount spent for the financial year [(ii)-(i)]	Nil
(iv)	Surplus arising out of the CSR projects or programmes or activities of the previous financial years, if any	Nil
(v)	Amount available for set off in succeeding financial years [(iii)-(iv)]	Nil

# 9.(a) Details of Unspent CSR amount for the preceding three financial years: **NOT APPLICABLE**

Sl.No.	Preceding Financial Year.	Amount transferred to Unspent CSR Account under section 135 (6) (in Rs.)	Amount spent in the reporting Financial	specifi	Amount transferred to any fund specified under Schedule VII as per section 135(6), if any.				
-			Year (in Rs.).	Name of the Fund	Amount (in Rs)	Date of transfer	succeeding financial years. (in Rs.)		
-	-	-	- 15 - 5	-	-	-	- 7		



(b) Details of CSR amount spent in the financial year for ongoing projects of the preceding financial year(s):

(1)	(2)	(3)	(4)	(5)	(6)	(7)	(8)	(9)
Sl.No	Projec t ID.	Name of the Project	Financial Year in which the project was commenced	Project duration	Total amount allocate d for the project (in Rs.).	Amount spent on the project in the reportin g Financia l Year (in Rs).	Cumulative amount spent at the end of reporting Financial Year. (in Rs.)	Status of the project - Complete d /Ongoing
	-	-		-	-	-	-	- 111

- In case of creation or acquisition of capital asset, the details relating to the asset so created or acquired through CSR spent in the financial year (asset-wise details).
  - (a) Date of creation or acquisition of the capital asset(s) Not Applicable
  - (b) Amount of CSR spent for creation or acquisition of capital asset Not Applicable
  - (c) Details of the entity or public authority or beneficiary under whose name such capital asset is registered, their address etc. Not Applicable
  - (d) Details of the capital asset(s) created or acquired (including complete address and location of the capital asset) Not Applicable



#### XANDER FINANCE PRIVATE LIMITED

11. Specify the reason(s), if the company has failed to spend two per cent of the average net profit as per section 135(5) – Not Applicable

On behalf of the Board of Directors For Xander Finance Private Limited

Rajesh Jogi

Director

DIN: 03341036

Tariq Chinoy

Director

DIN: 08830666

Date: 03/10/2023

Place: Mumbai





# Independent Auditor's Report

# To the Members of Xander Finance Private Limited

# Report on the Audit of the Standalone Financial Statements

# Opinion

We have audited the accompanying Standalone Financial Statements of Xander Finance Private Limited, ("the Company"), which comprises the Balance Sheet as at March 31, 2023, the Statement of Profit and Loss, including the Statement of Other Comprehensive Income, the Cash Flow Statement and the Statement of changes in Equity for the year then ended, and notes to the Standalone Financial Statements, including a summary of significant accounting policies and other explanatory information.

In our opinion and to the best of our information and according to the explanations given to us, the aforesaid Standalone Financial Statements give the information required by the Companies Act, 2013 ("the Act") in the manner so required and give a true and fair view in conformity with the accounting principles generally accepted in India, of the state of affairs of the Company as at March 31, 2023, its profit/loss including other comprehensive income, its cash flows and the changes in equity for the year ended on that date.

## Basis for Opinion

We conducted our audit of the Standalone Financial Statements in accordance with the Standards on Auditing (SAs), specified under Section 143(10) of the Act. Our responsibilities under those Standards are further described in the "Auditor's Responsibilities for the Audit of the Standalone Financial Statements" section of our report. We are independent of the Company in accordance with the 'Code of Ethics' issued by the Institute of Chartered Accountants of India together with the ethical requirements that are relevant to our audit of the Standalone Financial Statements under the provisions of the Companies Act and the Rules thereunder, and we have fulfilled our other ethical responsibilities in accordance with these requirements and the Code of Ethics. We believe that the audit evidence we have obtained is sufficient and appropriate to provide a basis for our audit opinion on the Standalone Financial Statements.

# **Key Audit Matters**

Key audit matters are those matters that, in our professional judgment, were of most significance in our audit of the Standalone Financial Statements for the financial year ended March 31, 2023. These matters were addressed in the context of our audit of the Standalone Financial Statements as a whole, and in forming our opinion thereon, and we do not provide a separate opinion on these matters. For each matter below, our description of how our audit addressed the matter is provided in that context.

We have determined the matters described below to be the key audit matters to be communicated in our report.

We have fulfilled the responsibilities described in the "Auditor's responsibilities for the audit of the Standalone Financial Statements" section of our report, including in relation to these matters. Accordingly, our audit included the performance of procedures designed to respond to our assessment

of the risks of material misstatement of the Standalone Financial Statements. The results of our audit procedures, including the procedures performed to address the matters below, provide the basis for our audit opinion on the accompanying Standalone Financial Statements.

S. No.	Key Audit Matters	How the matter was addressed in our audit
	Impairment of Loans and Advances (Expected Credit Loss Allowance)	Our audit procedures included, among others, the following:
	Since the loans and advances form a major portion of the Company's assets, and due to the significance of the judgments used in classifying loans and advances into various stages as stipulated in Indian Accounting Standard (IND AS) 109 and the management estimation of the related impairment provisions, this is considered to be a key audit matter.	i. Evaluated appropriateness of the impairment principles based on the requirements of Ind AS 109 read with RBI Circular DOR (NBFC)CC.PD.No.109/22.10.106/2019-20 on Implementation of Indian Accounting Standards, Expected Credit Loss Policy, our business understanding and industry practice;  ii. Tested the ECL model, including assumptions
	The Expected credit loss ('ECL') approach involves an estimation of probability of loss on the Loans over their life, considering reasonable and supportable information about past events, current conditions and forecasts of future economic conditions which could impact the credit quality of the Company's financial assets.	and underlying computation.  iii. Evaluated the reasonableness of the Management estimates by understanding the process of ECL estimation and tested the controls around data extraction and validation  iv. Tested the rating Model to evaluate the correctness of rating assigned
1	The recognition and measurement of impairment of loans and advances involve significant management judgement in respect of the following matters:	v. Tested the criteria for staging of loans based on their past-due status to check compliance with requirement of Ind AS 109
	a. Defining the thresholds for significant increase in credit risk and for 'default' definition i.e. the number of days-past-due (DPD) post which a particular loan account will be considered either to have a significant increase in its credit risk or having defaulted.	vi. Tested a sample of performing (stage 1) loans to assess whether any loss indicators were present requiring them to be classified under stage 2 or 3 and vice versa. viii. Tested on a sample basis, the Exposure at Default used in the ECL calculation.
	b. Where relevant, segregating the loan portfolio under homogenous pools whereby the loans grouped in a particular category can be expected to demonstrate similar credit characteristics such that their probability of default can be determined on a collective basis.	
	e. Consideration of probability of default / Loss given default based on Rating Model Management exercises	
	d. Management overlay for macroeconomic factors and estimation of their impact on the credit quality.	



	<ul> <li>e. Consideration of forward looking macro- economic factors.</li> </ul>	
2	Fair valuation of Security Receipts  Investment in Security Receipts of ARCs represent significant amount in terms of size of the Balance Sheet.  Security Receipts are classified at "Fair Value Through Profit & Loss" (FVTPL) by the Company as the contractual cash flows of the Security Receipts do not represent for Solely for Principal and Interest (SPPI) on amount outstanding under the basic lending arrangement.	Our audit procedures included, among others, the following:  i. Evaluated appropriateness of the Fair Value of Security Receipts based on the valuation principles as laid in Master Direction Reserve Bank of India (Transfer of Loan Exposures) Directions, 2021,  ii. Read the RBI Circular DOR (NBFC)CC.PD.No.109/22.10.106/2019-20 on Implementation of Indian Accounting Standards, Expected Credit Loss Policy, our business understanding and industry practice to evaluate the correctness of the ECL adopted by the Company.

We have determined that there are no other key audit matters to communicate in our report.

# Information Other than the Standalone Financial Statements and Auditor's Report thereon

The Company's Board of Directors is responsible for the Other Information. The Other Information comprises the information included in the Directors' Report, but does not include the Standalone Financial Statements and our auditor's report thereon.

Our opinion on the Standalone Financial Statements does not cover the Other Information and we do not express any form of assurance conclusion thereon.

In connection with our audit of the Standalone Financial Statements, our responsibility is to read the Other Information and, in doing so, consider whether such Other Information is materially inconsistent with the Standalone Financial Statements or our knowledge obtained in the audit or otherwise appears to be materially misstated. If, based on the work we have performed, we conclude that there is any material misstatement in this Other Information, we are required to report that fact. We have not come across any such findings and hence there is nothing to report in this regard.

# Responsibility of Management and those Charge with Governance for the Standalone Financial Statements

The Company's Board of Directors is responsible for the matters stated in section 134(5) of the Companies Act, 2013 ("the Act") with respect to the preparation of these Standalone Financial Statements that give a true and fair view of the financial position, financial performance including Other Comprehensive Income, cash flows and changes in equity of the Company in accordance with the accounting principles generally accepted in India, including the Indian Accounting Standards (Ind AS) specified under section 133 of the Act read with the companies (Indian Accounting Standards) Rules, 2015, as amended. This responsibility also includes maintenance of adequate accounting records in accordance with the provisions of the Act for safeguarding of the assets of the Company

and for preventing and detecting frauds and other irregularities; selection and application of appropriate accounting policies; making judgments and estimates that are reasonable and prudent; and the design, implementation and maintenance of adequate internal financial controls, that were operating effectively for ensuring the accuracy and completeness of the accounting records, relevant to the preparation and presentation of the Standalone Ind AS Financial Statement that give a true and fair view and are free from material misstatement, whether due to fraud or error.

In preparing the Standalone Financial Statements, management is responsible for assessing the Company's ability to continue as a going concern, disclosing, as applicable, matters related to going concern and using the going concern basis of accounting unless management either intends to liquidate the Company or to cease operations, or has no realistic alternative but to do so.

The Board of Directors are also responsible for overseeing the Company's financial reporting process.

# Auditor's Responsibilities for the Audit of the Standalone Financial Statements

Our objectives are to obtain reasonable assurance about whether the Standalone Financial Statements as a whole are free from material misstatement, whether due to fraud or error, and to issue an auditor's report that includes our opinion. Reasonable assurance is a high level of assurance, but is not a guarantee that an audit conducted in accordance with SAs will always detect a material misstatement when it exists. Misstatements can arise from fraud or error and are considered material if, individually or in the aggregate, they could reasonably be expected to influence the economic decisions of users taken on the basis of these Standalone Financial Statements.

As part of an audit in accordance with SAs, we exercise professional judgment and maintain professional skepticism throughout the audit. We also:

- a. Identify and assess the risk of material misstatement of the Standalone Financial Statements, whether due to fraud or error, design and perform audit procedures responsive to those risk, and obtain audit evidence that is sufficient and appropriate to provide a basis for our opinion. The risk of not detecting a material misstatement resulting from fraud is higher than for one resulting from error, as fraud may involve collusion forgery, intentional omissions, misrepresentations, or the override of internal control.
- b. Obtain an understanding of internal control relevant to the audit in order to design audit procedures that are appropriate in the circumstances. Under section 143(3)(i) of the Companies Act, 2013, we are also responsible for expressing our opinion on whether the Company has adequate internal financial control system in place and the operating effectiveness of such controls.
- e. Evaluate the appropriateness of accounting policies used and the reasonableness of accounting estimates and related disclosures made by management.
- d. Conclude on the appropriateness of management's use of the going concern basis of accounting and, based on the audit evidence obtained, whether a material uncertainty exists related to events or conditions that may cast significant doubt on the Company's ability to continue as a going concern. If we conclude that a material uncertainty exists, we are required to draw attention in our auditor's report to the related disclosures in the Standalone Financial Statements or, if such disclosures are inadequate, to modify our opinion. Our conclusions are based on the audit evidence obtained up to the date of our auditor's report.

- However, future events or conditions may cause the Company to cease to continue as a going concern.
- e. Evaluate the overall presentation, structure and content of the Standalone Financial Statements, including the disclosures, and whether the Standalone Financial Statements represent the underlying transactions and events in a manner that achieves fair presentation.

We communicate with those charged with governance regarding, among other matters, the planned scope and timing of the audit and significant audit findings, including any significant deficiencies in internal control that we identify during our audit.

We also provide those charged with governance with a statement that we have complied with relevant ethical requirements regarding independence, and to communicate with them all relationships and other matters that may reasonably be thought to bear on our independence, and where applicable, related safeguards.

From the matters communicated with those charged with governance, we determine those matters that were of most significance in the audit of the Standalone Financial Statements for the year ended March 31, 2023 and are therefore the key audit matters. We describe these matters in our auditor's report unless law or regulation precludes public discloser about the matters or when, in extremely rare circumstances, we determine that a matter should not be communicated in our report because the adverse consequences of doing so would reasonably be expected to outweigh the public interest benefits of such communication.

# Report on Other Legal and Regulatory Requirements

- As required by the Companies (Auditor's Report) Order, 2020 ("the Order"), issued by the Central Government of India in terms of sub-section (11) of section 143 of the Companies Act, 2013, we give in the "Annexure A", a statement on the matters specified in paragraphs 3 and 4 of the Order, to the extent applicable.
- As required by Section 143(3) of the Act, based on our audit we report that:
  - We have sought and obtained all the information and explanations which to the best of our knowledge and belief were necessary for the purposes of our audit;
  - In our opinion, proper books of account as required by law have been kept by the Company so far as it appears from our examination of those books;
  - c) The Balance Sheet, the Statement of Profit and Loss including the Statement of Other Comprehensive Income. the Cash Flow Statement and Statement of Changes in Equity dealt with by this Report are in agreement with the books of account;
  - In our opinion, the aforesaid Standalone Financial Statements comply with the Accounting Standards specified under section 133 of the Act, read with Companies (Indian Accounting Standards) Rules, 2015, as amended;
  - e) On the basis of the written representations received from the directors of the Company as on March 31, 2023 taken on record by the Board of Directors, none of the directors is disqualified as on March 31, 2023 from being appointed as a director in terms of Section 164(2) of the Act;

- f) With respect to the adequacy of the Internal Financial Controls over Financial Reporting of the Company with reference to these Standalone Financial Statements and the operating effectiveness of such controls, refer to our separate Report in "Annexure B" to this report.
- g) In our opinion, the managerial remuneration for the year ended March 31, 2023 has been paid /provided by the Company to its directors in accordance with the provisions of section 197 read with Schedule V to the Act;
- h) With respect to the other matters to be included in the Auditor's Report in accordance with Rule 11 of the Companies (Audit and Auditors) Rules, 2014, as amended in our opinion and to the best of our information and according to the explanations given to us:
  - The Company has disclosed the impact of pending litigations on its financial position in its Standalone Financial Statements. Refer Note No.40 to the Standalone Financial Statements;
  - The Company did not have any long-term contracts including derivative contracts for which there were any material foreseeable losses.
  - There has been no delay in transferring amounts, if any, required to be transferred, to the Investor Education and Protection Fund by the Company, if any.
  - iv. (i) The Management has represented that, to the best of it's knowledge and belief, no funds have been advanced or loaned or invested (either from borrowed funds or share premium or any other sources or kind of funds) by the Company to or in any other persons or entities, including foreign entities ("Intermediaries"), with the understanding, that the Intermediary shall:
    - a. directly or indirectly lend or invest in other persons or entities identified in any manner whatsoever by or on behalf of the Company ("Ultimate Beneficiaries") or
    - b. provide any guarantee, security or the like on behalf of the Ultimate Beneficiaries.
    - (ii) The Management has represented, that, to the best of it's knowledge and belief, no funds have been received by the Company from any persons or entities, including foreign entities ("Funding Parties"), with the understanding, whether recorded in writing or otherwise, that the Company shall:
    - a. directly or indirectly, lend or invest in other persons or entities identified in any manner whatsoever by or on behalf of the Funding Party ("Ultimate Beneficiaries") or
    - b. provide any guarantee, security or the like on behalf of the Ultimate Beneficiaries.
    - (iii) Based on the audit procedures performed that have been considered reasonable and appropriate in the circumstances, nothing has come to my/our notice that has caused us to believe that the representations under sub-clause (i) and d (ii) contain any material mis statement.



- The interim dividend declared and paid by the Company during the year and until the date of this audit report is in accordance with section 123 of the Companies Act 2013.
- vi. Proviso to Rule 3(1) of the Companies (Accounts) Rules, 2014 for maintaining books of account using accounting software which has a feature of recording audit trail (edit log) facility is applicable to the Company with effect from April 1, 2023, and accordingly, reporting under Rule 11(g) of Companies (Audit and Auditors) Rules, 2014 is not applicable for the financial year ended March 31, 2023.

#### For RAVI RAJAN & CO. LLP

Chartered Accountants

(Firm s Registration No. 009073N/N500320)

Ravi Gujral

Partner (Membership No. 514254)

Place: New Delhi Date: 28th June, 2023

UDIN: 23514254BGSKYP2010

Annexure "A" referred to in paragraph 1 under the heading "Report on Other Legal and Regulatory Requirements" of our report on even date on the Standalone Financial Statements to the Members of Xander Finance Private Limited ('the Company')

- (i) (a) (A) The Company has maintained proper records showing full particulars, including quantitative details and situation of property, plant and equipment.
- (B) The Company has maintained proper records showing full particulars of Intangible Assets.
- (b) According to the explanations given to us, all the Property, Plant and Equipment have been physically verified by the management at reasonable intervals having regard to the size of the Company and the nature of its assets and no material discrepancy was noticed on such verification as compared to book records.
- (c) The Company does not own any Immovable Property and accordingly, the requirements under clause (i)(c) of the Order is not applicable to the Company and hence not been commented upon.
- (d) According to the information and explanations given to us and on the basis of our examination of the records of the Company, the company has not revalued its Property, Plant and Equipment (including Right of Use assets) during the year and accordingly, the requirements under clause (i)(d) of the Order is not applicable to the Company and hence not been commented upon.
- (e) According to the information and explanations given to us and on the basis of our examination of the records of the Company, no proceedings have been initiated or are pending against the company for holding any benami property under the Benami Transactions (Prohibition) Act, 1988 (45 of 1988) and rules made thereunder.
- (ii) The Company's business does not involve inventories and, accordingly, the requirements under clause (ii)(a) and (b) of the Order are not applicable to the Company and hence not been commented upon.
- (iii) According to the information and explanations given to us and on the basis of our examination of the records of the Company, the Company has not made any investments, provided guarantee or security or granted any advances in the nature of loans (except in the normal course of Business), secured or unsecured, to companies, firms, limited liability partnerships or any other parties during the year.
- (a) The Company's principal business is to give loans and accordingly, the requirements under clause (iii)(a) of the Order is not applicable to the Company.
- (b) According to the information and explanations given to us and based on the audit procedures performed by us, we are of the opinion that the investment made by the Company in the form of Security Receipts of Asset Restructuring Companies and Investment in its Subsidiary are not prejudicial to the interest of the Company, no guarantees and security has been provided by the company.



- (e) According to the information and explanations given to us and on the basis of our examination of the records of the Company, in the case of loans given, there are four (4) Loan accounts which have been classified as NPA with total Loan outstanding balance of Rs. 34.92 crores. Out of the said four (04) Loan accounts, one (01) Loan account with Loan outstanding balance of Rs. 25.47 crores as on 31st March, 2023 turned NPA during the FY 2022-23 and two (02) Loan accounts of one borrower with Loan outstanding balance of Rs.8.23 crores as on 31st March, 2023 were restructured in the FY 2022-23. The repayment of all Loan accounts is regular except two (02) Loan accounts with Loan outstanding balance of Rs. 26.68 crores
- (d) According to the information and explanations given to us and on the basis of our examination of the records of the Company, the company is taking reasonable steps for recovery of the principal and interest.
- (e) The Company's principal business is to give loans and accordingly, the requirements under clause(iii)(e) of the Order is not applicable to the Company
- (f) According to the information and explanations given to us and on the basis of our examination of the records of the Company, the Company has not given any loans either repayable on demand or without specifying any terms or period of repayment.
- (iv) In our opinion and according to the information and explanations given to us, the Company has complied with the provisions of Sections 185 and 186 of the Act in respect of grant of loans, making investments and providing guarantees and securities, as applicable.
- (v) The Company has not accepted deposits within the meaning of Section 73 to 76 of the Act and the Companies (Acceptance of Deposits) Rules, 2014 (as amended) during the year and therefore, reporting under clause (v) of CARO 2020 is not applicable to the Company.
- (vi) To the best of our knowledge and as explained, the Central Government has not specified the maintenance of cost records under Section 148(1) of the Companies Act, 2013, for the products/services of the Company.
- (vii) According to the information and explanations given to us, in respect of statutory dues:
- (a) The Company has generally been regular in depositing undisputed statutory dues, including Provident Fund, Income Tax, Sales Tax, Goods and Services Tax, Value Added Tax and other material statutory dues applicable to it with the appropriate authorities. The provisions relating to Duty of Excise, Employees' State Insurance, Duty of Custom and Cess are not applicable to the Company.
- (b) There were no undisputed amounts payable in respect of Provident Fund, Income Tax, Sales Tax, Service Tax, Value Added Tax, Goods and Services Tax, and other material statutory dues in arrears as at March 31, 2023 for a period of more than six months from the date they became payable. The provisions relating to duty of Excise, Employees' State Insurance, Duty of Custom and Cess are not applicable to the Company.
- (c) Details of dues of Income Tax and Goods and Services Tax which have not been deposited as at March 31, 2023 on account of dispute are given below:



Sr. No.	Name of the Statute	Nature of dues	Financial Year/Period	Amount of Demand (Rs.)	Forum where dispute is pending
1	Finance Act, 1994 (Service Tax)	Tax on redemption premium	2015-16	23,63,500	Commissioner of Central excise and CGST, Commissionerate, ,Mumbai
2	Income Tax Act, 1961	Income tax	2018-19	1,64,23,408	Commissioner of Income Tax Appeals
3	Income Tax Act, 1961	Income tax	2017-18	5,66,800	Application for rectification filed under section 154 of Income tax Act, 1961 to Jurisdictional Assessing Officer
4	Income Tax Act, 1961	Income tax	2020-21	1,01,08,273	Commissioner of Income Tax Appeals
5	Central Goods and Services Tax Act, 2017	Goods and Service Tax	2017-18	41,40,408	Deputy Commissioner of States Tax, Mumbai

- (viii) According to the information and explanations given to us and on the basis of our examination of the records of the Company, the Company has not surrendered or disclosed any transactions, previously unrecorded as income in the books of account, in the tax assessments under the Income-tax Act, 1961 as income during the year
- (ix) (a) According to the information and explanations given to us and on the basis of our examination of the records of the Company, the company has not defaulted in repayment of loans or other borrowings or in the payment of interest thereon to any lender
- (b) According to the information and explanations given to us and on the basis of our examination of the records of the Company, the Company has not been declared a willful defaulter by any bank or financial institution or government or government authority.
- (c) According to the information and explanations given to us by the management, the Company has not obtained any term loans. Accordingly, clause (ix)(c) of the Order is not applicable
- (d) According to the information and explanations given to us and on an overall examination of the balance sheet of the Company, we report that no funds have been raised on short-term basis by the Company. Accordingly, clause (ix)(d) of the Order is not applicable
- (e) According to the information and explanations given to us and on an overall examination of the financial statements of the Company, we report that the Company has not taken any funds from any entity or person on account of or to meet the obligations of its subsidiaries as defined under the Companies Act, 2013. Accordingly, clause (ix)(e) of the Order is not applicable.

- (f) According to the information and explanations given to us and procedures performed by us, we report that the Company has not raised loans during the year on the pledge of securities held in its subsidiaries as defined under the Companies Act, 2013. Accordingly, clause (ix)(f) of the Order is not applicable
- (x) (a) According to the information and explanations given to us, the Company has not raised by way of initial public offer or further public offer (including debt instruments) and has also not made any preferential allotment or private placement of shares or convertible debentures (fully, partially or optionally convertible) during the year and accordingly the requirements under clause (x) of the Order is not applicable to the Company
- (b)According to the information and explanations given to us and on the basis of our examination of the records of the Company, the Company has not made any preferential allotment or private placement of shares or fully or partly convertible debentures during the year. Accordingly, clause(x)(b) of the Order is not applicable.
- (xi) (a) Based on examination of the books and records of the Company and according to the information and explanations given to us, considering the principles of materiality outlined in Standards on Auditing, we report that no fraud by the Company or on the Company has been noticed or reported during the course of the audit.
- (b) According to the information and explanations given to us, no report under sub-section (12) of Section 143 of the Companies Act, 2013 has been filed by the auditors in Form ADT-4 as prescribed under Rule 13 of Companies (Audit and Auditors) Rules, 2014 with the Central Government.
- (c) We have taken into consideration the whistle blower complaints received, if any, by the Company during the year while determining the nature, timing and extent of our audit procedures
- (xii) According to the information and explanations given to us, the Company is not a Nidhi Company. Accordingly, clause (xii) of the Order is not applicable.
- (xiii) In our opinion and according to the information and explanations given to us, the transactions with related parties are in compliance with Sections 177 and 188 of the Companies Act, 2013, where applicable, and the details of the related party transactions have been disclosed in the standalone financial statements as required by the applicable Indian Accounting Standards.
- (xiv) Based on information and explanations provided to us and our audit procedures, in our opinion, the Company has an internal audit system commensurate with the size and nature of its business
- (b) We have considered the internal audit reports of the Company issued till date for the period under audit.
- (xv) In our opinion and according to the information and explanations given to us, the Company has not entered into any non-cash transactions with its directors or persons connected to its directors and hence, provisions of Section 192 of the Companies Act, 2013 are not applicable to the Company
- (xvi) (a) According to the information and explanations given to us, we report that the Company has registered as required, under section 45-1A of the Reserve Bank of India Act, 1934.
- (b) According to the information and explanations given to us, we report that the company has not conducted any Non-Banking Financial or Housing Finance activities without a valid Certificate of Registration (CoR) from the Reserve Bank of India.

New Defhi

- (c) The Company is not a Core Investment Company (CIC) as defined in the regulations made by the Reserve Bank of India. Accordingly, clause (xvi)(c) of the Order is not applicable.
- (d) According to the information and explanations provided to us during the course of audit, the Group does not have any CIC. Accordingly, the requirements of clause (xvi)(d) are not applicable.
- (xvii) The Company has not incurred cash losses in the FY 2022-23 but there was cash losses of Rs 4.38 crores in the immediately preceding financial year.
- (xviii) There has been no resignation of the statutory auditors during the year. Accordingly, clause (xviii) of the Order is not applicable.
- (xix) According to the information and explanations given to us and on the basis of the financial ratios, ageing and expected dates of realization of financial assets and payment of financial liabilities, other information accompanying the Standalone Financial Statements, our knowledge of the Board of Directors and management plans and based on our examination of the evidence supporting the assumptions, nothing has come to our attention, which causes us to believe that any material uncertainty exists as on the date of the audit report that company is not capable of meeting its liabilities existing at the date of balance sheet as and when they fall due within a period of one year from the balance sheet date. We, however, state that this is not an assurance as to the future viability of the company. We further state that our reporting is based on the facts up to the date of the audit report and we neither give any guarantee nor any assurance that all liabilities falling due within a period of one year from the balance sheet date, will get discharged by the company as and when they fall due.
- (xx) In terms of Section 135 of Companies Act, 2013, Company has spent the entire requisite amount on Corporate Social Responsibilities as on 31st March 2023. Accordingly, the requirements under clause(xx) (a) and (b) of the Order are not applicable to the Company.

(xxi) There have been no qualifications or adverse remarks in the Companies (Auditor's Report) Order (CARO) reports of the companies included in the consolidated financial statements. Accordingly, the requirements under clause(xxi) of the Order are not applicable to the Company.

# For RAVI RAJAN & CO. LLP

New Delhi

Chartered Accountants

(Firm's Registration No. 009073N/N500320)

Ravi Gujisi OF ACUSE

Partner (Membership No. 514254)

Place: New Delhi Date: 28th June, 2023

UDIN: 23514254BGSKYP2010

Annexure "B" in referred paragraph 2(f) under the heading "Report on Other Legal and Regulatory Requirements" of our report on even date on the Standalone Financial Statements to the Members of Xander Finance Private Limited

Report on the Internal Financial Controls Over Financial Reporting under Clause (i) of Subsection 3 of Section 143 of the Companies Act, 2013 ("the Act")

We have audited the Internal Financial Controls over Financial Reporting of Xander Finance Private Limited ("the Company") as of March 31, 2023 in conjunction with our audit of the Standalone Financial Statements of the Company for the year ended on that date.

# Management's Responsibility for Internal Financial Controls

The Board of Directors of the Company is responsible for establishing and maintaining Internal Financial Controls based on the Internal Control over Financial Reporting criteria established by the Company considering the essential components of internal control stated in the Guidance Note on Audit of Internal Financial Controls over Financial Reporting issued by the Institute of Chartered Accountants of India. These responsibilities include the design, implementation and maintenance of adequate Internal Financial Controls that were operating effectively for ensuring the orderly and efficient conduct of its business, the safeguarding of its assets, the prevention and detection of frauds and errors, the accuracy and completeness of the accounting records, and the timely preparation of reliable financial information, as required under the Companies Act, 2013.

# Auditor's Responsibility

Our responsibility is to express an opinion on the Company's Internal Financial Controls over Financial Reporting with reference to these Standalone Financial Statements based on our audit. We conducted our audit in accordance with the Guidance Note on Audit of Internal Financial Controls Over Financial Reporting (the "Guidance Note") issued by the Institute of Chartered Accountants of India and the Standards on Auditing prescribed under Section 143(10) of the Companies Act, 2013, to the extent applicable to an audit of Internal Financial Controls. Those Standards and the Guidance Note require that we comply with ethical requirements and plan and perform the audit to obtain reasonable assurance about whether adequate Internal Financial Controls over Financial Reporting was established and maintained and if such controls operated effectively in all material respects.

Our audit involves performing procedures to obtain audit evidence about the adequacy of the Internal Financial Controls over Financial Reporting and their operating effectiveness. Our audit of Internal Financial Controls over Financial Reporting included obtaining an understanding of Internal Financial Controls over Financial Reporting with reference to these Standalone Financial Statements, assessing the risk that a material weakness exists, and testing and evaluating the design and operating effectiveness of internal control based on the assessed risk. The procedures selected depend on the auditor's judgment, including the assessment of the risks of material misstatement of the Standalone Financial Statements, whether due to fraud or error.

We believe that the audit evidence we have obtained, is sufficient and appropriate to provide a basis for our audit opinion on the Company's Internal Financial Controls system over Financial Reporting with reference to these Standalone Financial Statements.



# Meaning of Internal Financial Controls Over Financial Reporting with Reference to these Standalone Financial Statements

A Company's Internal Financial Controls over Financial Reporting with reference to these Standalone Financial Statements is a process designed to provide reasonable assurance regarding the reliability of Financial Reporting and the preparation of Standalone Financial Statements for external purposes in accordance with generally accepted accounting principles. A Company's Internal Financial Controls over Financial Reporting with reference to these Standalone Financial Statements includes those policies and procedures that (1) Pertain to the maintenance of records that, in reasonable detail, accurately and fairly reflect the transactions and dispositions of the assets of the Company; (2) Provide reasonable assurance that transactions are recorded as necessary to permit preparation of Standalone Financial Statements in accordance with generally accepted accounting principles, and that receipts and expenditures of the Company are being made only in accordance with authorizations of management and directors of the Company; and (3) Provide reasonable assurance regarding prevention or timely detection of unauthorized acquisition, use, or disposition of the Company's assets that could have a material effect on the Standalone Financial Statements.

# Inherent Limitations of Internal Financial Controls Over Financial Reporting with Reference to these Standalone Financial Statements

Because of the inherent limitations of Internal Financial Controls over Financial Reporting with reference to these Standalone Financial Statements, including the possibility of collusion or improper management override of controls, material misstatements due to error or fraud may occur and not be detected. Also, projections of any evaluation of the Internal Financial Controls over Financial Reporting with reference to these Standalone Financial Statements to future periods are subject to the risk that the Internal Financial Controls over Financial Reporting with reference to these Standalone Financial Statements may become inadequate because of changes in conditions, or that the degree of compliance with the policies or procedures may deteriorate.

# Opinion

In our opinion, to the best of our information and according to the explanations given to us, the Company has, in all material respects, adequate Internal Financial Controls System over financial reporting with reference to these Standalone Financial Statements and such Internal Financial Controls over Financial Reporting with reference to these Standalone Financial Statements were operating effectively as at March 31, 2023, based on the Internal Control over Financial Reporting criteria established by the Company considering the essential components of internal control stated in the Guidance Note on Audit of Internal Financial Controls Over Financial Reporting issued by the Institute of Chartered Accountants of India.

For RAVI RAJAN & CO. LLP

Chartered Accountants

New Delhi

(Firm's Registration No. 009073N/N500320)

Ravi Onigal Accompany No. 514254)

Place: New Delhi Date: 28th June, 2023

UDIN: 23514254BGSKYP2010

Standalone Balance Sheet as at 31st March 2023

(All amounts are in Indian Rupees unless otherwise stated)

ASSETS 1 Financial assets Cash and cash equivalents Bank balance other than cash and cash equivalents Loans Investments Other financial assets 2 Non-financial assets Current tax assets (net) Deferred tax assets (net) Property, plant and equipment Intangible assets Other non financial assets Total Assets  LIABILITIES AND EQUITY 1 Financial liabilities Payables		The state of the Control of the Cont	31 March 2022
Cash and cash equivalents Bank balance other than cash and cash equivalents Loans Investments Other financial assets  2 Non-financial assets Current tax assets (net) Deferred tax assets (net) Property, plant and equipment Intangible assets Other non financial assets  Total Assets  LIABILITIES AND EQUITY  1 Financial liabilities Payables			
Bank balance other than cash and cash equivalents Loans Investments Other financial assets  2 Non-financial assets Current tax assets (net) Deferred tax assets (net) Property, plant and equipment Intangible assets Other non financial assets  Total Assets  LIABILITIES AND EQUITY  1 Financial liabilities Payables			
Loans Investments Other financial assets  2 Non-financial assets Current tax assets (net) Deferred tax assets (net) Property, plant and equipment Intangible assets Other non financial assets  Total Assets  LIABILITIES AND EQUITY  1 Financial liabilities Payables	3	79,69,16,807	34,63,72,516
Investments Other financial assets  2 Non-financial assets Current tax assets (net) Deferred tax assets (net) Property, plant and equipment Intangible assets Other non financial assets  Total Assets  LIABILITIES AND EQUITY  1 Financial liabilities Payables	3 4	29,35,22,608	9,43,61,797
Other financial assets  2 Non-financial assets Current tax assets (net) Deferred tax assets (net) Property, plant and equipment Intangible assets Other non financial assets Total Assets  LIABILITIES AND EQUITY 1 Financial liabilities Payables	5 6 7	75,39,08,484	2,49,38,78,435
2 Non-financial assets Current tax assets (net) Deferred tax assets (net) Property, plant and equipment Intangible assets Other non financial assets Total Assets  LIABILITIES AND EQUITY 1 Financial liabilities Payables	6	1,51,31,34,739	1,98,47,41,928
Current tax assets (net) Deferred tax assets (net) Property, plant and equipment Intangible assets Other non financial assets Total Assets  LIABILITIES AND EQUITY 1 Financial liabilities Payables	7	2,03,37,073	5,59,27,410
Current tax assets (net) Deferred tax assets (net) Property, plant and equipment Intangible assets Other non financial assets Total Assets  LIABILITIES AND EQUITY 1 Financial liabilities Payables		3,37,78,19,711	4,97,52,82,086
Deferred tax assets (net) Property, plant and equipment Intangible assets Other non financial assets Total Assets  LIABILITIES AND EQUITY 1 Financial liabilities Payables	NATES - 1		
Property, plant and equipment Intangible assets Other non financial assets Total Assets  LIABILITIES AND EQUITY 1 Financial liabilities Payables	8	22,26,05,873	22,04,98,011
Intangible assets Other non financial assets Total Assets  LIABILITIES AND EQUITY  1 Financial liabilities Payables	9	10,98,92,852	7,95,27,011
Other non financial assets  Total Assets  LIABILITIES AND EQUITY  1 Financial liabilities  Payables	10	2,85,08,961	4,72,36,661
Total Assets  LIABILITIES AND EQUITY  1 Financial liabilities Payables	11	5,95,245	2,24,975
LIABILITIES AND EQUITY  1 Financial liabilities Payables	12	27,82,89,813	37,57,70,726
LIABILITIES AND EQUITY  1 Financial liabilities Payables		63,98,92,744	72,32,57,384
1 Financial liabilities Payables		4,01,77,12,455	5,69,85,39,470
Payables	- 1		
Payables			
EM27001		- 1	
Trade payables	13	1	
(i) total outstanding dues of micro enterprises and small enterprises	2023		
(ii) total outstanding dues of creditors other than micro enterprises and		75457053.480	
small enterprises		1,37,77,270	38,31,640
Debt securities	14	CMIT	80,40,38,814
Borrowings (other than debt securities)	15	25	49,90,42,066
Other financial liabilities	16	3,15,24,387	4,93,92,439
		4,53,01,657	1,35,63,04,959
2 Non-financial liabilities	1	4,50,01,001	100,00,00,00
Current tax liabilities (net)	17	16,62,520	7.24.674
Provisions	18	63,49,444	44,15,919
Other non-financial liabilities	19	38,55,282	39,60,364
WARRENCE TO STORY I SANCTO AN OF COLOR OF SANCTO	1250	1,18,67,246	91,00,957
3 Equity			
Equity share capital	20	1,48,05,02,160	1,48,05,02,160
Other equity	21	2,48,00,41,392	2,85,26,31,394
TO CONTROL AND DESCRIPTION OF THE PROPERTY OF		3,96,05,43,552	4,33,31,33,554
Total Liabilities and Equity		4,01,77,12,455	5,69,85,39,470
	2.3		
he accompanying notes are an integral part of the financial statements s per our report of even date	Acces.		

For RAVI RAJAN & CO. LLP

ICAI Firm's Registration number: 009073N/N500320

Chartered Accountants

Ravi Gujral

Place:- New Delhi

Date: - June 28, 2023

Partner

Membership No. 514254

UDIN:23514254BGSKYP2010

For and on behalf of the Board of Directors of **Xander Finance Private Limited** 

Tariq Chinoy Director DIN No.: 08830666

Rajesh Jogi

Director DIN No.: 03341036

Mansi Gandhi Company Secretary

Place: Mumbai Date:- June 28, 2023 Xander Finance Private Limited Standalone Statement of Profit and Loss for the period ended 31st March 2023 (All amounts are in Indian Rupees unless otherwise stated)

	Particulars	Notes	Year ended 31 March 2023	Year ended 31 March 2022
3	Revenue from operations			
	Interest income	22	41,38,01,457	56,05,04,207
	Other operating income	23	S. S. S.	3,75,00,000
(iii,	Net gain on fair value changes	24	1,89,78,575	1,72,21,360
(I)	Total revenue from operations	1 3	43,27,80,032	61,52,25,567
(II)	Other income	25	3,85,69,204	4,46,79,786
(III)	Total income (I + II)	1 3	47,13,49,236	65,99,05,353
	Expenses	100	P.00000000000	
(i)	Finance cost	26	3,97,34,362	22,78,21,745
(6)	Net loss on fair value changes	27	15,08,39,632	11,40,86,734
(iii)	Net loss on derecognition of financial instruments	28	34	16,87,89,081
(iv)	Impairment of financial assets	29	1,01,82,152	(31,16,23,187
(v)	Employee benefit expenses	30	6,34,72,890	5,30,60,658
405000	Depreciation, amortization and impairment	31	1,92,03,112	2,01,57,723
	Other expenses	32	11,63,74,113	19,59,17,044
(IV)	Total expenses (IV)		39,98,06,261	46,82,09,798
(V)	Profit before tax		7,15,42,975	19,16,95,555
(VI)	Tax expense:	8		
2430	(1) Current tax		4,62,00,000	¥4
	(2) Deferred tax		(3,00,44,403)	5,80,75,554
	(3) Earlier years adjustments			3
(VII)	Profit for the year	1 3	5,53,87,378	13,36,20,001
(VIII)	Other comprehensive income			
A	(i) Items that will not be classified to profit or loss		110000000000000000000000000000000000000	
	- Actuarial gain on gratuity valuation	1 1	(12,77,170)	(13,49,529
	Tax on above	1 8	3,21,438	3,39,649
	Subtotal (A)	1 3	(9,55,732)	(10,09,880
8	(i) Items that will be classified to profit or loss (specify items and amounts)		18	\$6
	(ii) Income tax relating to items that will be reclassified to profit or loss		-	
	Subtotal (B)			- 8
	Other comprehensive income (A + B)	3	(9,55,732)	(10,09,880
(IX)	Total comprehensive income for the year		5,44,31,646	13,26,10,120
	Earnings per equity share (nominal value of equity share Rs. 10 each)	34	47841	
	Basic Diluted		0.37	0.90
Summa	ry of significant accounting policies	2.3	931	0.50
	ompanying notes are an integral part of the financial statements			

For RAVI RAJAN & CO. LLP

New Dehi

ICAI Firm's Registration number: 009073N/N500320

Chartered Accountants

Ravi Gujral

Place - New Delhi

Date:- June 28, 2023

Partner

Membership No. 514254 UDIN:23514254BGSKYP2010

For and on behalf of the Board of Directors of Xander Finance Private Limited

Director

DIN No.: 03341036

Tariq Chinoy Director

DIN No.: 08830666

Mansi Gandhi

Company Secretary

Place: Mumbai Date:- June 28, 2023 Xunder Finance Private Limited Standalone Cash Flow Statement for the year ended 31st March 2023 (All amounts are in Indian Rupers unless otherwise stated) Particulars

nded h 2023	Year ended 31 March 2022
,02,65,805	10.02 46.026
02,00,800	19,03,46,026
(92,52,325)	271 16 20 100
92,03,112	(31,16,23,187
51,96,492)	(2,82,41,323
(6,25,531)	(5,77,425
33,00,209	46,21,753
7,722	1000 0000000000000000000000000000000000
08.39,632	1,05,892 10,89,66,282
62.91,727	(3,759
48,33,859	(1,62,48,018
(8.31,036)	(7,37,66,089)
(1,05,082)	(1,93,20,994
99,45,630	(1,66,724
19.33,525	(51,72,053
92.22,276	2,56,91,73,444
29,34,281)	56,53,52,041
74,70,251	22,38,82,650
47,01,283	3,25,99,82,275
73,70,016)	(5,91,22,787)
21,65,126	3,18,46,11,470
	3410430417417
(8,53,404)	(6,99,507
07,67,557	1,89,64,994
	(63,68,73,205)
51,96,492	2,82,41,323
51,10,645	(59,03,66,395)
Section Contraction Contractio	The same of the sa
40,38,814)	(1,84,64,67,456)
90,42,066)	(7,20,72,403)
(03,37,225)	(1,94,61,459)
33,13,375)	(1,24,95,43,826)
67,31,480)	(3,18,75,45,144)
05,44,291	(59,33,00,069
63,72,516	93,96,72,585
69,16,807	34,63,72,516
31,487	29,423
19,500	20000
(8)	
52,53,651	99,23,736
16,31,669	33,64,19,357
69.16,807	34,63,72,516

The accompanying notes are an integral part of the financial statements.

As per our report of even date.

For RAVI RAJAN & CO. LLP ICAI Firm's Registration number: 009073N/NS00320 Chartered Acquisitatis

New Defail

Ravi Gujral

Place - New Delhi

Date - June 28, 2023

Partner.

Membership No. 514254 UDIN:23514254BGSKYP2010 Xander Finance Private Limited

For and on behalf of the Board of Directors of

Tariq Chinoy Director

DIN No.: 08830666

Lauri Ger Mansi Gandhi Company Secretary

Place: Mumbai

Date:- June 28, 2023

Director

DIN No.: 03341036

Xander Finance Private Limited Statement of changes in equity for the year ended 31 March 2023 (All amounts are in Indian Rupees unless otherwise stated)

# A. Equity Share Capital

Balance at the beginning of the reporting period	Issued during the period	the period	Balance at the end of the reporting period
1,48,95,02,160	- + 1		1,48,05,02,160

	() X					
Particulars	Statutory Reserve	ESOP Reserve	Share Premium Account	Retained Earnings	Other Comprehensive Income	Total
Opening balance as at March 31, 2021	76,43,38,501	21,34,015	1,51,81,38,907	1,68,28,60,141	20,97,294	3,96,95,68,858
Profit for the year		(4)		13,36,20,001	0	13,36,20,001
Actuarial gain/(loss) on gratuity valuation	5-0.09				(10,09,880)	(10.09.880)
Dividend paid				(1,24,95,43,826)	A - 200 A C - 200 A	(1,24,95,43,826)
Fair value of Employee Stock Option Plan (ESOP)		(3,759)		1 20033333333		(3,759)
Transfer to/from retained earnings	2,67,25,000		The secretary Null	(2,67,25,000)	0.000	V0.7-7
Closing befance as at March 31, 2022	79,10,63,501	21,30,256	1,51,81,38,907	54,02,11,316	10,87,414	2,85,26,31,394
Opening balance as at March 31, 2022	79,10,63,501	21,30,256	1,51,81,38,907	54,02,11,316	10,87,414	2,85,26,31,394
Profit for the year				5,53,87,378	734-14-2	5,53,87,378
Other Comprehensive income for the year	100				(9,55,732)	(9,55,732)
Dividend paid	12.60	1000	4.7	(43,33,13,375)	4.100	(43,33,13,375)
Fair value of Employee Stock Option Plan (ESOP)	2000	62,91,727				62,91,727
Transfer to/from retained earnings	1,10,78,000	740.0		(1,10,78,000)		- Carlottian
Closing balance as at March 31, 2023	80,21,41,501	84,21,983	1,51,81,38,907	15,12,07,319	1,31,682	2,48,00,41,392
Summary of significant accounting policies		Note 2.3			37-117-1	NA AND AND AND AND AND AND AND AND AND A

The accompanying notes are an integral part of the financial statements.
As per our report of even date

For RAVI RAJAN & CO. LLP
ICAI Firm's Registration number: 009073N/NS00320
Chartered Accountments

New Dehi

Ravi Cajral

Partner
Membership No. 514254
UDIN 23514254BGSKYP2010

Place: New Delhi Date: June 28, 2023

For and on behalf of the Board of Directors of Xander Finance Private Limited

Tariq Chinoy

DIN No.: 08830666 Marrigardhi

Mansi Gandhi Company Secretary

Place: Mumbei Date:- June 28, 2023

DIN No.: 03341036

# 1. Corporate Information

Xander Finance Private Limited ('the Company') was incorporated on January 10, 1997 under the provisions of the Companies Act, 1956 as a private limited company. The Company is registered with the Reserve Bank of India ('the RBI') as a non-deposit accepting systemically important non-banking financial company or NBFC-ND-SI under the Reserve Bank of India Act, 1934. The Company is engaged in the business of providing loans to corporates and other activities associated with lending.

The audited financial statements were subject to review and recommendation of Audit Committee and approval of Board of Directors. On June 28, 2023, Board of Directors of the Company approved and recommended the audited financial statements for consideration and adoption by the shareholders in its Annual General Meeting.

## 2. Basis of preparation

The financial statements of the Company have been prepared and presented in the format prescribed in the Division III of Schedule III to the Companies Act, 2013 ("the Act") applicable for Non-Banking Finance Companies ("NBFC") and in accordance with Indian Accounting Standards (Ind AS) notified under the Companies (Indian Accounting Standards) Rules, 2015 (as amended from time to time), the Master Direction – Non-Banking Financial Company – Systemically Important Non-Deposit taking Company and Deposit taking Company (Reserve Bank) Directions, 2016 ("the NBFC Master Directions") and notification for Implementation of Indian Accounting Standard vide circular RBI/2019-20/170 DOR(NBFC).CC.PD.No.109/22.10.106/2019-20 dated 13 March 2020 ("RBI Notification for Implementation of Ind AS") issued by RBI.

The preparation of financial statements requires the management to make judgements, accounting estimates and assumptions that affect the reported amounts of assets, liabilities, revenues and expenses and the disclosure of contingent liabilities, at the end of the reporting period. Although these estimates are based on the management's best knowledge of current events and actions, uncertainty about these assumptions and estimates could result in the outcomes requiring a material adjustment to the carrying amounts of assets or liabilities in future periods. Areas involving a higher degree of judgement or complexity, or areas where assumptions are significant to the Company are discussed in Note 2.3.18 - Significant accounting judgements, estimates and assumptions.

The financial statements are presented in Indian Rupees (INR) except when otherwise indicated.

# 2.1. Presentation of financial statements

The financial statements of the Company are presented in order of liquidity and in accordance with Schedule III (Division III) of the Companies Act, 2013 applicable to NBFCs, as notified by the Ministry of Corporate Affairs (MCA). An analysis regarding recovery or settlement within 12 months after the reporting date (current) and more than 12 months after the reporting date (non-current) is presented in Note 38. Financial assets and financial liabilities are generally reported on a gross basis except when, there is an unconditional legally enforceable right to offset the recognised amounts without being contingent on a future event and the parties intend to settle on a net basis in the following circumstances:

- i. The normal course of business
- ii. The event of default
- iii. The event of insolvency or bankruptcy of the Company and/or its counterparties

# 2.2. Statement of compliance

New Delhi

These financial statements of the Company have been prepared in accordance with Indian Accounting Standards as per the Companies (Indian Accounting Standards) Rules, 2015 as amended and notified under Section 133 of the Companies Act, 2013 and the other relevant provisions of the Act.





# 2.3. Significant accounting policies

## 2.3.1 Revenue from operations

Revenue (other than for those items to which Ind AS 109 Financial Instruments are applicable) is measured at fair value of the consideration received or receivable.

Revenue includes the following:

#### (i) Interest Income

Interest income is recognised by applying the Effective Interest Rate (EIR) to the gross carrying amount of financial assets other than credit-impaired assets and financial assets classified and measured at FVTPL.

The EIR in case of a financial asset is computed

- As the rate that exactly discounts estimated future cash receipts through the expected life of the financial asset to the gross carrying amount of a financial asset.
- b. By considering all the contractual terms of the financial instrument in estimating the cash flows
- c. Including all fees received between parties to the contract that are an integral part of the effective interest rate, transaction costs, and all other premiums or discounts.

Any subsequent changes in the estimation of the future cash flows is recognised in interest income with the corresponding adjustment to the carrying amount of the assets.

Interest income on credit impaired assets is recognised by applying the effective interest rate to the net amortised cost (net of provision) of the financial asset.

# (ii) Net gain on Fair value changes

Any differences between the fair values of financial assets (including investments) classified as fair value through the profit or loss ("FVTPL") (refer Note 24 and Note 27), held by the Company on the balance sheet date is recognised as an unrealised gain / loss. In case there is a net gain in the aggregate, the same is recognised in "Net gain on fair value changes" under Revenue from operations and if there is a net loss the same is disclosed under "Expenses" in the statement of Profit and Loss. Similarly, any realised gain or loss on sale of financial instruments measured at FVTPL and debt instruments measured at FVOCI is recognised in net gain / loss on fair value changes.

However, net gain / loss on derecognition of financial instruments classified at amortised cost is presented separately under the respective head in the Statement of Profit and Loss.

## (iii) Other operational revenue

Other operational revenue represents income earned from the activities incidental to the business and is recognised when the right to receive the income is established as per the terms of the contract.

## 2.3.2 Financial Instruments

New Delhi

7.4000

Financial assets and liabilities can be termed as financial instruments.

# 2.3.2.1 Classification of financial instruments

The Company classifies its financial assets into the following measurement categories:









# Notes forming part of Financial Statements for the year ended March 31, 2023

- 1. Financial assets to be measured at amortised cost
- 2. Financial assets to be measured at fair value through other comprehensive income
- 3. Financial assets to be measured at fair value through statement of profit or loss account

The classification depends on the contractual terms of the financial assets' cash flows and the Company's business model for managing financial assets.

For assets measured at fair value, gains and losses will either be recorded in Statement of profit and loss or other comprehensive income (OCI).

#### Financial Assets

# (i) Financial assets measured at amortised cost

These financial assets comprise bank balances, loans, trade receivables, and other financial assets.

Financial assets with contractual terms that give rise to cash flows on specified dates and represent solely payments of principal and interest on the principal amount outstanding; and are held within a business model whose objective is achieved by holding to collect contractual cash flows are measured at amortised cost.

These financial assets are initially recognised at fair value plus directly attributable transaction costs and subsequently measured at amortised cost. Transaction costs are incremental costs that are directly attributable to the acquisition, issue or disposal of a financial asset or a financial liability.

# (ii) Financial assets measured at fair value through other comprehensive income

#### Debt instruments

Investments in debt instruments are measured at fair value through other comprehensive income where they have:

- a) contractual terms that give rise to cash flows on specified dates, that represent solely payments
  of principal and interest on the principal amount outstanding; and
- are held within a business model whose objective is achieved by both collecting contractual cash flows and selling financial assets.

These debt instruments are initially recognised at fair value plus directly attributable transaction costs and subsequently measured at fair value. Gains and losses arising from changes in fair value are included in other comprehensive income (a separate component of equity). Impairment losses or reversals, interest revenue and foreign exchange gains and losses are recognised in profit and loss. Upon disposal, the cumulative gain or loss previously recognised in other comprehensive income is reclassified from equity to the statement of profit and loss. As at the reporting date the Company does not have any financial instruments measured at fair value through other comprehensive income.

# Equity instruments

Investment in equity instruments are generally accounted for as at fair value through the profit and loss account unless an irrevocable election has been made by management to account for at fair value through other comprehensive income Such classification is determined on an instrument-by-instrument basis.

Amounts presented in other comprehensive income for equity instruments are not subsequently transferred to profit or loss. Dividends on such investments are recognised in profit or loss.



D W



# (iii) Financial assets measured at fair value through statement of profit or loss

Items at fair value through profit or loss comprise:

- a) Investments (including Security receipts and equity shares ) -;
- b) Items specifically designated as fair value through profit or loss on initial recognition; and
- debt instruments with contractual terms that do not represent solely payments of principal and interest.

Financial instruments held at fair value through profit or loss are initially recognised at fair value, with transaction costs recognised in the statement of profit and loss as incurred. Subsequently, they are measured at fair value and any gains or losses are recognised in the statement of profit and loss as they arise.

# Financial instruments held for trading

A financial instrument is classified as held for trading if it is acquired or incurred principally for selling or repurchasing in the near term, or forms part of a portfolio of financial instruments that are managed together and for which there is evidence of short-term profit taking, or it is a derivative not designated in a qualifying hedge relationship. As at the reporting date the Company does not have any financial instruments measured held for trading.

#### Financial Liabilities

The Company classifies its financial liabilities at amortised costs unless it has designated liabilities at fair value through the profit and loss account or is required to measure liabilities at fair value through profit or loss such as derivative liabilities.

# (i) Debt securities and other borrowed funds

After initial measurement, debt issued, and other borrowed funds are subsequently measured at amortised cost. Amortised cost is calculated by taking into account any discount or premium on issue funds, and costs that are an integral part of the EIR.

# (ii) Undrawn loan commitments

Undrawn loan commitments are commitments under which, over the duration of the commitment, the Company is required to provide a loan with pre-specified terms to the customer. Undrawn loan commitments are in the scope of the ECL requirements. As at the reporting date the Company does not have any undrawn loan commitments.

# 2.3.3 Derecognition of financial assets and financial liabilities

# 2.3.3.1 Derecognition of financial assets due to substantial modification of terms and conditions

The Company derecognises a financial asset, such as a loan to a customer, when the terms and conditions have been renegotiated to the extent that, substantially, it becomes a new loan, with the difference recognised as a derecognition gain or loss, to the extent that an impairment loss has not already been recorded. The newly recognised loans are classified as Stage 1 for ECL measurement purposes unless the new loan is deemed to be credit-impaired at the origination date. If the modification does not result in cash flows that are substantially different, the modification does not result in derecognition. Based on the change in cash flows discounted at the original EIR, the Company records a modification gain or loss, to the extent that an impairment loss has not already been recorded.





o 0/



# 2.3.3.2. Derecognition of financial assets other than due to substantial modification

A financial asset or a part of financial asset is derecognised when the rights to receive cash flows from the financial asset have expired. The Company also derecognises the financial asset if it has both transferred the financial asset and the transfer qualifies for derecognition. The Company has transferred the financial asset if, and only if, either:

- i. The Company has transferred its contractual rights to receive cash flows from the financial asset; or
- It retains the rights to the cash flows but has assumed an obligation to pay the received cash flows.

A transfer only qualifies for derecognition if either:

- i. The Company has transferred substantially all the risks and rewards of the asset; or
- The Company has neither transferred nor retained substantially all the risks and rewards of the asset, but has transferred control of the asset

The Company considers control to be transferred if and only if, the transferee has the practical ability to sell the asset in its entirety to an unrelated third party and is able to exercise that ability unilaterally and without imposing additional restrictions on the transfer. When the Company has neither transferred nor retained substantially all the risks and rewards and has retained control of the asset, the asset continues to be recognised only to the extent of the Company's continuing involvement, in which case, the Company also recognises an associated liability. The transferred asset and the associated liability are measured on a basis that reflects the rights and obligations that the Company has retained.

## 2.3.3.3 Derecognition of Financial liabilities

A financial liability is derecognised when the obligation under the liability is discharged, cancelled or expires. Where an existing financial liability is replaced by another from the same lender on substantially different terms, or the terms of an existing liability are substantially modified, such an exchange or modification is treated as a derecognition of the original liability and the recognition of a new liability. The difference between the carrying value of the original financial liability and the consideration paid is recognised in statement of profit or loss.

# 2.3.3.4. Offsetting of financial instruments

Financial assets and financial liabilities are offset and the net amount is reported in the Balance Sheet only if there is an enforceable legal right to offset the recognised amounts with an intention to settle on a net basis or to realise the assets and settle the liabilities simultaneously.

# 2.3.3.5. Investments in subsidiaries

Investment in subsidiaries is recognised at cost and are not adjusted to fair value at the end of each reporting period as allowed by Ind AS 27 'Separate financial statement'. Cost of investment represents amount paid for acquisition of the said investment.

The Company assesses at the end of each reporting period, if there are any indications that the said investment may be impaired. If so, the Company estimates the recoverable value/ amount of the investment and provides for impairment, if any i.e. the deficit in the recoverable value over cost.



@

W

# 2.3.4 Impairment of financial assets

# Overview of the ECL principles

The Company recognises loss allowances for expected credit losses on its financial assets (including non-fund exposures) that are measured at amortised costs or at fair value through other comprehensive income account.

The Company applies a three-stage approach to measuring expected credit losses (ECLs) for the following categories of financial assets that are not measured at fair value through profit or loss:

- debt instruments measured at amortised cost and fair value through other comprehensive income;
- ii. loan commitments; and
- iii. financial guarantee contracts.

Equity instruments are not subject to impairment under Ind AS 109.

The ECL allowance is based on the credit losses expected to arise over the life of the asset (the lifetime expected credit loss), unless there has been no significant increase in credit risk since origination, in which case, the allowance is based on the 12 months' expected credit loss. Lifetime ECLs are the expected credit losses resulting from all possible default events over the expected life of a financial instrument. The 12-month ECL is the portion of Lifetime ECL that represent the ECLs that result from default events on a financial instrument that are possible within the 12 months after the reporting date.

Both Lifetime ECLs and 12-month ECLs are calculated on either an individual basis or a collective basis, depending on the nature of the underlying portfolio of financial instruments. The Company has classified its loan portfolio into Corporate lending and Real estate lending.

The Company has established a policy to perform an assessment, at the end of each reporting period, of whether a financial instrument's credit risk has increased significantly since initial recognition, by considering the change in the risk of default occurring over the remaining life of the financial instrument. The Company does the assessment of significant increase in credit risk at a borrower level. If a borrower has various facilities having different past due status, then the highest days past due (DPD) is applicable for all the facilities of that borrower.

Based on the above, the Company categorises its loans into Stage 1, Stage 2 and Stage 3 as described below:

### Stage 1

All exposures where there has not been a significant increase in credit risk since initial recognition or that have a low credit risk at the reporting date and that are not credit impaired upon origination are classified under this stage. The Company classifies all standard advances and advances up to 1 month default under this category. Stage 1 loans also include facilities where the credit risk has improved, and the loan has been reclassified from Stage 2.

#### Stage 2

All exposures where there has been a significant increase in credit risk since initial recognition but are not credit impaired are classified under this stage. More than 1 month due is considered as significant increase in credit risk. Further, one-time restructuring of loan accounts allowed by RBI vide circular resolution framework for COVID-19 related stress dated August 6, 2020 to the extent having no overdues has been assessed as an indicator of significant increase in credit risk on a conservative basis and accordingly such loan accounts have been classified under stage 2 upon their restructuring. These loans shall be upgraded to Stage 1 only after they demonstrate good repayment behaviour over a period of time.

Wy

o V

# Notes forming part of Financial Statements for the year ended March 31, 2023

#### Stage 3

All exposures assessed as credit impaired when one or more events that have a detrimental impact on the estimated future cash flows of that asset have occurred are classified in this stage. For exposures that have become credit impaired, a lifetime ECL is recognized and interest revenue is calculated by applying the effective interest rate to the amortized cost (net of provision) rather than the gross carrying amount. The Company shall classify all advances exceeding 90 days default under this category.

#### Credit-impaired financial assets

At each reporting date, the Company assesses whether financial assets carried at amortised cost and debt financial assets carried at FVOCI are credit impaired. A financial asset is 'credit-impaired' when one or more events that have a detrimental impact on the estimated future cash flows of the financial assets have occurred.

Evidence that a financial asset is credit-impaired includes the following observable data:

- i. Significant financial difficulty of the borrower or issuer;
- ii. A breach of contract such as a default or past due event;
- The restructuring of a loan or advance by the Company on terms that the Company would not consider otherwise;
- iv. The disappearance of an active market for a security because of financial difficulties.

#### Loan commitments

When estimating lifetime ECL, for undrawn loan commitments, the Company estimates the expected portion of the loan commitment that will be drawn down over its expected life. The ECL is then based on the present value of the expected shortfalls in cash flows if the loan is drawn down.

The mechanics of the ECL calculations are outlined below and the key elements are, as follows:

Probability of Default (PD) - The Probability of Default is an estimate of the likelihood of default over a given time horizon. A default may only happen at a certain time over the assessed period if the facility has not been previously derecognised and is still in the portfolio. The concept of PD is further explained in Note 46

Exposure at Default (EAD)- The Exposure at Default is an estimate of the exposure at a future default date. The concept of EAD is further explained in Note 46

Loss Given Default (LGD) - The Loss Given Default is an estimate of the loss arising in the case where a default occurs at a given time. It is based on the difference between the contractual cash flows due and those that the Company would expect to receive, including from the realisation of any collateral. It is usually expressed as a percentage of the EAD. The concept of LGD is further explained in Note 46.

# 2.3.5 Collateral valuation

To mitigate its credit risks on financial assets, the Company seeks to use collateral, where possible. The collateral comes in various forms, such as equity shares, movable and immovable assets, project cash flows etc. However, the fair value of collateral affects the calculation of ECLs. To the extent possible, the Company uses active market data for valuing financial assets held as collateral. Other financial assets which do not have readily determinable market values are valued using models. Non-financial collateral is valued based on data provided by third parties or management judgements.



o V

## 2.3.6 Write-offs

The Company reduces the gross carrying amount of a financial asset when the Company has no reasonable expectations of recovering a financial asset in its entirety or a portion thereof. This is generally the case when the Company determines that the borrower does not have assets or sources of income that could generate sufficient cash flows to repay the amounts subjected to write-offs. Any subsequent recoveries against such loans are credited to the statement of profit and loss.

#### 2.3.7 Determination of fair value

On initial recognition, all the financial instruments are measured at fair value. For subsequent measurement, the Company measures certain categories of financial instruments at fair value on each balance sheet date.

Fair value is the price that would be received to sell an asset or paid to transfer a liability in an orderly transaction between market participants at the measurement date. The fair value measurement is based on the presumption that the transaction to sell the asset or transfer the liability takes place either:

- In the principal market for the asset or liability, or
- In the absence of a principal market, in the most advantageous market for the asset or liability

The principal or the most advantageous market must be accessible by the Company.

The fair value of an asset or a liability is measured using the assumptions that market participants would use when pricing the asset or liability, assuming that market participants act in their economic best interest.

A fair value measurement of a non-financial asset takes into account a market participant's ability to generate economic benefits by using the asset in its highest and best use or by selling it to another market participant that would use the asset in its highest and best use.

The Company uses valuation techniques that are appropriate in the circumstances and for which sufficient data are available to measure fair value, maximising the use of relevant observable inputs and minimising the use of unobservable inputs.

To show how fair values have been derived, financial instruments are classified based on a hierarchy of valuation techniques, as summarised below:

Level 1 financial instruments - Those where the inputs used in the valuation are unadjusted quoted prices from active markets for identical assets or liabilities that the Company has access to at the measurement date. The Company considers markets as active only if there are sufficient trading activities with regards to the volume and liquidity of the identical assets or liabilities and when there are binding and exercisable price quotes available on the balance sheet date.

Level 2 financial instruments - Those where the inputs that are used for valuation and are significant, are derived from directly or indirectly observable market data available over the entire period of the instrument's life. Such inputs include quoted prices for similar assets or liabilities in active markets, quoted prices for identical instruments in inactive markets and observable inputs other than quoted prices such as interest rates and yield curves, implied volatilities, and credit spreads. In addition, adjustments may be required for the condition or location of the asset or the extent to which it relates to items that are comparable to the valued instrument. However, if such adjustments are based on unobservable inputs which are significant to the entire measurement, the Company will classify the instruments as Level 3.

Level 3 financial instruments - Those that include one or more unobservable input that is significant to the measurement as whole.



# Notes forming part of Financial Statements for the year ended March 31, 2023

Difference between transaction price and fair value at initial recognition

The best evidence of the fair value of a financial instrument at initial recognition is the transaction price (i.e. the fair value of the consideration given or received) unless the fair value of that instrument is evidenced by comparison with other observable current market transactions in the same instrument (i.e. without modification or repackaging) or based on a valuation technique whose variables include only data from observable markets. When such evidence exists, the Company recognises the difference between the transaction price and the fair value in statement of profit or loss on initial recognition (i.e. on day one).

When the transaction price of the instrument differs from the fair value at origination and the fair value is based on a valuation technique using only inputs observable in market transactions, the Company recognises the difference between the transaction price and fair value in net gain on fair value changes. In those cases where fair value is based on models for which some of the inputs are not observable, the difference between the transaction price and the fair value is deferred and is only recognised in statement of profit or loss when the inputs become observable, or when the instrument is derecognised.

# 2.3.8 Expenses

#### 2.3.8.1 Finance costs

Finance costs represents interest expense recognised by applying the Effective Interest Rate (EIR) to the gross carrying amount of financial liabilities other than financial liabilities classified as FVTPL. The EIR in case of a financial liability is computed

- As the rate that exactly discounts estimated future cash payments through the expected life of the financial liability to the gross carrying amount of the amortised cost of a financial liability.
- ii. By considering all the contractual terms of the financial instrument in estimating the cash flows
- Including all fees paid between parties to the contract that are an integral part of the effective interest rate, transaction costs, and all other premiums or discounts.

Any subsequent changes in the estimation of the future cash flows are recognised in interest income with the corresponding adjustment to the carrying amount of the assets.

Interest expense includes issue costs that are initially recognized as part of the carrying value of the financial liability and amortized over the expected life using the effective interest method. These include fees and commissions payable to advisers, processing fees.

#### 2.3.8.2 Retirement and other employee benefits

#### (i) Short term employee benefit

All employee benefits including short term compensated absences and statutory bonus/ performance bonus/incentives payable wholly within twelve months of rendering the service are classified as short-term employee benefits and are charged to the Statement of Profit and Loss of the year.

(ii) Post-employment employee benefits

# a) Defined contribution schemes

Retirement/ Employee benefits in the form of Provident Fund is considered as defined contribution plan and contributions to the respective funds administered by the Government are charged to the Statement of Profit and Loss of the year when the contribution to the respective funds are due



e V

#### b) Defined Benefit schemes

Gratuity liability is a defined benefit obligation and is provided for on the basis of an actuarial valuation on projected unit credit method made at the end of each financial year. Actuarial gains and losses for defined benefit plans are recognized in full in the period in which they occur in the statement of profit and loss.

The obligation is measured at the present value of the estimated future cash flows. The discount rates used for determining the present value of the obligation under defined benefit plan are based on the market yields on Government Securities as at the Balance Sheet date.

Defined benefit costs comprising current service cost, past service cost and gains or losses on settlements are recognised in the Statement of Profit and Loss as employee benefit expenses. Interest cost implicit in defined benefit employee cost is recognised in the Statement of Profit and Loss under finance cost. Gains or losses on settlement of any defined benefit plan are recognised when the settlement occurs. Past service cost is recognised as expense at the earlier of the plan amendment or curtailment and when the Company recognises related restructuring costs or termination benefits.

Net interest recognized in profit or loss is calculated by applying the discount rate used to measure the defined benefit obligation to the net defined benefit liability.

An actuarial valuation involves making various assumptions that may differ from actual developments in the future. These include the determination of the discount rate, attrition rate, future salary increases and mortality rates. Due to the complexities involved in the valuation and its long-term nature, these liabilities are highly sensitive to changes in these assumptions. All assumptions are reviewed annually.

Re-measurement, comprising of actuarial gains and losses (excluding amounts included in net interest on the net defined benefit liability), are recognized immediately in the balance sheet with a corresponding debit or credit to retained earnings through OCI in the period in which they occur. Remeasurements are not reclassified to statement of profit and loss in subsequent periods.

# 2.3.8.3 Share-based payments

Share based compensation benefits are provided to employees via Xander Finance Employee Incentive Scheme 2016 (the 'Scheme'). The fair value of options granted under the scheme is recognised as an employee benefits expense with a corresponding increase in other equity.

The total amount to be expensed is determined by reference to the fair value of the options granted at each reporting period,

# . 2.3.8.4 Other income and expenses

All Other income and expense are recognized in the period they occur.

#### 2.3.8.5 Taxes

Tax expense comprises current and deferred tax.

#### Current Tax

Current Tax is measured at the amount expected to be paid to the tax authorities in accordance with the Income-tax Act, 1961 enacted in India. The tax rates and tax laws used to compute the amount are those that are enacted or substantively enacted, at the reporting date.

A HIN

Wh

## Notes forming part of Financial Statements for the year ended March 31, 2023

The tax credits computed in accordance with the provisions of the Income Tax Act, 1961 and based on the expected outcome of assessments/appeals.

#### Deferred Tax

Deferred Tax reflect the impact of timing differences between taxable income and accounting income originating during the current year and reversal of timing differences for the earlier years. Deferred tax is measured using the tax rates and the tax laws enacted or substantively enacted at the reporting date.

Deferred tax liabilities are recognized for all taxable timing differences. Deferred tax assets are recognized for deductible timing differences only to the extent that there is reasonable certainty that sufficient future taxable income will be available against which such deferred tax assets can be realized.

In situations where the Company has unabsorbed depreciation or carry forward tax losses, deferred tax assets are recognized only if there is virtual certainty supported by convincing evidence that they can be realized against future taxable profits.

The carrying amount of deferred tax assets are reviewed at each reporting date. The Company writesdown the carrying amount of deferred tax asset to the extent that it is no longer reasonably certain or virtually certain, as the case may be, that sufficient future taxable income will be available against which deferred tax asset can be realised. Any such write-down is reversed to the extent that it becomes reasonably certain or virtually certain, as the case may be, that sufficient future taxable income will be available.

Deferred tax relating to items recognised outside statement of profit or loss is recognised outside profit or loss (either in other comprehensive income or in equity). Deferred tax items are recognised in correlation to the underlying transaction either in OCI or directly in equity.

# 2.3.9 Foreign currency translation

Foreign currency transactions are accounted for at the exchange rate prevailing on the date of the transaction. Exchange differences arising due to the differences in the exchange rate between the transaction date and the date of settlement of any monetary items are taken to the Statement of Profit

Monetary assets and monetary liabilities denominated in foreign currency are translated at the exchange rate prevalent at the date of the Balance Sheet and resultant gain/ loss is taken to the Statement of Profit and Loss.

# 2.3.10 Cash and cash equivalents

Cash and cash equivalents comprise the net amount of short-term, highly liquid investments that are readily convertible to known amounts of cash (short-term deposits with an original maturity of three months or less) and are subject to an insignificant risk of change in value, cheques on hand and balances with banks. They are held for the purposes of meeting short-term cash commitments (rather than for investment or other purposes).

For the purpose of the statement of cash flows, cash and cash equivalents consist of cash and shortterm deposits, as defined above.

#### 2.3.11 Property, plant and equipment

New Delhi

Property, plant and equipment (PPE) are measured at cost less accumulated depreciation and accumulated impairment, (if any). The total cost of assets comprises its purchase price, freight, duties,

## Notes forming part of Financial Statements for the year ended March 31, 2023

taxes and any other incidental expenses directly attributable to bringing the asset to the location and condition necessary for it to be capable of operating in the manner intended by the management. Changes in the expected useful life are accounted for by changing the amortisation period or methodology, as appropriate, and treated as changes in accounting estimates.

Subsequent expenditure related to an item of tangible asset are added to its gross value only if it increases the future benefits of the existing asset, beyond its previously assessed standards of performance and cost can be measured reliably. Other repairs and maintenance costs are expensed off as and when incurred.

## Depreciation

Depreciation on plant, property and equipment is calculated using the straight-line method which is in line with the estimated useful life as specified in Schedule II of the Companies Act, 2013 except for Leasehold Improvements which are amortised on a straight-line basis over the primary period of the lease. Leasehold improvements include all expenditure incurred on the leasehold premises that have future economic benefits.

Assets individually costing less than Rs. 5,000 are depreciated fully in the year of purchase

The estimated useful lives are as follows:

Particulars	Useful life as prescribed by Schedule III of the Companies Act, 2013	
Furniture and fixture	10 years	10 years
Office equipment	5 years	5 years
Computer	3 years	3 years

The residual values, useful lives and methods of depreciation of property, plant and equipment are reviewed at each financial year end and adjusted prospectively, if appropriate. Property plant and equipment is derecognised on disposal or when no future economic benefits are expected from its use. Any gain or loss arising on derecognition of the asset (calculated as the difference between the net disposal proceeds and the carrying amount of the asset) is recognised in other income / expense in the statement of profit and loss in the year the asset is derecognised. The date of disposal of an item of property, plant and equipment is the date the recipient obtains control of that item in accordance with the requirements for determining when a performance obligation is satisfied in Ind AS 115.

# 2.3.12 Intangible assets

An intangible asset is recognised only when its cost can be measured reliably, and it is probable that the expected future economic benefits that are attributable to it will flow to the Company.

Intangible assets acquired separately are measured on initial recognition at cost. The cost of an intangible asset comprises its purchase price and any directly attributable expenditure on making the asset ready for its intended use and net of any trade discounts and rebates. Following initial recognition, intangible assets are carried at cost less any accumulated amortisation and any accumulated impairment losses.

The useful lives of intangible assets are assessed to be either finite or indefinite. Intangible assets with finite lives are amortised over the useful economic life. The amortisation period and the amortisation method for an intangible asset with a finite useful life are reviewed at least at each financial year-end. Changes in the expected useful life, or the expected pattern of consumption of future economic benefits

embodied in the asset, are accounted for by changing the amortisation period or methodology, as appropriate, which are then treated as changes in accounting estimates. The amortisation expense on intangible assets with finite lives is presented as a separate line item in the statement of profit and loss.







# Notes forming part of Financial Statements for the year ended March 31, 2023

Amortisation on assets acquired/sold during the year is recognised on a pro-rata basis to the Statement of Profit and Loss from / up to the date of acquisition/sale.

Amortisation is calculated using the straight-line method to write down the cost of intangible assets to their residual values over their estimated useful lives. Intangible assets comprising of software are amortised on a straight-line basis over a period of 3 years unless it has a shorter useful life.

The Company's intangible assets consist of computer software with definite life.

Gains or losses from derecognition of intangible assets are measured as the difference between the net disposal proceeds and the carrying amount of the asset are recognised in the Statement of Profit and Loss when the asset is derecognised.

# 2.3.13 Leases (As a lessee)

#### Identifying a lease

At the inception of the contract, the Company assesses whether a contract is, or contain, a lease. A contract is, or contains, a lease if the contract conveys the right to control the use of an identified asset for a period of time in exchange for consideration. The Company assesses whether:

- The contract involves the use of an identified asset, this may be specified explicitly or implicitly.
- The Company has the right to obtain substantially all of the economic benefits from use of the asset throughout the period of use, and
- iii. The Company has right to direct the use of the asset.

This policy is applied to contracts entered into, or changed, on or after 1 April 2018.

At inception or on reassessment of a contract that contains a lease component, the Company allocates the consideration in the contract to each lease component based on their relative stand-alone prices.

#### Recognition of right of use asset

The Company recognises a right of use asset at the lease commencement date of lease and comprises of the initial lease liability amount, plus any indirect costs incurred.

# Subsequent measurement of right of use asset

The right of use asset is subsequently amortized using the straight-line method from the commencement date to the earlier of the end of the useful life of the right of use asset or the end of the lease term, whichever is lesser. In addition, the right of use asset is periodically reduced by impairment losses, if any, and adjusted for certain re-measurement of the lease liability.

# Recognition of lease liability

The lease liability is initially measured at the present value of the lease, discounted using the interest rate implicit in the lease or, if that rate cannot be readily determined, the SBI MCLR rate

#### Subsequent measurement of lease liability

Lease liability is measured at amortised cost using the effective interest method. The lease payments are apportioned between the finance charges and reduction of the lease liability using the incremental borrowing rate/SBI MCLR rate implicit in the lease to achieve a constant rate of interest on the remaining balance of the liability.

It is remeasured when there is a change in future lease payments arising from a change in an index or rate, if there is a change in the Company's estimate of the amount expected to be payable under a residual value guarantee, or if the Company changes its assessment of whether it will exercise a been pent of

13





# Notes forming part of Financial Statements for the year ended March 31, 2023

purchase, extension or termination option. Whenever the lease liability is remeasured, a corresponding adjustment is made to the carrying amount of the right of use asset or is recorded in statement of profit or loss of the carrying amount of the right of use asset has been reduced to zero.

#### Short-term leases and leases of low-value assets

The Company has elected by class of underlying asset to not recognise right of use assets and lease liabilities for short term leases that have a lease term of 12 months and leases for which the underlying asset is of low value.

### 2.3.14 Provisions

A provision is recognized when:

- (a) the Company has a present obligation as a result of past event,
- (b) it is probable that an outflow of resources embodying economic benefits will be required to settle the obligation and
- (c) a reliable estimate can be made of the amount of the obligation.

Provision is measured using the cash flows estimated to settle the present obligation and when the effect of time value of money is material, the carrying amount of the provision is the present value of those cash flows. Reimbursement expected in respect of expenditure required to settle a provision is recognised only when it is virtually certain that the reimbursement will be received.

## 2.3.15 Contingent Liabilities

A contingent liability is disclosed in case of:

- (i) a possible obligation that arises from past events whose existence will be confirmed by the
  occurrence or non-occurrence of one or more uncertain future events beyond the control of the Company
  or
- (ii) a present obligation that is not recognized because it is not probable that an outflow of resources will be required to settle the obligation. A contingent liability also arises in extremely rare cases where there is a liability that cannot be recognized because it cannot be measured reliably. The Company does not recognize a contingent liability but discloses its existence in the financial statements.

#### 2.3.16 Earning Per Share

The Company reports basic and diluted earnings per share in accordance with Ind AS 33 on Earnings per share. Basic EPS is calculated by dividing the net profit or loss for the year attributable to equity shareholders (after deducting preference dividend and attributable taxes) by the weighted average number of equity shares outstanding during the year.

For the purpose of calculating diluted earnings per share, the net profit or loss for the year attributable to equity shareholders and the weighted average number of shares outstanding during the year are adjusted for the effects of all dilutive potential equity shares.

# 2.3.17 Contingencies and events occurring after the Balance Sheet date

Events occurring after the date of the Balance Sheet, which provide further evidence of conditions that existed at the Balance Sheet date or that arose subsequently, are considered up to the date of approval of accounts by the Board of Directors, where material.

14




P

# 2.3.18 Significant accounting judgements, estimates and assumptions

The preparation of the Company's financial statements in conformity with the Ind AS requires the management to make judgments, estimates and assumptions that affect the reported amounts of revenues, expenses, assets and liabilities and the accompanying disclosure and the disclosure of contingent liabilities, at the end of the reporting period. Estimates and underlying assumptions are reviewed on an ongoing basis. Revisions to accounting estimates are recognised in the period in which the estimates are revised and future periods are affected. Although these estimates are based on the management's best knowledge of current events and actions, uncertainty about these assumptions and estimates could result in the outcomes requiring a material adjustment to the carrying amounts of assets or liabilities in future periods.





Notes to the standalone financial statements as at 31st March,2023 (All amounts are in Indian Rupees unless otherwise stated)

Note 3: Cash and cash equivalents

Particulars	As at 31 March 2023	As at 31 March 2022
Cash on hand	31,487	29,423
Balances with Banks		
- fixed deposits (with original maturity within 3 months)	78,16,31,669	33,64,19,357
- in current accounts	1,52,53,651	99,23,736
Cheques in hand	8 W.C.	7 P
Total	79,69,16,807	34,63,72,516

Note 4: Bank balance other than cash and cash equivalents

Particulars	As at 31 March 2023	As at 31 March 2022
Balances with Banks - fixed deposits (with original maturity greater than 3 months)	29,35,22,608	9,43,61,797
Total	29,35,22,608	9,43,61,797



o o V

Xander Finance Private Limited
Notes to the standalone financial statements as at 31st March,2023
(All amounts are in Indian Rupees unless otherwise stated)

# Note 5: Loans

Particulars	As at 31 March 2023	As at 31 March 2022
Receivables under financing activities (at amortised cost)	83,76,18,712	2,58,68,40,988
Total (A) - Gross	83,76,18,712	2,58,68,40,988
Less: Provision for expected credit losses	8,37,10,228	9,29,62,553
Total (A) - Net	75,39,08,484	2,49,38,78,435
i) Secured by tangible assets and intangible assets	83,76,18,712	2,58,68,40,988
ii) Unsecured	## 15000 J	
Total (B) - Gross	83,76,18,712	2,58,68,40,988
Less: Provision for expected credit losses	8,37,10,228	9,29,62,553
Total (B) - Net	75,39,08,484	2,49,38,78,435
Loans in India		
i) Public Sector		100
ii) Others (to be specified)	83,76,18,712	2,58,68,40,988
Total (C) - Gross	83,76,18,712	2,58,68,40,988
Less: Provision for expected credit losses	8,37,10,228	9,29,62,553
Total (C) - Net	75,39,08,484	2,49,38,78,435
Loans outside India		97
Less: Provision for expected credit losses	2	
Total - Net	San	
Total	75,39,08,484	2,49,38,78,435

Note

There are no loan assets measured at FVOCI, FVTPL or designated at FVTPL





Notes to the standalone financial statements as at 31st March,2023 (All amounts are in Indian Rupees unless otherwise stated)

# Note 6: Investments

Particulars	As at 31 March 2023	As at 31 March 2022
Measured at Cost		
i) Investment in Subsidiary	12,00,00,000	12,00,00,000
(1,20,00,000 unquoted equity shares (31st March 2020 : 1,20,00,000) of face value of Rs.10/- each of Balestier Ventures Private Limited formerly known as 'Yuj Home Finance Private Limited')		
Measured at FVTPL		
Security Receipts *		222223333
i) Investment in CFMARC Trust 1	15,27,45,000	38,25,00,000
ii) Investment in Arcil-AST-063-II Trust	55,25,85,000	55,25,85,000
iii) Investment in Arcil-AST-063-1 Trust	33,99,15,000	33,99,15,000
iv) Investment in ACRE-107-Trust	27,06,00,984	29,95,80,610
v) Investment in ACRE-115-Trust	7,72,88,755	29,01,61,318
Total - Gross	1,51,31,34,739	1,98,47,41,928
Investments in India	1,51,31,34,739	1,98,47,41,928
Investments outside India		10400×104004
Total - Gross	1,51,31,34,739	1,98,47,41,928
Less : Impairment loss allowance	28	*
Total - Net	1,51,31,34,739	1,98,47,41,928

Security Receipts represents loans which are transferred to Asset Reconstruction Companies. For determining the fair value, estimated cash flows of underlying loans are considered



Q/V/,

# Xander Finance Private Limited Notes to the standalone financial statements as at 31st March,2023 (All amounts are in Indian Rupees unless otherwise stated)

Note 7: Other fin	ancial assets
-------------------	---------------

Particulars	As at 31 March 2023	As at 31 March 2022
Security deposits	1,09,82,146	1,07,04,691
Other receivables	93,54,927	4,52,22,719
Total	2,03,37,073	5,59,27,410


# Note 8: Current tax assets (net)

Particulars	As at 31 March 2023	As at 31 March 2022
Advance income tax (net of provision for tax)	22,26,05,873	22,04,98,011
Total	22,26,05,873	22,04,98,011

Note 9: Deferred tax assets (net)

Particulars	As at 31 March 2023	As at 31 March 2022
Deferred tax assets		
Provision for expected credit losses	2,10,68,190	2,33,96,815
Impact of provision for gratuity	13,65,670	8,88,138
Impact of provision for employee stock option plan (ESOP)	21,19,645	5,36,143
Impact of provision for leave encashment	2,32,358	2,23,261
Impact of unamortised processing fees on loans	15,49,641	68,72,559
Lease Liability	75,67,086	1,18,54,962
Fair valuation of Security Deposits	2,59,777	4,19,894
Fair valuation of Investments and other assets	7,84,30,124	4,04,66,805
Loss as per taxation	300003	70,20,925
Deferred tax liabilities		
Impact of difference between tax depreciation and depreciation/amortization charged for financial reporting	22,99,632	63,29,602
Impact of unamortised processing fees on borrowings		5,28,930
Interest on NPA on loans	4,00,007	52,91,276
Deferred lease rental		2,683
Total	10,98,92,852	7,95,27,011





Xander Finance Private Limited Notes to the standalone financial statements as at 31st March,2023 (All amounts are in Indian Rupees unless otherwise stated)

Note 10: Property, plant and equipment

Particulars	Computers	Furniture & Fixtures	Office Equipment	Leasehold Improvements	Buildings (leased)	Total
At cost or fair value at the beginning of the year	29,38,713	19,48,132	15,10,834	3,45,03,957	10,91,63,883	15,00,65,519
Additions	3,55,318	EM00223	PINCE	5000	22.53	3,55,318
Acquisitions through business combination			-	S 1		2.24
Revaluation adjustment, if any	8.40	- 2		21		
Disposals	1,24,873	S 1	243	S	114	1,24,873
Reclassification from/to held for sale	5.45			¥	3.0	50
At cost or fair value at the end of the year	31,69,158	19,48,132	15,10,834	3,45,03,957	10,91,63,883	15,02,95,964
Accumulated Depreciation and impairment as at the beginning of		Description of the		40000000	**************************************	
the year	22,53,673	10,12,747	12,60,815	3,12,41,384	6,70,60,239	10,28,28,858
Depreciation for the year	4,07,211	1,76,324	1,14,407	15,37,375	1,68,41,457	1,90,76,774
Disposals	1,18,629	10008000	1000	100000000000000000000000000000000000000	CARTON SANCES	1,18,629
Impairment/ (reversal) of Impairment	7.5		100	8	3.1	-
Reclassification from/to held for sale	345	- 3		21		2
Accumulated Depreciation and impairment as at the end of	F	to the second second				and the second
the year	25,42,255	11,89,071	13,75,222	3,27,78,759	8,39,01,696	12,17,87,003
Not Carrying amount as at the end of the year	6,26,903	7,59,061	1,35,612	17,25,198	2,52,62,187	2,85,08,961
Net Carrying amount as at the end of the previous year	6,85,040	9,35,385	2,50,019	32,62,573	4,21,03,644	4,72,36,661

Note 11: Intangible assets

Particulars	Software	Total
At cost, beginning of the year	8,53,289	8,53,289
Additions	4,98,086	4,98,086
Acquisitions :	2.00	
Fair value adjustment, if any	0.65	- 2
Disposals	2,80,270	2,80,270
Total Cost	10,71,105	10,71,105
Accumulated amortisation and impairment:		
At the beginning of the year	6,28,314	6,28,314
Amortisation	1,26,338	1,26,338
Disposals	2,78,792	2,78,792
Impairment/ (reversal) of Impairment		*
Total Amertisation and impairment	4,75,860	4,75,860
Net Carrying amount as at the end of the year	5,95,245	5,95,245
Net Carrying amount as of the end of the previous year	2,24,975	2,24,975






Notes to the standalone financial statements as at 31st March,2023 (All amounts are in Indian Rupees unless otherwise stated)

# Note 12: Other non-financial assets

Particulars	As at 31 March 2023	As at 31 March 2022
Prepaid expenses	2,48,11,474	2,45,62,770
Asset acquired in satisfaction of loans (held for sale)	21,84,76,958	32,79,28,652
Deferred lease rental	(0)	10,662
Advance against expenses	36,66,482	6,27,340
GST & service tax input credit available / receivable	3,13,34,899	2,26,41,302
Total	27,82,89,813	37,57,70,726





38,31,640 Total Total Outstanding for Following Periods From Due Date of Payment an 1 year 1-2 yrs. 2-3 yrs. More than 5 yrs. More than 3 yes. Outstanding for Following Periods From Due Date of Payment 2.3 year. 50,40,35,814 30,40,33,814 38,31,640 80,40,38,814 80,40,38,814 38,31,640 As at 31 March 2022 31 March 2022 1-2 yes 1,37,77,270 38,31,640 As at 31 March 2023 1,37,77,270 1,37,77,270 Less than I year Less than I year 31 March 2013 "MSME as per the Micro, Small and Medium Enterprises Development Act, 2106 \*MSME as per the Micro, Small and Medium Enterprises Development Act, 2006 Ageing for trade payables outstanding as at March 31, 2022 is as follows: Ageing for trade payables outstanding as at March 31, 2023 is as follows: Notes to the standalone financial statements as at 31st March, 2023 (i) total outstanding dues of micro enfortprises and small enterprises (ii) total outstanding dues of creditors other than micro enterprises (All amounts are in Indian Rupees unless otherwise stated) Non Convertible Debendures, fully paid, privately placed Particulars Particulars Particulars Xander Finance Private Limited Total
Debt securities in India
Debt securities outside India (iii) Disputed Dues - MSME\* (iv) Disputed Dues - Others Debentures at amortised cost (iii) Disputed Dues - MSME\* (iv) Disputed Dues - Others Note 13: Trade payables Nate 14: Debt securities and small enterprises (i) MSME\* Secured Total Total

During the FY 2022-23, Non-Convertible Debentures were fully repaid about of its scheduled maturity.

The debentures are reflected by par. The debentures are sociated against peer desired of negatived asset portfolio of book debts and reconstibles of the company.

Outside and the other		Due within I year	1 year	Due in 1 to 3 Years	Years	Due above 3 years	years	
Original materity of total	18061 1806	No. of instalments	Amount	No. of instalments	Amount	No. of instalments	Amount	Tetal
t sepsymiosychodule								
	7834 04 700	- 2	3,41,19,865	1	49,78,98,402	-		53,20,18,267
1.0 2000	975-10,457 78	-	2,30,30,547	9	25,00,00,000			27,20,20,547
rtal(A)	2		5,61,40,412		74,78,98,482		2004	80.40.38.814

SE LIER

to the standalone financial statements as at 31st Ma	_

Hote to: not to mile (princ) man note securities)		1
Particulars	As at 31 March 2023	As at 31 March 2022
(s) Term Leans Secured		
From Banks	93	16
From Financial institutions		
(b) Loans regayable on demand		
Secured		
Cash credit facilities from banks		49,90,42,066
Total	10000	49,90,42,066
Borrowings in India		49,90,42,066
Borrowings outside India		
Total		49,90,42,066

During the FY 2022-23, the Company fully repaid Cash credit facilities from banks.  The loans are scored assimal test passes charge on standard asses mortfolio of hook daths and receivebba of the		the community
ies from banks rfolio of book debts and received		\$
19 4		receivables o
19 4		3
19 4	8	dehte
19 4	bank	Phoek
During the FY 2022-23, the Company fully repaid Cash credit facilities f The loans are secured assimilation mass character strandard seem energial	8	9
During the FY 2022-23, the Company fully repaid Cash credit facilities are secured assisted tool not assess charges on standard assess.	libies 4	portfol
During the FY 2022-23, the Company fully repaid Cash credit The Joins are secured assimilation passes change on standard see	100	100
During the FY 2022-23, the Company fully repaid Cash on The loans are secured assimil reni passes characters on standars		8
During the FY 2022-23, the Company fully repaid Cash. The loans are secured against not passes charge on stan	13	dan
During the FY 2022-23, the Company fully repaid. The loans are secured assimpt not bean change on	dia O	stan
During the FY 2022-23, the Company fully re The loans are secured against rest reson chan	paid	no au
During the FY 2022-23, the Company full The loans are secured assimil rest research	E	han
During the FY 2022-23, the Company The loans are secured against rest ras	Ē	2 110
During the FY 2022-23, the Comp The Joins are secured against read	(in	å
During the FY 2022-23, the C	Somp.	men
During the FY 2022-23, the John are secured and	he	THE PERSON NAMED IN
During the FY 2022-2 The loans are secured	8	300
During the FY 20 The loans are see	2222	Sured
During the F	22	. 800
During th	4 8	are
Dum	40.00	1
PE	盲	7
	0	F

Onderland management of finance	Total property	Due within	I year	Due in 1 to 3 Yes	3 Years	Due above	3 years
Original maturity of town	ARTECUSAL PARC	No. of instalments	Amount	No. of instalments	Amount	No. of instalments	Amount
terly repayment schedule	186		000000000		000000000000000000000000000000000000000		
1-4 Years		-		**		103	
Cotal			39.				934





# Xander Finance Private Limited Notes to the standalone financial statements as at 31st March,2023 (All amounts are in Indian Rupees unless otherwise stated)

4.7			200	100	
Note	Lo-	Other	financial	11-0	bullities
11.10.00		Course	писанска		onnes

Particulars	As at 31 March 2023	As at 31 March 2022
Lease Liability	3,00,66,299	4,71,03,315
Payable for expenses	14,58,088	22,53,291
Employee benefits payable	3 (2)	35,833
Total	3,15,24,387	4,93,92,439

# Note 17: Current tax liabilities (net)

Particulars	As at 31 March 2023	As at 31 March 2022	
For taxation	16,62,520	7,24,674	
Total	16,62,520	7,24,674	

# Note 18: Provisions

Particulars	As at 31 March 2023	As at 31 March 2022
Provision for employee benefits	1 1000000000000000000000000000000000000	. Control and some state of
- Gratuity	54,26,216	35,28,837
- Leave encashment	9,23,228	8,87,082
Total	63,49,444	44,15,919

# Note 19: Other Non-financial liabilities

Particulars	As at 31 March 2023	As at 31 March 2022
Statutory dues payable	38,55,282	35,43,111
Advance from customers		4,17,253
Total	38,55,282	39,60,364





Notes to the standalone financial statements as at 31st March,2023

(All amounts are in Indian Rupees unless otherwise stated)

Note 20; Equity share capital

Particulars	As at 31 March 2023	As at 31 March 2022
EQUITY SHARE CAPITAL Authorised:	10 - 12 - 12 - 12 - 12 - 12 - 12 - 12 -	SANGERS SANGERS
4,81,00,000 (31 March 2020: 14,81,00,000) equity shares of Rs. 10 each	1.48.10.00.000	1,48,10,00,000
	1,48,10,00,000	1,48,10,00,000
Issued, subscribed and fully paid up		
Equity shares	( acade-28000000	
14,80,50,216 (31 March 2020: 14,80,50,216) equity shares of Rs.10 each	1,48,05,02,160	1,48,05,02,160
Total Equity	1,48,05,02,160	1,48,05,02,160

Reconciliation of the shares outstanding at the beginning and at the end of the reporting year

Equity shares

Particulars	31-Mar-23		31-Mar-22	
	Number of shares	Amount	Number of shares	Amount
Balance as at beginning of the year	14,80,50,216	1,48,05,02,160	14,80,50,216	1,48,05,02,160
Add:- Equity shares issued during the year		-		
Balance as at end of the year	14,80,50,216	1,48,05,02,160	14,80,50,216	1,48,05,02,160

#### Terms and rights attached to equity shares

The Company has one class of equity shares having a per value of Rs. 10 per share. Each shareholder is eligible for one vote per share held. Any dividend proposed by the Board of Directors is subject to the approval of the shareholders in the ensuing Annual General Meeting. Dividend declared and paid would be in Indian rupees.

In the event of liquidation of the Company, the holders of equity shares will be entitled to receive remaining assets of the Company, after distribution of all preferential amount. The distribution will be in proportion to the number of equity shares held by the shareholders.

Shares held by holding company and details of shares held by shareholders holding more than 5% of the aggregate shares in the Company

Particulars	31-Mar-23		31-Mar-22	
	Number of shares	Amount	Number of shares	Amount
Xander Capital Management Pte Ltd., the holding company	14,72,40,866	1,47,24,08,660	14,72,40,866	1,47,24,08,660
Shares of Rs. 10 each fully paid.	17257703,7010			17,000,000,000,000
Particulars	31-Mar-	23	31-Mar-	22
	Number of Shares	% holding	Number of Shares	% holding

Number of Shares % holding Number of Shares % holding

Xander Capital Management Pte Ltd., the holding company 14,72,40,866 99.45% 14,72,40,866 99.45%

As per the record of the Company, including its register of shareholders / members regarding beneficial interest, the above shareholding represents both legal and beneficial ownership of shares.

The Company has not issued shares for consideration other than cash during the period of five years immediately preceding the reporting date.



a V

W

Notes to the standalone financial statements as at 31st March,2023

(All amounts are in Indian Rupees unless otherwise stated)

Note 21: Other equity

Particulars	As at 31 March 2023	As at 31 March 2022
Statutory reserve (As required by section 45-IC of the Reserve Bank of India Act, 1934)	80,21,41,501	79,10,63,501
Securities premium account	1,51,81,38,907	1,51,81,38,907
Retained earnings (surplus/deficit in profit & loss account)	15,12,07,319	54,02,11,316
Other Comprehensive Income	1,31,682	10,87,414
Employees Stock Option Plan (ESOP) Reserve	84,21,983	21,30,256
Total	2,48,00,41,392	2,85,26,31,394

#### Note 21.1: Nature and purpose of reserves

Statutory reserve: Statutory reserve represents appropriation of retained earning as per section 45 IC of the Reserve Bank Of India Act, 1934;

Securities premium reserve: Securities premium reserve is used to record the premium on issue of shares. The reserve can be utilised only for limited purposes such as issuance of bonus shares in accordance with the provisions of the Companies Act, 2013.

Retained earnings: Retained earnings represents surplus/accumulated earnings of the Company and are available for distribution to shareholders. The Company recognises any change on account of remeasurement of the net defined liability/(asset) which comprises of actuarial gains/losses in other comprehensive income which is considered as part of retained earnings.

Employees Stock Option Plan (ESOP) Reserve: The share-based payment reserve is used to recognise the value of equity-settled share-based payments provided to employees, including key management personnel, as part of their remuneration. Refer to Note 35 for further details of these plans.

Note 21.2: Other equity movement

Particulars	As at 31 March 2023	As at 31 March 2022
Statutory reserve (As required by section 45-IC of the Reserve Bank of India Act, 1934)		
Balance as at the beginning of the year	79,10,63,501	76,43,38,501
Additions during the year - Transfer from Surplus from Statement of Profit and Loss	1,10,78,000	2,67,25,000
Balance as at the end of the year	80,21,41,501	79,10,63,501
Securities premium account		
Balance as at the beginning of the year	1,51,81,38,907	1,51,81,38,907
Add: Premium on shares issued during the year	[], W.O.E.M. G.	12/25/20/20/20/20/20/20/20/20/20/20/20/20/20/
Balance as at the end of the year	1,51,81,38,907	1,51,81,38,907
Retained earnings (surplus/deficit in profit & loss account)	2003410000000	
Balance as at the beginning of the year	54,02,11,316	1,68,28,60,141
Add: Profit for the year	5,53,87,378	13,36,20,001
Less : Appropriations		
Transfer to Statutory Reserve	1,10,78,000	2,67,25,000
Dividend paid during the year	1 ODADO-OVE-CON	
- Dividend	43,33,13,375	1,24,95,43,826
Balance as at the end of the year	15,12,07,319	54,02,11,316
Other Comprehensive Income		
Belance as at the beginning of the year	10,87,414	20,97,294
Add: Movement during the year	0.0180048004	
Actuarial gain/(loss) on gratuity valuation	(9,55,732)	(10,09,880)
Balance as at the end of the year	1,31,682	10,87,414
Employees Stock Option Plan (ESOP) Reserve	2500000000	
Balance as at the beginning of the year	21,30,256	21,34,015
Add: Provision for the year	62,91,727	(3,759)
Balance as at the end of the year	84,21,983	21,30,256
Total	2,48,00,41,392	2,85,26,31,394







Notes to the standalone financial statements as at 31st March,2023 (All amounts are in Indian Rupees unless otherwise stated)		
Note 22: Interest income	Year ended	Year ended
Particulars	31 March 2023	31 March 2022
Interest income on financial assets measured at amortised cost	200 17380800 50000	9550-9350-955
Interest Income	41,31,65,264	53,88,77,370
Other interest income-unwinding of security deposit Interest on NPA	6,36,193	6,03,014
Total	41,38,01,457	2,10,23,823 56,05,04,207
20 AV 620 AV 62	12,000,02,107	Delegionise
Note 23: Other operating income	Year ended	Year ended
Particulars	31 March 2023	31 March 2022
Advisory Fees	-	3,75,00,000
Total		3,75,00,000
Note 24: Net gain on fair value changes		
Particulars	Year ended	Year ended
Acces where the company of the second	31 March 2023	31 March 2022
Net gain/ (loss) on financial instruments at fair value through profit or loss		
On investment portfolio - Mutual Funds		
- Other items	1,89,78,575	1,72,21,360
And the state of t	1,00,716,070	1,72,21,700
Fair Value changes:		
- Realised	1,89,78,575	1,72,21,360
- Unrealised	constraint Share	
	1,89,78,575	1,72,21,360
Total	1,89,78,575	1,72,21,360
Note 25: Other income	*CC3.003-0689555-4-	
THE CONTRACTOR OF THE CONTRACT	Year ended	Year ended
Particulars	31 March 2023	31 March 2022
Interest on fixed deposits	1,51,96,492	2,82,41,323
Other miscellaneous income	2,33,72,712	1,64,38,463
Total	3,85,69,204	4,46,79,786
Note 26: Finance cost	v	
Particulars.	Year ended 31 March 2023	Year ended 31 March 2022
Interest expense on financial liabilities measured at amortised cost	Ja march 2023	DI March 2022
Interest		
- On term loans from banks	*	1,63,98,337
- On cash credit from banks	35,35,031	1,52,80,500
- On non-convertible debentures	3,21,05,703	18,96,38,140
- On taxes	*	930
Other borrowing cost		
Other borrowing costs	5,90,416	13,69,313
Dank sharmer	3.02.005	4 42 903
Bank charges Interest on lease liability	2,03,003 33,00,209	5,13,702 46,21,753
and the state of t	33,00,209	40,21,733
Total	3,97,34,362	22,78,21,745





Note 27: Net loss on fair value changes		
Particulars	Year ended 31 March 2023	Year ended 31 March 2022
Net gain/ (loss) on financial instruments at fair value through profit or loss On investment portfolio - Other items	15,08,39,632	11,40,86,734
Fair Value changes: - Realised - Unrealised	(5,43,47,458) 20,51,87,090	11,40,86,734
Total	15,08,39,632	11,40,86,734
Note 28: Net loss on derecognition of financial instruments		
Particulars	Year ended 31 March 2023	Year ended 31 March 2022
Loss on assignment		16,87,89,081
Total	× 1	16,87,89,081
Note 29: Impairment of financial assets		
Particulars	Year ended 31 March 2023	Year ended 31 March 2022
Impairment on Financial instruments measured at Amortised cost Provision for expected credit losses Reversal of interest on Non Performing Asset	(92,52,325) 1,94,34,477	(31,16,23,187
Total	1,01,82,152	(31,16,23,187
Note 30: Employee benefit expenses		
Particulars	Year ended 31 March 2023	Year ended 31 March 2022
Salaries and wages Contributions to provident and other funds Employees stock option plan Gratuity Leave encashment expenses Staff welfare expenses	5,40,47,601 11,12,969 62,91,727 10,24,055 36,146 9,60,392 6,34,72,890	5,06,12,067 16,30,130 (3,759) 11,73,787 (4,92,980) 1,41,413 5,30,60,658
Note 31: Depreciation, amortization and impairment	0,54,72,070	3,20,904,630
Particulars	Year ended 31 March 2023	Year ended 31 March 2022
Depreciation of tangible and intangible assets	1,92,03,112	2,01,57,723
Depreciation of tangloic and mangiote assets		





## Xander Finance Private Limited Notes to the standalone financial statements as at 31st March,2023 (All amounts are in Indian Rupees unless otherwise stated)

Particulars	Year ended 31 March 2023	Year ended 31 March 2022	
Rates and taxes	2,79,045	6,27,035	
Rent	1,02,95,317	47,09,818	
Electricity	5,09,162	3,93,445	
Traveling and conveyance	69,71,731	21,99,049	
Communication	10,84,262	11,57,349	
Insurance	41,79,211	34,75,509	
Office maintenance	15,42,616	19,27,750	
Legal and professional fee	7,80,59,117	15,68,24,088	
Recruitment expense	2,72,500	7. 20 P. 20	
Loss on sale of property, plant and equipment	7,722	1,05,892	
Auditors' remuneration *	14,31,000	15,14,444	
Corporate social responsibility	64,36,531	1,08,06,335	
Miscellaneous expenses	53,05,899	1,21,76,330	
Total	11,63,74,113	19,59,17,044	

Particulars	Year ended 31 March 2023	Year ended 31 March 2022	
As auditors			
Audit fees	8,61,700	5,24,450	
Limited review	2,00,000	4,69,133	
Tax audit fees	1,71,000	1,50,000	
In other capacity	2000-2000-0	-0.0400.00-000	
Certification fees	1,98,300	2,80,500	
Reimbursement of expenses		90,361	
	14,31,000	15,14,444	

Details of CSR expenditure: Year ended Year ended **Particulars** 31 March 2023 31 March 2022 a) Amount required to be spent by the Company during the year
 b) Amount spent during the year 64,36,531 1,08,06,335 64,36,531 1,08,06,335 i) Construction/acquisition of any asset 64,36,531 1,08,06,335 ii) On purposes other than (i) above 1,08,06,335 Total 64,36,531





Xander Finance Private Limited

Notes to the standalose financial statements as at 31st March, 2023
(All amounts are in Indian Ropers unless otherwise stated)

#### Note 33: Income tax

The components of income tax expense for the year ended 31 Morch 2023 and 31 Morch 2022 are:

Particulars	Year ended 31 March 2023	Year ended 31 March 2022
Current tax	4,62,00,000	*
Adjustment in respect of current income tax of prior years		5
Deferred tax rotating to origination and revenue of temporary differences	(3,00,44,403)	5,80,75,554
Total tax charge	1,61,55,597	5,86,75,584

#### Reconciliation of the total tax charge:

The tax charge shown in the statement of profit and loss differs from the tax charge that would apply if all profits had been charged or corporate tax rate applicable in India. A reconciliation between the tax expense and the accounting profit multiplied by India's democraci tax rate for the year ended 31 March 2023 and 31 March 2023 is, as follows:

Particulars	Year coded 31 March 2023	Year ended 31 March 2022	
Accounting profit before tax	7,15,42,975	19,16,95,555	
Statutory income tax rate	25.17%	25.179	
Expected income tax expense	1,80,00,000	4,82,00,000	
Difference in tax rate due to:	579599775		
Effect of non-deductible expenses	16,00,000	27.00.000	
Effect of non taxable income	100000000000000000000000000000000000000	93713	
Others	(34,44,403);	71,75,554	
Total Tax capense	1,61,55,597	5,80,75,554	
Effective tax rate	22.58%	30.301	
	2,177		

Deferred tax.
The following table shows deferred tax recorded in the balance sheet and changes recorded in the Lecone tax expense:

Particulers	Deferred tax assets	Deferred tax liabilities	Income statement	OCI
SCALCONY-TO-	31-Mar-23	31-Mar-23	2022-23	2022-23
Depreciation	70.000.000	22,99,632	40,29,970	
Impairment allowance for financial assets	2,10,68,190	(2600)	(23,28,625)	20
Financial instruments measured at EIR	15,49,641	-27	(47.93.088)	CONTRACT OF
Remeijustement gain / (loss) on defined benefit plant	13,65,670	\$ P	1.56,094	3,21,438
Other Provisions	23,52,003		15.92.599	10.775 <u>2</u> 3
Other temporary differences	8,62,56,987	4.00,007	3,13,88,353	
Tetal	11,25,92,491	26,99,639	3.00.44.403	3.21.438

Particulars	Deferred tax assets	Deferred tax fioblisties	Income statement	OCI
CEOX/1900:	31-Mar-22	31-Mar-22	2021-22	2021-22
Depreciation		63,29,602	37,13,159	
Impairment allowance for financial assets	2,33,96,815	2000	(7.84.29.324)	25
Financial instruments measured at EIR	68,72,559	5,28,930	(67.23.397)	
Remosurement gain / (loss) on defined benefit plan	5,36,143	100	(3.40.595)	3,39,649
Other Provisions	11,31,399	98	(13,01,702)	377732
Other temporary differences	5,97,62,586	52,93,999	2.50.06.305	25
Fetal	9,14,79,502	1,21,52,491	(5,80,75,550)	3,39,649



Notes to the standalone financial statements as at 31st March,2023 (All amounts are in Indian Rupees unless otherwise stated)

#### Note 34: Earnings per share

Basic Earnings Per Share (EPS) is calculated by dividing the net profit for the year attributable to equity holders of Company by the weighted average number of equity shares outstanding during the year.

Diluted EPS is calculated by dividing the net profit attributable to equity holders of Company (after adjusting for interest on the convertible preference shares and interest on the convertible bond, in each case, net of tax) by the weighted average number of equity shares outstanding during the year plus the weighted average number of equity shares that would be issued on the conversion of all the dilutive potential ordinary shares into ordinary shares.

Particulars		Year ended 31 March 2023	Year ended 31 March 2022
Profit attributable to equity shareholders (A) Nominal value of equity share	Rupees Rs. / Share	5,53,87,378 10	13,36,20,001 10
Weighted average number of ordinary shares for basic earnings per share Opening Balance of equity shares (B1) Issued during the year (B2) Weighted average no. of equity shares issued during the year (B3) Total weighted no. of equity shares for basic EPS (B) = (B1+B3)	Nos Nos Nos Nos	14,80,50,216 - 14,80,50,216	14,80,50,216 14,80,50,216
Basic EPS (A/B)	Rs. / Share	0.37	6,90
Total weighted no. of equity shares for diluted EPS (C)	Nos	14,80,50,216	14,80,50,216
Diluted EPS (A/C)	Rs. / Share	0.37	0,90



10/

Ph.

Notes to the standalone financial statements as at 31st March,2023

(All amounts are in Indian Rupees unless otherwise stated)

#### Note 35: Employee Stock Option Plan (ESOP)

The Company provides share-based employee benefits to the employees of the Company. During the year ended March 31, 2023, an employee stock option plan (ESOP) was in existence. The relevant details of the scheme and the grant are as below.

The Board of Directors approved the Xander Finance Employee Incentive Scheme 2016 (the 'Scheme') for issue of stock units to the key employees and directors of the Company. According to the Scheme, the employees selected by the Administrator of the Scheme (as appointed by Board of Directors of the Company) from time to time will be entitled to stock units, subject to satisfaction of the prescribed vesting conditions, viz., continuing employment of at least 2 years. The contractual life (comprising the vesting period and the exercise period) of options granted is 3 years as per the Scheme. However, the Company estimates that based on current market conditions the stock units could be exercised at the end of 5 years by way of settlement in cash. The other relevant terms of the grant are as below:

Other relevant terms of the grant are as follows	Terms
Vesting period	3 years
Exercise period	After completion of the vesting period, currently estimated at 5 years *
Expected life	5 years
Exercise price	Nil

Out of the totoal 2,15,056 outstanding options, 24.12% were exercised on May 31, 2023 at weighted average fair price Rs.39.16 (including Rs. 21 per share being the buy-back price).

#### The details of the Scheme are summarized below:

Particulars	31-Mar-23	31-Mar-22	
Date of grant			
Date of Board / Nomination & Remuneration committee approval	-		
Number of Options granted			

Particulars	31-Ma	31-Mar-22		
	Average exercise price	Number of options	Average exercise price	Number of options
Options outstanding at the beginning of the year	40.57	2,19,787	40.29	2,73,305
Granted during the year	1000	5000		
Forfeited during the year	NA NA	4,731	NA	53,518
Exercised during the year	S2 1	(A)		25
Expired during the year	PS070	200002000	2000	101747.797
Outstanding at the end of the year	39.16	2,15,056	40,57	2,19,787
Exercisable at the end of the year			7	3.45



9/ (V

W.

Notes to the standalone financial statements as at 31st March,2023

(All amounts are in Indian Rupees unless otherwise stated)

#### Note 36: Transfer of financial assets

There has not been any transfer of financial assets during the current reporting year. During the previous reporting year for FY 2021-22, the Company has transferred two loan accounts to an Asset Reconstruction Company (ARC) on a without recourse basis. Both the loans were secured and were classified as credit impaired on the date of assignment. The Company has received the entire purchase consideration in cash from the ARC and has subscribed to the Security Receipts to the extent of 85%.

In view of the above, the Company has substantially retained all the risks and rewards of the ownership to the extent of 85% of the loans sold to the ARC and thereby does not meet the derecognition criteria as set out in Ind AS 109. However for balance 15% of the loans transferred against cash, derecognition criteria as set out in Ind AS 109 has been met.

Since the loans and advances have been transferred and the new asset (in the form of Security Receipts) having substantially different characteristics have been acquired, the Company has derecognised the loans and recognised the modified assets i.e. Security Receipts under "Investments".

The modified asset i.e. Security Receipts are classified at "Fair Value Through Profit & Loss" (FVTPL) by the Company as the contractual cash flows of the Security Receipts do not represent for Solely for Principal and Interest (SPPI) on amount outstanding under the basic lending arrangement.

The following table provides a summary of financial assets that have been transferred:

Particulars	31-Mar-23	31-Mar-22
Carrying amount of transferred assets measured at amortised cost	(J#1)	90,17,63,922
Fair value of modified assets		58,97,41,928

The Company has not transferred any assets that are derecognised in their entirety where the Company continues to have continuing involvement.



o Wy

Notes to the standalone financial statements as at 31st March,2023 (All amounts are in Indian Rupees unless otherwise stated)

#### Note 37: Retirement benefit plan

#### Defined contribution plan

In accordance with the Indian regulations, employees of the Company are entitled to receive benefits under the provident fund, a defined contribution plan, in which, both the employee and the Company contribute monthly at a determined rate. These contributions are made to a recognised provident fund. The employee contributes 12% of his/her basic salary and the Company contributes an equal amount. The Company recognised Rs.11,12,969 (Previous year Rs.16,30,130) for Provident Fund contribution in the Statement of Profit and Loss.


#### Defined benefit plan

The Company has a non-contributory unfunded defined benefit gratuity plan, under which every employee who has completed at least five years of service gets a gratuity on departure at 15 days of last drawn basic salary for each completed year of service.

Based on Ind AS 19 "Employee Benefits" notified under Section 133 of the Companies Act 2013, read together with paragraph 7 of the Companies (Accounts) Rules, 2014 and the Companies (Accounting Standards) Amendment Rules 2016, the following disclosures have been made as required by the standard:

A. Amount recognised in the balance sheet	31-Mar-23	31-Mar-22
Present value of defined benefit obligation	54,26,216	35,28,837
Fair value of plan assets		
Asset/(liability) recognized in the balance sheet	54,26,216	35,28,837
B. Change in projected benefit obligation	31-Mar-23	31-Mar-22
Opening defined benefit obligation	35,28,837	82,07,910
Current service cost	7,94,498	8,71,126
Interest cost	2,29,557	3,02,661
Past Service Cost	5747557	
Benefits paid	(4,03,846)	(72,02,389.00)
Actuarial loss / (gain) on obligation	12,77,170	13,49,529
Closing defined benefit obligation	54,26,216	35,28,837
C. Change in plan assets	31-Mar-23	31-Mar-22
Opening fair value of plan assets		- 4
Return on plan assets	930	63
Actuarial gain/(loss)		-
Benefits paid	vocalistic.	Manager 200
Employer direct benefit payments	4,03,846	72,02,389
Benefit payments from employer	(4,03,846)	(72,02,389)
Closing fair value of plan assets		
D. Amount recognised in the statement of profit and loss	31-Mar-23	31-Mar-22
Current service cost	7,94,498	8,71,126
Interest cost on benefit obligation	2,29,557	3,02,661
Past Service Cost	7.*	





Xander Finance Private Limited				
Notes to the standalone financial statements as at 31st March, 202	3			
(All amounts are in Indian Rupees unless otherwise stated)				
E. Amount recognised in other comprehensive income			31-Mar-23	31-Mar-22
Actuarial (gains)/losses			37 3741 W	DI-HIMF-EE
- Effect of changes in demographic assumptions		11		
Effect of changes in financial assumptions		14,20,560	(72,155)	
Effect of experience adjustments		(1,43,390)	14,21,684.00	
Total remeasurements included in other comprehensive income			12,77,170	13,49,529
F. Expected cash flows for following year Expected contributions / Additional Provision Next Year			31-Mar-23	31-Mar-22
Expected contributions / Additional Provision Next Year  Expected total benefit payments			7,94,498	8,71,126
Year 1			3,39,418	3,26,650
Year 2		- 1	3,82,398	3,36,645
Year 3			3,78,475	3,24,576
Year 4		11	4,28,017	3,41,870
Year 5			4,59,792	3,26,037
Next 5 years			22,47,925	14,17,799
G. Assumptions used	=		31-Mar-23	31-Mar-22
Discount rate			7.17%	51-Mar-22 6.90%
Attrition rate			10%	10%
Expected rate of return on assets			NA	NA
			3.5	
H. Sensitivity Analysis	31-Mar-	23	31-Mar	-22
	Increase	Decrease	Increase	Decrease
Discount rate (1% movement)	49,50,920	59,78,481	32,71,141	38,24,352
Salary increase rate (1% movement)	59,35,546	49,77,902	38,06,145	32,82,306
Attrition rate (1% movement)	52,93,686	55,74,112	35,32,317	35,22,866



a

Wa

Xander Finance Private Limited
Notes to the standalone financial statements as at 31st March, 2023
(All amounts are in Indian Rupees unless otherwise stated)

# Note 38: Maturity analysis of assets and liabilities

The table below shows an analysis of assets and liabilities analysed according to when they are expected to be recovered or settled. With regard to loans and advances to customers, the Company uses the same basis of expected repayment behaviour as used for estimating the Expected interest rate (EIR). Issued debt reflect the contractual coupon amortisations.

Particulars		31-Mar-23		100	31-Mar-22	
CHICAGAIS	Within 12 months	After 12 months	Total	Within 12 months	After 12 months	Total
Assets Financial assets Cash and cash conivolents	708 91 09 02	V.	70 60 16 807	313 62 53 53		3463.72.516
Bank balance other than cash and cash equivalents	19,35,05,964	10.00,16,644	29,35,22,608	9,43,61,797	è	9,43,61,797
Loans	54,53,24,220	20,85,84,264	75.39.08.484	1,33,38,15,655	1.16.00.62,780	2,49,38,78,435
Investments	96,97,88,755	54,33,45,984	1,51,31,34,739	21,00,00,000	1,77,47,41,928	1.98,47,41,928
Other financial assets	95,09,269	1,08,27,804	2,03,37,073	4,56,42,058	1,02,85,352	5,59,27,410
Non-financial Assets						
Current tax assets (net)	9	22,26,05,873	22,26,05,873	•	22,04,98,011	22,04,98,011
Deferred tax assets (net)	0	10,98,92,852	10,98,92,852		7,95,27,011	7,95,27,011
Property, plant and equipment		2,85,08,961	2,85,08,961		4,72,36,661	4,72,36,661
Other intangible assets	100000000000000000000000000000000000000	5,95,245	5,95,245	400	2,24,975	2,24,975
Other non financial assets	27,82,88,979	834	27,82,89,813	5,24,38,961	32,33,31,765	37,57,70,726
Total assets	2,79,33,33,994	1,22,43,78,461	4,01,77,12,455	2,08,26,30,987	3,61,59,08,483	5,69,85,39,470
Liabilities Financial liabilities						
1 race payables (i) total outstanding dues of creditors	1,37,77,270	9	1.37,77,270	38,31,640	•	38.31.640
other than micro enterprises and small		8			Œ.	
cnterprises					S0000000000000000000000000000000000000	No. of the Control of
Debt Securities	**	350		5,41,53,150	74,98,85,664	80,40,38,814
Borrowings (other than debt securities)		(2.00 m) (1.00 m)		49,90,42,066		49,90,42,066
Other Financial habilities	2,09,24,013	1,06,00,374	3,15,24,387	1,93,26,139	3,00,66,300	4,93,92,439
Non-financial liabilities		8 9 9				
Current tax lightlities (net)		16,62,520	16,62,520	76	7,24,674	7,24,674
Provisions	12,39,938	51,09,506	63,49,444	35,28,837	8,87,082	44,15,919
Other non-financial/liabilities	38,55,282		38,55,282	35,43,111	4,17,253	39,60,364
Total Babilities	3,97,96,503	1,73,72,400	5,71,68,903	58,34,24,943	78,19,80,973	1,36,54,05,916
Net _ / Net	2,75,35,37,491	1,20,70,06,061	3,96,05,43,552	1,49,92,06,044	2.83.39.27.510	4 33 31 33 554

J Wy

New Delhi

Notes to the standalone financial statements as at 31st March,2023 (All amounts are in Indian Rupees unless otherwise stated)

# Note 39: Change in liabilities arising from financing activities

# Changes in liabilities arising from financing activities

Particulars	As at 31 March, 2022	Cash Flows	Other	As at 31 March 2023
Debt Securities	80,40,38,814	(75,00,00,000)	(5,40,38,814)	
Borrowings other than debt securities	49,90,42,066	(49,91,66,613)	1,24,547	12
Total	1,30,30,80,879	(1,24,91,66,613)	(5,39,14,267)	

Particulars	As at 31 March, 2021	Cash Flows	Other	As at 31 March 2022
Debt Securities	2,65,05,06,270	(1,00,00,00,000)	(84,64,67,456)	80,40,38,814
Borrowings other than debt securities	57,11,14,469	(4,41,37,06,711)	4,34,16,34,308	49,90,42,066
Total	3,22,16,20,738	(5,41,37,06,711)	3,49,51,66,852	1,30,30,80,879







Notes to the standalone financial statements as at 31st March,2023 (All amounts are in Indian Rupees unless otherwise stated)

# Note 40: Contingent liabilities, commitments

# (A) Contingent Liabilities

Particulars	As at 31 March 2023	As at 31 March 2022
Contingent Liabilities		
- Income tax matter in dispute	2,65,31,683	1,69,90,203
- Service tax matter in dispute	24,37,200	23,63,500
- GST matter in dispute	41,40,408	
- 240	3,31,09,291	1,93,53,703

The Company does not expect any significant liabilities to materialise

# (B) Commitments

- Estimated amount of contracts (net of advance) remaining to be executed on capital account and not provided for as at 31 March 2023 is Rs. Nil (31 March 2022; Rs. Nil).
- Other commitments pertaining to undrawn committed credits as at
- 31 March 2023 is Rs. Nil (31 March, 2022 : Rs. Nil)





Xunder Pleanex Private Lieuted Notes to the standalone Enancial statements so at 33ct March, 2023 (All amounts are in Indian Rupees unless otherwise stated)

#### Note 41: Related party disclassive

#### e) List of related parties

Holding Company

Xander Creital Management Pte Limited, Singapore (the Holding Company, formerly lapses) or "Xander Creita Pte Lindard")

Company where the directors have significant influence Xander Advison (India) Private Limited Xander Ventures India Private Limited Virtuous Retail Property Services LLP VR Dubbles Private Limited

Subsidiery Centestry Balestier Ventares Private Limited (fermerly brown as Yaq Home Finance Private Limited)

Key tamagerial personnel during the year:
Mr. Bohan Sibri. Chairman and Director
Mr. Amar Momai, Managing Director and CEO (stil April 97, 2021)
Mr. Rayah Jayi, Independent Director
Mr. Tariq Chinov, Nos Escontive Director
Mr. Vanna Gocinelli. Escontive Director
Mr. Vanna Gocinelli. Escontive Director
Ms. Himil Shah, Company Socretary (stil October 22, 2022)
Ms. Purrana Palivol, Company Socretary (stil October 23, 2023)
Ms. Mansi Gunilli, Company Socretary (stil. April 28, 2023)

#### ló. Transcrieus with related parties

Durfordein

Personal	34-Mar-23	31-Mar-22
Holding congany	7/3/22/200	The second
Permint of interior dividend	43,09,44,567	124,27,12.59
Subsidiary Commeny		
Receipt of dividend income	(1.60.83.000)	3.2
Newton of democrat process	(1,50,50,000)	
Company where the directors have significant influence		
Xander Advisors (India) Private Limited		
Cost insurred towards reindoursement of rest expenses	¥8	14,96,679
Cost incurred (recovered) towards reinstrumenest of administrative expenses	(27,14,000)	22,108
Xpande Ventures India Private Limited		
Cost incurred towards rest exactsion	8,73,684	10.37.808
Cost incurred towards administrative expenses	2,346	10000,000
	(22.77)	
Virtuma Retail Property Services LLP		
Recovery of selectronomical of sont expenses	(1,52,27,390)	
Receivery of reimbarsoment of administrative expenses	(3,14,360)	52.0
VR Dakchie Private Limited		
Cast incurred sowards rest expenses	5,43,894	330
Key Massacrist Personnel		
Remananties to Key Managerial Personnel during the year*		
Mr. Roban Sikri		
Parament of interior dividend	11,45,531	32,97,593
Mr. Amur Merani		
- Salaries & wages	92	65,45,814
- Post oracles months		46,54,078
Mr. Rainth Joyi		
- String flux	14.00.000	16,00,00
- Consultance Fees	11,00,000	10,08,30
THE PERSON NAMED IN COLUMN TO SERVICE AND ADDRESS OF THE PERSON NAMED IN COLUMN TO SE	11,000	10,000,000
Mr. Turiq Chinay		
- Consultance Foon	4,40,000	17,00,00
- Rolmburgoments	1,29,816	2,48,496
Mr. Varue Copingth	especial and	
- Salanes & wares	87,95,069	74,78,40
- Port croplayment handite	21,600	21,60
Ms. Hirel State	AC00225	
- Salamo & vauco	6.43.004	13,12,496
- Post coupleyment benefits	6,43,504	11,12,499
Ms. Parnisse Palistal		
- Salarica & wages	2,52,800	
- Fort employment honefits	7,200	

<sup>\*</sup> Provision for gratisty and leave excustment is made for the Company as a whole and the amounts pertaining to the key managerial personnel is not specifically identified and hence not included above.

### c) Balance with related parties

Perioden	31-Mar-23	31-Mar-22
Subsidiary company	0.0000000000000000000000000000000000000	West States
Investment in subsidiary	12.60,00,900	12,00,00,00
Company where the directors have significant influence		
Xander Advisors (India) Private Limited	(29,31,120)	14,27,26





Notes to the standalone financial statements as at 31st March,2023 (All amounts are in Indian Rupees unless otherwise stated)

### Note 42: Capital

### Capital Management

The primary objectives of the Company's capital management policy are to ensure that the Company complies with externally imposed capital requirements and maintains strong credit ratings and healthy capital ratios in order to support its business and to maximise shareholder value.

The Company manages its capital structure and makes adjustments to it according to changes in economic conditions and the risk characteristics of its activities. In order to maintain or adjust the capital structure, the Company may adjust the amount of dividend payment to shareholders, return capital to shareholders or issue capital securities. No changes have been made to the objectives, policies and processes from the previous years. However, they are under constant review by the Board.

For details about Capital Risk Adequacy Ratio (CRAR) of the Company as required to be disclosed under RBI Master Directions - Refer Note 47 (a)

#### Note 43: Events after reporting date

There have been no events after the reporting date that require disclosure in these financial statements.

New Path

e of w

Notes to the standalone financial statements as at 31st March,2023 (All amounts are in Indian Rupees unless otherwise stated)

Note 44: Leases

Company as a Lessee

The Company has leased premises for a period of 5 years which has been recognised as a "Right to Use" Asset.

Set out below are the carrying amounts of right-to-use assets recognised and the movements during the period:

Particulars	Buildings (leased)	Total
As at March 31, 2022	4,21,03,644	4,21,03,644
Addition		-
Depreciation	1,68,41,457	1,68,41,457
As at March 31, 2023	2,52,62,187	2,52,62,187

Set out below are the carrying amounts of lease liabilities and the movements during the period:

Particulars	As at March 31, 2023	As at March 31, 2022
Opening Balance	4,71,03,315	6,19,43,021
Addition	7-0	
Accretion of interest	33,00,209	46,21,753
Payments	2,03,37,225	1,94,61,459
Closing Balance	3,00,66,299	4,71,03,315

The Maturity analysis of contractual undiscounted cash flow is as under:

	A	at March 31, 2023		As	at March 31, 2022	
Particulars	Within 12 months	After 12 months	Total	Within 12 months	After 12 months	Total
Undiscounted cash flow	2,12,52,402	1,08,60,030	3,21,12,432	2,03,37,225	3.21,12,432	5,24,49,657

The following are the amounts recognised in statement of profit or loss:

Particulars	As at March 31, 2023	As at March 31, 2022
Depecciation expense of right-of-use assets	1,68,41,457	1,68,41,457
Interest expense on lease liabilities	33,00,209	46,21,753
Total amount recognised in profit or loss	2,01,41,666	2,14,63,211





Nameler Platence Private Limited
Notes to the standarders framedial statements as at 31st March 2003
[All assemble are in Indian Repers safets otherwise stated)

Note 45: Fair value missorieme

45.1 Valuation principle

For value is the point that you are not could be mainted to while a series or paid to therefor a blooding in an orderly transaction to the principal for mainting for mainting the mainting because it where the principal for the principal extransaction or the principal extransacti

45.2 Pair value bisrarchy of assets and Babilisies

hot AS 197. Thereof interpret - Declarate Application of the ruberton method of famous instruments measured in the rube in the later of State, strain absorbing prints in the famous of the ruberton of the famous method and a state method to the famous of the famous of

Level 1: Level 1 bicrurity includes financial instruments messured using quonel prints.

Level 2. The first volue of framework that are not unded in an active conduct is determined using voluntion techniques which miscoragis material dates and place headed reference on weigh, specific estimates. If all significant layers required to fine

Level 3. If one or more of the significant impact is not haved on observable parties that, the internament is included in level 3. This is the case for Security Stepages included in level 3.

The following table stows as malysis of financial instruments recorded at far value by level of the faz value horanchy.

21 March 2023		686		
Assets excessed at fair value	Lengt	Lord-2	Lend-3	Total
Investments Security Receipts			1393138739	1393134339
Asset acquired in satisfaction of basis	53			
Quoted equity shares				
Total financial assets measured at fair value	100		139,34,759	1,39,31,34,139
39 March 2022	W 100 00 100 W	ALCOHOL: MA		
Assetz measured at fair value	Lend-1	Levels	Level-3	Tetal
Investments Security Recepts	36		1,85,47,41,938	1,86,47,41,928
Total functions assets measured at fair value			B00 07 17 00 1	1,86,47,41,938

**63 Valuation techniques** 

File vehicles has been carbol out using decounced cash flow method. Cash flows have been proposed based so the malicalizate from sederifying assess Security Receipts

45.4 Novements in Level 3 fearetist instruments measured at fair-value

The following tables show a monthly to general and stocking secured of Level 3 financial mosts and inholisms which are noted to the case of the Level 2 cours when the secure of Level 3 financial mosts and inholisms which in the case of the case o

The following tables show the reconstitution of the opening and classing amounts of Lord 3 financial assets and liabilities necessarid at the value.

CE-SHOPLE	As et l'Après 3622.	Purhee	Nets	Insules into Level 3	Transfers from Level 3	Ar 31 March 2823	Unrealised gains and Gassest related to halacters hold at the and of the serving
Security Recipies	2,02,55,28,662		32,07,67,556	902	334	1,70,47,51,306	(3),16,36,367
Total	1,01,95,29,662	100	35,07,67,556			1,70,47,61,006	C31.16.16.16.7

The Oklawing tables show the presentiation of the opening and desiring arteents of Level 3 fermionis assess and liabilities researed at fair value.

Transfers into Transfers from An 36 March 2013 Unrealing Lored States Land 3 La							1	
62,9134,602	SI-MAN-23	Asset I Nard PRES	Purchase	E C	Transfers into Level 3	Transfers from Level 3		Unrealised gains and Joses related to hallastes held at the end of the nerited
	Displacements Spiritual Response About excess the spiritual of these Quants experit these	1,80,85,90	62,91,24,662	1,38,44,543		59	1,00,85,08,00,0	(DKDMC003d)
	trial ( / / / / / / / / / / / / / / / / / /	[4],63,44,543	62,30,28,662	13844343	300		2,02,55,28,662	116,02,86,034

Exader Finance Private (Justice)
Motor to the standations dissocial statements as at 21st March, 2023
(AE assessed are in Indian Region enten otherwise stated)

ELS Secultivity of fair value measurements to changes in another value market data

e information about the significant sandservable agents used in local 3 flat value assumpments in summerised before

	20-0	ar-23	31-8	lar-22
040-9240	Favourable changes	Unferographic changes	Ferregrable changes	Colorourable charges
Security Bassipia Sessitivity to movement in nignificant unobservable imputs i.e. notice lung, castificas				
incircum by 20% decrease by 20%	416,196,277	(435,190,277)	596,382,166	(504,382,166

#### 45.6 Fair value of financial instruments not scenared at fair value.

Set out below is a companion, by state, of the complay recomb and the value of the Company's financial automates that are not carried at fair value in the financial statements (beneficiary accounted at the cost in accordance with led AS 17 "Separate Pinancial Statements"). This value does not include the fair values of non-financial assets and non-financial behildren.

51-Mar-23			Fair Yat	Ser.	
	National execut.	Janu-I	Limit-2	Lend-3	Total
Financial assets Cash and cash equivalents their behave other than cash and cash equivalents (asset) (commons in Subsidiaries Third financial assets	796,916,907 200,532,608 793,300,408 120,000,000 30,337,077 1,000,000	790,916,807 395,522,608 120,000,000 20,337,673 1,230,776,608	875,445,500 873,445,500		794,914,807 293,522,808 872,443,510 120,000,000 20,313,939 2,180,218,999
Plenackel Behilliter: Trade Payables Other Payables   Behillites Testal Bassella Bakillites	11,777,216 21,534,387 45,864,677	13,717,216 31,534,387 45,381,657	- 3	- 5	13,777,276 31,514,36 45,001,60
Off Solves dust Jones Other commissiones Telal off Jediner short Hope			- 2		

31-36e-22	(\$4,600 (GC-)GE-)	7.055	Fair Val	Set .	10000
No.	National assessed	Level-1	Level-2	Lenel-3	Total
Financial assets:					
Cuth and costs equivelents	146,172,516	346,372,516	68	-0.0	745,512,316
Bank balance other than cash and cash equivalents	\$4,761,797	94,364,760		-	54,361,797
Louis	2,485,818,435	0.0000000000000000000000000000000000000	2,603,800,696		7/49,800,0%
Investment in Scholdlecker	120,000,000	120,000,000	200,000,000	165-7	120,000,000
Other Francial argets	55,927,410	\$5,927,416	- v	- 33	35,927,410
Total Susseial assets	3,110,510,159	636,661,724	2,603,890,486		3,339,462,219
Florancial liebilities:		- 100 and 100	5440646		
Tande Payables	3,831,640	3,031,640	55000000	797	3,831,648
Debt securities	804,038,814	5-2500500	804,624,499	- 60	904,634,609
Horrowings (other than dole security)	499,042,066	499,042,066	2000	3.5	499,042,066
Other Financial Infollation	49,352,435	49,392,439		40.	49,352,435
Total Saussial Babilities	1,364,384,383	552,266,145	\$94,624,409	1.00	1,356,890,554
Of hibrar sheet items	· ·	60	(+)	4.1	-
Other conunitments		20	220	90	40
Total off-balance sheet items		400			100

#### 45.7 Valuation methodologies of financial instruments not measured at fair value

Below to the methodologies and transpations used to determine this volume for the above fluoresis intercentate which are not mentioned and resonanced at this volum in the Compuny's fluoresis instruments. These for volume was calculated for disclosure purposes only. The below methodologies and commissions relate only to the instruments in the observe tables and, so meh, may differ from the techniques and assumptions applicated above.

For financial assets and financial fashibites that have a short term matching (free than tender months), the converse, reducts not of impairment, and a reasonable approximation of their fair value. Such indexesses maked used and believed, sinds received fair, believed without a question materialy. Such assesses have been classified as Level 1 on the beats that on adjustments have been reade to the believed in the believed to the believed to the best final or adjustments have been reade to the believed to the beats final or adjustments have been reade to the believed to the beats final or adjustments have been reade to the believed to the best final or adjustments have been readed to the best final or adjustments have been readed to the best final or adjustments have been readed to the best final or adjustments have been readed to the best final or adjustments have been readed to the best final or adjustments have been readed to the best final or adjustments have been readed to the best final or adjustments have been readed to the best final or adjustments have been readed to the best final or adjustments have been readed to the best final or adjustments have been readed to the best final or adjustments have been readed to the best final or adjustments have been readed to the best final or adjustments have been readed to the best final or adjustment or

Executant shrapes is customers. The fair values of loom and exercisis an estimated by discounted cash liew models.

Debt securities and honowings
The July value of debt securities and honowings are based on discounted each flows using a caresic bettering rate.





Xurder Florence Debrote Limited

V. v. 10. the standalone financial electrowests as at 21st March, 1813 serdakon Financia are in Indian Hap

#### in the Rick consequences

#### 6.1 Introduction and Risk Profile

The objective of risk management is not to problek to growns risk taking activity, but to consor that the risks are consorably taken with full knowledge, since purpose and malesterings or that they one be extigated. It also pervenis the Congress, the side of the consorable forms are side of the restorably demany in a congressive period. It also pervenis the consorable forms are side of the consorable forms and consorable forms are side of the consorable forms and consorable forms are side of the consorable forms are side forms or the consorable forms are side of the consorable forms are side forms or the consorable forms are side for the consorable forms. As the complexity and under all the consorable forms are side forms or the consorable forms are side for the consorable forms.

The Board of Discount are convenible for the average and approach and for approving the sist management extrages and principles. The Deard has constituted the Rich Mesagement Committee (BMC) wheels no responsible the constitute of SMC should member by the signality, monitor and moneum the sist profile of the Company uniting from its hadron nativeles. RMC should member by the signality, monitor and moneum the sist profile of the Company uniting from its hadron nativeles. RMC should member by the signality of six and procedure, approve the structure of the models that are used for providing craft, evidencing the risk understoned and procedure, approve the structure of the models that are used for providing craft, evidencing the risk understoned and evidence are development taken place as the searches and election of the Company uniting from the search and of the company of the search and the sea

Encourageous active who a number of commorphism we engaged in similar business activities, or activities in the same prographical regime, or larve standar accounts that are their shelloy to must consecute shelperious to be similarly adenges as moreous, publicated or other conditions.

In order to reved convenies conventations of risk, the Company's politions and procedures include specific guidelines to finus as spreading, to lineling possible serges of the states with a cap on mentional lines of expension for a state and also far as administrated bosonium.

#### 46.2 Credit Nitt.

Credit Side to the potential that a homosynthocomine party fails to make the obligations on pre-agened home. The objection of uncid minimum management is to minimum for make and management for Computery's risk educated rate of return by assuming an automizing divide exposure rotate the acceptable pastenature. The interest rate changed to the between would be a function of rate perceived, sont of Funda, margin, competitive fusion, presental minimum rate changed to the between would be a function of rate perceived, sont of Funda, margin, competitive fusion, presental minimum rate changed to the between would be a function of rate perceived, sont of Funda, margin, competitive fusion, presental minimum rate changed to the between would be a function of rate perceived.

Fig. 1 Stangement of virtualities
Credit risk contents of primarily true compresses, a.e. quantity of fails, which is the sustaining bear behaves as no the date of default and the quality of risk, i.e., the serveity of loss defauld by help possibility of default as realized toold be pasted of the credit in the event of default. Thus, credit risk is a constituted retrievant of the possibility of default as realized explained to the credit of the credit in the credit in the credit in the credit in the credit of the credit in the credit is not an about previous and the beautiful contents and interest and industrial information, sales and collections. The Company also behaviors and contents the description of the credit in the credit interests and interests and interests and interests and interests and interests.

The Company adheres to high mandaria of credit risk management and mitigation. The limiting proposals are mitigated to enveronment of promoters, group-fluorists interests and interests and interests and interests.

45.3.1 Write off pulley
To case of Guancial assets recovery in supprissible, the Desert of Directors or a Desert constituted Committee i.e. the Credit Committee takes the decision for generally write-offs. Instally these are only technical write-offs and the losses are mention and followed up for recovery by all inguisment content. Financial counts are recition off completely only other Guan is un-loop of recovery after the Company evaluate adding transfer grown of recovery and the Company is its judgment field that as further

66.2.3.3 Stagling of Assets Based on the days past don status for each least and marrows to considerable from well be uninquested into Stage 1, Stage 2 and Stage 3 as described below:

cass whore there has not been a significant increase in confir risk stock install recognition or that her low excit, risk at the expenting date and that are not confit impaired upon origination are classified under this rings. The Complete shall if exactly advenues and advances up to 1 second definal mode this sampley. Stage I increasion advenues and advances up to 1 second definal mode this sampley. Stage I increasion advenues the condition of the four improved, and the loan has been reclassified from Stage I.

All regarders where there has been a regularized moreous in credit risk steam initial recognition but are not credit impaired an also affect date (this stage, 20 days past that is consistent as significant increase in credit risk. The Company shall almostly all advances between i - 3 statestic delical codes this sategory. Also, the advances when there has been a sating development by multiple position states initial recognition and the account above signs of overs, such exposures shall also be releasabled under the like and the sate of the

Stage 3
All expenses exceeded as sendis propried when one or more couple that have a determinal angual on the actionstal financeals false of that accordance to consumal an accordance to the stage. For expensions that have become small angularist, a Edition DCL in recognized and industrial accordance to calculated by applying the effective interest seas to the numerical cost (set of processes) refer then the grant starting amount. The Company shall absorb all reserves exceeding 8 member defined under this exceptance.

#### rement of Experied Cordii Lours (ECL) 0.233 Mes

As per Para 5.1.17 of Itad A5 100, the Cumpany should measure expected cools better of a financial instrument in a way that reflects an unbiased and probability-scripted amount that in determined by evaluating a range of provide evicoses; the in-value of money, and reasonable and supportable information that is resoluted.

Based on above, ECC on Advances (Funded portion) has been computed in the following masser: ECL = FAD + FD + LGO

#### (II) Exposure et Befeul: (EAD)

The exposure of default (EAS) represents the great varying execute of the factorial meticunists religion to the important religions, addition, additionally to income the exposure which exposure default and potential early represent too.

# (I) Predictability of Default (PD)

It is as estimate with Epithood of delact own a given time laction. As per Fran B5.5.5 (of led A5 10), as unity may use various contain of data, that may be both internal (unity-specific) and octornal. Possible data recover include internal histories until line reportance, internal nating, a model from reportance of other reliables and relations, and delaction. Estimate that have me, as insufficient, internal nating, specific data may may per group imperious for the interportable foreign internal containing at the FD, the Company also ensure that the factor is made to remark the resonant to a consumity extent. Advanced retorn, its Medicaning at the FD, the Company also ensure that the factor is made to remark the resonant to a consumity extent. Advanced retorn, wherever extent. Single 1 is used of specific and remark the resonant and the resonant application of the resonant and the resonant and the resonant application of the resonant and the resonant and the resonant applications of the resonant and the resonant and the resonant applications of the resonant and the resonant an Stage 1. In ourse of assets where there is 'n signific PD of 100% has been applied.

#### (D) Less Given Debrait (LGB)

LED is an estimate of the law unising in ones where a default occur. It is board on the difference between the contracted cash flower day and those that the Company would expect to receive, including from the restriction of any sweeting

#### 45.2.4 Analysis of risk concentrates

Particular	At all Shat March 2023	Ar et 3t Manh 2013
Cash and raid: enginelesis	75.69,16,807	34,63,72,516
lists behave other than outs and each exceptions	29,35,32,606	3.43.81.797
Later Control of the	75,37,08,484	2,49,39,76,415
Description 1	1.51.31.34.739	£98,47,41,938
Other Financial assets	2,41,42,011	5,59,25,610
Total	3.37.38.18.711	4 97 52 30 686







Notes to the standatione financial statements as at 31st March,2023 (All amounts are in Indian Rupees unless otherwise stated)

Credit quality of assets
The table below shows the credit quality and the maximum exposure to credit risk based on the Company's internal credit rating system and year-end stage classification. The amounts presented are gross of impainment allowances.

		31-Mar-23	F-23		8	31-Mar-22	-22	
	Stage 1	Stage 2	Stage 3	Total	Stage 1	Stage 2	Stage 3	Total
Insernal rating grade								
Performing								
High grade (0 DPD)	22	8	8,20,75,457	8,20,75,457	65,85,55,275	19,36,61,336	(6)	\$5,22,16,611
Standard grade (1-30 DPD)	48,71,03,590			48,71,03,590	1,23,51,79,158		*	1,23,51,79,158
Sub-standard grade (31-60)		3		1000		32,59,27,108		32,59,27,108
Past due but not impaired (61-90)	200	36	•	30	3			
Nea- performing Individually impaired		6 3	26,84,39,665	26,84,39,665	5 6		17,35,18,111	17,35,18,111
Total	48,71,63,590	-	35.05,15,122	83,76,18,712	1,89,37,34,433	51,95,88,444	17,35,18,111	2,58,68,40,988

An analysis of changes in the gross carrying amount and the corresponding ECL allowances is as follows:

		Year ended March 31, 2023	rch 31, 2023			Year ended March 31, 2023	ch 31, 2022	
	Stage 1	Stage 2	Stage 3	Total	Stage 1	Stage 2	Stage 3	Total
Gross carrying amount opening balance	1,89,37,34,433	51,95,88,444	17,35,18,111	2,58,68,40,988	3,02,16,34,333	2,13,43,80,099	1.	5,15,60,14,432
New assets originated or purchased (net)	•				11,59,569	92,21,198		1,03,80,767
Assets derecognised or repaid (net) (excluding write offs)	(1,61,98,40,772)		(12,93,81,505)	(1,74,92,22,277)	(1,44,07,32,252)	(1,13,88,21,959)		(2,57,95,54,211)
Transfers to Stude 1	51,95,88,444	(51,95,88,444)			64,95,66,710	(64,93,66,710)	•	
Transfers to State 2	#)	* CONTROL *		-1	(32,59,27,109)	32,59,27,109	*	V
Transfers to Stage 3	(30,63,78,516)		30,63,78,516	-	(1,19,66,818)	(16,15,51,293)	17,35,18,111	96
Amounts written off			10	100			*	34
Gross carrying amount closing balance	48,71,03,590	8.	35,05,15,122	83,76,18,712	1,89,37,34,433	51,95,88,444	17,35,18,111	2,58,68,40,988

Reconciliation of ECL balance is given below:

		Year ended March 31, 20	ch 31, 2023			Year ended Man	rch 31, 2022	
	Stage I	Stage 2	Stage 3	Total	Stage 1	Stage 2	Stage 3	Total
ECL allowance - opening balance	5,36,14,099	2,15,83,958	1,77,64,496	9,29,62,553	3,19,90,426	37,25,95,314	**************************************	40,45,85,740
New assets originated or purchased (net)		C VOICE CONTRACTOR	5,54,21,602	5,54,21,602	918,89,69	9,28,489		79,27,305
derecognised	(6,46,73,927)		d	(6,46,73,927)	(1,51,39,865)	(30,44,10,627)	•	(31,95,50,492)
Transfers to State 1	2,15,83,958	(2,15,83,958)	38	r	3,30,46,753	(3,30,46,753)	•	
Transfers to State 2		9811975075E		ē	(18,84,498)	18,84,498		8.
Transfers to Stage 3	(71,19,211)	8	71,19,211	200	(13,97,533)	(1,63,66,963)	1,77,64,496,00	•
Amounts written off	Charles Control Control	100	0.000000000000000000000000000000000000	*	APA 25-140 SAIN	AND SECTION SECTION	CHANGE 4400 187	
ECL attorrance - closing tailmore	34,04,919		8,03,05,309	8,37,10,228	5,36,14,099	2,15,83,958	1,77,64,496	9,29,62,553

The table below shows the ECL charges on financial instruments for the year recorded in the statement of profit and loss based on evaluation stage:

The state of the s		Year ended 31 March 2023	irch 2023		- 50	Year ended 31 March 2022	arch 2022	200
Larection	Stage I	Stage 2	Stage 3	Total	Stage 1	Stage 2	Stage 3	Total
License License	(5,02,09,180)	(2,15,83,958)	6,25,40,813	(92,52,325)	(5,85,06,915)	(24,69,37,355)	(61,78,917)	(31,16,23,187)
Total impairment low.	(5,02,09,180)	(2,15,83,958)	6,25,40,813	(92,52,325)	(5,85,06,915)	(24,69,37,385)	(61,78.917)	(31,16,23,187)
							100	1

Xander Finance Private Limited Notes to the standalone financial statements as at 31st March,2023 (All amounts are in Indian Rupecs unless otherwise stated)

Credit risk exposure analysis

		As at March	31 2023	Same
Particulars	Stage 1	Stage 2	Stage 3	Total
Per portfolio		300000000		227777
Loans	48,71,03,590	====	35,05,15,122	83,76,18,712
Break up into:				
Per sector	L L			
Real estate loan portfolio	44,21,60,998	1.00	35,05,15,122	79,26,76,120
Corporate loan portfolio	4,49,42,592		52	4,49,42,592
Per region				
Maharashtra	**	(40)	39	395
Karnataka	4,49,42,592		1,37,41,806	5,86,84,398
Delhi/NCR	34,14,69,809		33,67,73,316	67,82,43,125
Tamil Nadu	10,06,91,189			10,06,91,189
Total	48,71,03,590		35,05,15,122	83,76,18,712
		As at March	31 2022	
Particulars	Stage 1	Stage 2	Stage 3	Total
Per portfolio	43545 Stone		939333 m	30 MARTINES
Loans	1,89,37,34,433	51,95,88,444	17,35,18,111	2,58,68,40,988
Break up into:				
Per sector	0.0000000000000000000000000000000000000	PACE 1		
Real estate loan portfolio	78,19,75,890	1,16,91,55,155	17,35,18,111	2,12,46,49,156
Corporate loan portfolio	46,21,91,832	(43)	54	46,21,91,832
Per region				
Karnataka	1,26,66,94,568	7.83	325	1,26,66,94,568
Delhi/NCR	1,10,14,83,902			1,10,14,83,902
Tamil Nadu	21,86,62,518			21,86,62,518
Total	1,89,37,34,433	51,95,88,444	17,35,18,111	2,58,68,40,988





Xander Finance Private Listined Notes to the standahoze financial statements as at 31st March, 2023 (All amounts are in Indian Rupees unless otherwise stated)	at 31st March,2023 rwise state()									
46.3 Collateral and other credit enhancements	227									
Collateral and other credit enhancements										
The below tables provide an analysis of the carrent that values of collateral held and credit enhancements.	nt fair values of collateral held a	nd credit enhancem	E							
Type of credit enhancement or collateral	_			Pair value of collate	ral and credit enhan	Pair value of collateral and credit enhancements held under the base case scenario	e base case scenario			
As at March 31 2023	Maximum exposure to credit risk	99	Securities	Bank guarantees	Plant and machinery	Land and building	Book debts, inventory and other working capital items	Sarplus cellateral	Total collateral	Net exposure
Louis	83,76,18,712	333	9	5)		67,06,46,944	1,94,10,17,543		2,61,16,64,487	0.00
Total financial assets at amortised cost	83,76,18,712	4		100		67,06,46,944	1,94,10,17,543	9	2,61,16,64,487	
Other elemities is				-						
Type of credit enhancement or collatoral				Fair value of collate	ral and enodit enhan	Fair value of collateral and crodit enhancements held under the base case scenario	e base case scenario			
As at March 31 2022	Maximum exposure to credit risk	Conh	Securities	Bank guarnations	Plant and machinery	Land and building	Bask debts, inventory and other working capital items	Surplus callateral	Total collateral	Net exposure
Leans	2,58,66,40,968				0.8	4,45,37,46,545	2,70,04,34,217	(8)	7,15,41,80,762	*
Total financial assets at amortised cost	1,58,68,40,988	3				4,48,37,46,545	2,70,64,34,217		7,15,41,80,762	2000
Other commitments	-							()4		





Xueder Figures Private Limited

Notes to the standators Resertal statements as at 20 at March, 2023

(All sensors are to Indian Repres unless otherwise stated)

#### 66.4 Liquidity risk and funding management

Legicity risk is the risk that the Company will recovered difficulties in meeting the obligations associated with its fluorest likelities that are settled by deflucing cash or other Essectial smelt. The Company's approach to manual and stretoed conditions, written incoming unaccognishe linear or staking damage to the Company's approach as in place as Associated Likelity Managemen Committee (ALCO) which fluorises as the operational smill for managing the Balance Short which the performance and risk parameters into driven by the Board and Risk Committee of the Basel. ALCO evoluties Associated on the Store and Risk Committee of the Basel. ALCO evoluties Associated on the course of mix of lightfore, certain the current is necessarily associated on the course of mix of lightfore, certain the current profile of the incremental sectors and lightfore ones. Key placing associated in the Company's approach to managing liquidity risk include () Monitoring the Company's liquidity position on a register beaut, unline a committee of contractual and behavioural modelling of balance short and cash flow information.

(b) Monitoring a legic quality liquid associated performance appropriate disc risklession and limit instantly concentrations.

#### 66.4.3. Liquidity ratios

#### Advances to bornestings ratio

	31-Mar-23	31-Mar-22
You-ord	9 3	2.01
Maximum during the last 12 months	5.99	2.40
Minimum during the last 13 months	25562.0	0.99
Average during the last 12 words:	1.60	1.67

46.4.3. Analysis of financial Babilities by remaining contracted materities
The table below naturation the remaining contracted materials abdition or the reporting date. The assences are green and undiscounted and include inserted accreed. All the reporting date.

#### Materity pattern of habilities as at March 31, 1923:

Particulars	On demand	Less than 3 must to	Over 3 months & up to 6 months	Over 6 months & up to 1 year	Over 1 year & up- to 3 years	Over 3 years & up to 5 years	Over 5 years	Total
Financial liabilities			27-7402-399000	055000000000000000000000000000000000000	53965000	\$100 YEAR (\$100 CO.)		
Trade papables	0 554	1,37,77,230	0. 190	79.7	2001	(40)	200	1,37,77,230
Dobri sociatidos	-				781	(3)		- 5
Borrowings (other than 6th) securities)		E - 1-35 75 km	55 NAV 4V	- TARREST	3200000	- 4	4 .	0.000
Other financial larbitation	3 33	-51,56,893	55,98,750	1,01,68,350	1,06,00,375		1.0	7,15,24,387
Yotal undiscounted financial Subilities	17	1,89,34,163	55,98,730	1,01,68,356	1,06,00,375	1977	200	4,53,01,657

# Maturity patters of liabilities as at March 31, 2022

Particulars	On demand	Len than 3 months	Over 2 reactile & up to 6 reactile	Over 6 months &	Over 1 year A say to 3 years	Over 3 years & up to 5 years	Over 5 years	Total
Persocial liabilities	100000		STREET, STREET,	notenounce)		**************************************		- 4000000
Trade payables		38,31,640	0 140	45			4	38,31,640
Debt securities		5,61,40,412	1.0		74,78,98,480	(#27	9.0	80,40,38,834
Borrowings (other than dahr securities)	0 23	49,90,42,066	CO. Call	7400	3900	8-97	(2)	49,90,43,064
Other Enuncial liabilities		63,06,090	41,01,486	89,18,643	3,00,66,360		5.5	4,95,92,439
Total andiscounted fresocial fabilities		56,53,20,208	41,00,486	89,18,643	77,79,64,783	2457		1,85,63,04,559



Notes to the standalone financial statements as at 31st March,2023 (All amounts are in Indian Rupees unless otherwise stated)

# 46.5 Market risk

Market Risk is the possibility of loss to the Company caused by the changes in the market variables. It is the risk that the value of on and off-balance sheet positions (and hence profits and even financial stability) will be adversely affected simultaneously on a continuous basis with a view to ensuring a proper balance between funds mobilization and their deployment with respect to their a) maturity profiles, b) cost and c) availability. The Company has a detailed ALM policy by environments in equity and interest rate. Asset Liability Management (ALM) is a part of the overall risk management system at the Company and is focused on Market Risk. It implies examination of all the assets and liabilities and it adheres to the same.

# 46.6 Interest rate risk

This is the potential negative impact on the Net Innerest Income and it refers to the vulnerability of financial condition to the movement in inserest rates. Changes in interest rate affect earnings, borrowing costs, value of assets and cash flow. in the cycle i.e. in a rising interest rate scenario, it is advisable to keep variable lending interest rates and keep fixed lending interest rates in a falling interest rate scenario and vis a versa for borrowings. This is a guiding indicator and may Income equivalent to the difference between total interest income and total interest expense due to changes in inserest rates. It is preferable to after the approach of the interest rate policy to betrowers depending on the stage of interest rates. Earnings perspective (impact on P&L) involves analysing the impact of changes in interest rates on reported earnings and borrowings over the life of the asset or liability. This is measured by measuring the changes in the Net Interest be adhered to as much as possible while keeping business interests in mind.

The following table demonstrates the sensitivity to a reasonably possible change in interest rates (all other variables being constant) on the Company's statement of profit and loss and equity.

		31 March, 26.	ch, 2023	31 March, 202;	ch, 2022
Market indices	Change in Interest rate	Impact on profit before tax	Impact on equity	Impact on profit before tax	Impact on equity
	100 Basis Points down	*	*	2,42,44,923	1,68,99,748
INICIAN LAGE	100 Basis Points Up	239	239	(2,42,44,923)	(1,68,99,748)

# 46.7 Operational risk

sourcing to final disbursement and closure has been clearly spell out. Further a proper system of monthly reporting to the Board of Directors and Investors has been established in order to take care of the timely reporting requirements. ALM Policy further defines the duties of the ALCO and ALCO's reporting requirements in order to manage the operational risk. Insurance is also one of the methods to mailgate some elements of operational risk and has been taken for all the Companies are faced with inherent risks arising out of human error, financial fload and natural disasters. Operational risk, though defined as any risk that is not categorized as market or credit risk, is the risk of loss arising from inadequate or falled internal processes, people and systems or from external events. In order to mitigate this, internal control and internal audit systems are used as the primary means. Operational risk events are associated with weak links in internal matrix for each of its operational activities and shall adhere to the same. Effective controls have been established within the Company and these are verified by the internal auditors. One of the major tools in managing operational risk is a well-established internal control system and flow of information, documents and reporting. Accordingly, the Credit Policy has been detailed out to provide a streamlined and process driven method to providing loans. Each activity from loan coentral procedures. The key to management of operational risk lies in the Company has well laid out authorization physical assets of the Company

# 46.8 Integrated risk

Companies are faced with varied categories of risk such as personnel risk, financial risk, financial risk, financial risk, financial risk, financial risk (risks related as attached with various activities, operations and with external risks (risks related to ensures to manage the integrated risk by identifying all risks that affect the implementation of processes and activities attached to an organizational goal; if can assess the overall consequences and adopt measures depending on the level of uncertainty and the existing inherent risk that affects achieving objectives set. Integrated risk mitigation exercise helps to increase efficiency within the organization by administrative or managerial ways, such as better alboration of legislative changes etc.) that may affect overall organization. The main objective to identify integrated risk is to protect assets, ensure containalty of organization's activities and adopting effective risk mitigation strategy. The Company resources.





Notes to the standalone financial statements as at 31st March,2023

(All amounts are in Indian Rupees unless otherwise stated)

#### Note 47: Additional Disclosures required by the Reserve Bank of India ('RBI')

Additional Disclosures as per the guidelines issued by the Reserve Bank of India in respect of Non-Banking Financial (Non Deposit accepting or holding) Systemically important (NBFC-NDSI) as under:

The disclosures are based on the Ind-AS financial statements. Accordingly, the corresponding comparative figures for the previous year have been restated wherever applicable.

# a. Capital funds, risk assets/ exposure and risk asset ratio (CRAR) as at 31 March 2023

Sr.No	Item	31-Mar-23	31-Mar-22
	CRAR (%)	147.54%	85.67%
2	CRAR - Tier I capital (%)	147.41%	84.60%
3	CRAR - Tier II Capital (%)	0.13%	1.07%
4	Amount of subordinated debt raised as Tier-II capital	11 13	
5	Amount raised by issued of Perpetual Debt Instruments		

#### b. Investments

Sr.No	Particulars	31-Mar-23	31-Mar-22
1	Value of investments		
	(i) Gross value of investments		
	(a) in India	1,51,31,34,739	1,98,47,41,928
- 8	(a) outside India	2.50	- WWW-WWW.
	(ii) Provision for depreciation		
= 3	(a) in India		
	(a) outside India		1748
	(iii) Net value of investments		
	(a) in India	1,51,31,34,739	1,98,47,41,928
- 3	(a) outside India		
2	Movement of provisions held towards depreciation on investments		
	(i) Opening balance	343	
	(ii) Add: Provisions made during the year		
	(iii) Less: Write-off/ write-back of excess provision during the year	3 <b>-</b> 3	
	(i) Closing balance	(8)	

# c. Derivatives

The Company has no transactions / exposure in derivatives in the current and previous year.

# d. Disclosures relating to Securitisation

The Company has not entered in securitisation transaction during the year and had no outstanding securitisation transactions for earlier years.



œ/

Notes to the standalone financial statements as at 31st March,2023

(All amounts are in Indian Rupees unless otherwise stated)

#### c. Details of Financial Assets sold to Securitisation / Reconstruction Company for Asset Reconstruction

Sr.No	Particulars	31-Mar-23	31-Mar-22
(i)	No.of accounts (Borrowers)		5
(ii)	Aggregate value (net of provisions) of accounts sold	- 1-0	57,07,88,260
(iii)	Aggregate consideration	##	73,29,74,841
	Aggregate consideration realised in respect of accounts transferred in earlier years	88EN	
(v)	Aggregate gain/loss over net book value	741	16,21,86,581

# f. Details of Assignment transactions

The Company has not undertaken any assignment transactions in the current and previous year.

# g. Details of non-performing financial assets purchase / sold

The Company has not purchased /sold any non-performing financial assets in the current and previous year. However the company has sold 5 loan accounts to an asset reconstruction company in the previous year, details of which are disclosed in (e) above.



O' W.

Xander Finance Private Limited Notes to the standalone financial statements as at 31st March, 2023

(All amounts are in Indian Rupees unless otherwise stated)

#### b. Exposure

#### i. Exposure to Real Estate Sector

(Amount in Rs. crores)

			Or beauty their and that he would
Sr.No	Cutegory	31-Mar-23	31-Mar-22
a)	Direct exposure		
(i)	Residential Mortgages -		
WES.	Landing fully secured by mortgages on residential property that is or will be occupied by the borrower or that is rented	- 02	
(ii)	Commercial Real Estate -	2/20AA16	Section 1
20.303	Lending secured by mortgages on commercial real estates (office buildings, retail space, multi-purpose commercial premises, multi-family residential buildings, multi-tenented commercial premises, industrial or warehouse space, hotels, land acquisition, development & construction etc.). Exposure would also include non-fund based (NFB) limits;	71.00	204.24
(iii)	Investments in Mortgage Backed Securities (MBS) and other securitised exposures -		
- 1	Residential	- 3-	
2	Commercial Real Estate.	- Si	
	Total Exposure to Real Estate Sector	71.00	204.24

#### ii. Exposure to Capital Market

cont in Rs. croces)

			(Amount in its, crores
	Particulars	31-Mar-23	31-Mar-22
(0)	direct investment in equity shares, convertible bonds, convertible debentures and units of equity- oriented mutual funds the corpus of which is not exclusively invested in corporate debt;		
(H)	advances against shares / bonds / debentures or other securities or on clean basis to individuals for investment in shares (including IPOs / ESOPs), conventible bonds, convertible debentures, and units of equity-oriented mutual funds;		
(66)	advances for any other purposes where shares or convertible bonds or convertible debentures or units of equity oriented mutual funds are taken as primary security;	- 3	
(iv)	advances for any other purposes to the extent secured by the collateral security of shares or convertible bonds or convertible debentures or units of equity oriented mutual funds i.e. where the primary security other than shares / convertible bonds / convertible debentures / units of equity oriented mutual funds does not fully cover the advances;		5 548
(v).	secured and unsecured advances to stockbrokers and guarantees issued on behalf of stockbrokers and market makers;	7/2	
(vi)	loans senctioned to corporates against the security of shares / bonds / debentures or other securities or on clean basis for meeting promoter's contribution to the equity of new companies in anticipation of raising resources;	9.8	38
(vii)	bridge loans to companies against expected equity flows / issues;	- 25	(c)
(viii)	all exposures to Venture Capital Funds (both registered and unregistered)	92	100
(ix)	others		
	Total Expasure to Capital Market	0.2	17

# i. Details of financing of parent company products

j Details of Single Borrower Limit (SGL) / Group Borrower Limit (GBL) exceeded by the NBFC The Company has not lent/ invested/ lent and invested in Single Borrower / Single Group of Borrowers in excess of limits prescribed by the RBL

Unsecured Advances
 The Company has not given any unsecured advances against the rights, licenses, authorisations exc.

Registration obtained from other financial sector regulators
 The Company is not registered with any financial sector regulators except with Reserve Bank of India.

m Disclosure of Penalties imposed by RBI and other regulators No ponalties were imposed by the RBI and other regulators during current and previous year.





Xunder Finance Private Limited Notes to the standalone financial statements as at 31st March, 2023

(All amounts are in Indian Rupees unless otherwise stated)

B Provisions and contingencies (shown under the head expenditure in Statement of Profit and Loss):

		27	(Amount in Rs. croves)
Sr.No.	Particulars	31-Mar-23	31-Mar-22
(i)	Provision made towards Income tax	4.62	- PS-5 W/W/C
(ii)	Provision for bonus		
(iii)	Provision for Employee Stock Option Plan (ESOP)	0.63	(0.00)
(tv)	Provision for gratuity	0.10	0.12
(v)	Provision for leave encashment	0.00	(0.05)
(vi)	Provision for expected credit losses (excluding provision towards NPA)	(7.18)	(30.54)
(vii)	Provision towards NPA	6.25	(0.62)
(viii)	Provisions for depreciation on Investment		

Draw Down from Reserves
 There has been no draw down from reserves during the current year and in the previous year.

#### p. Concentration of Advances, Exposures and NPAs

#### i) Concentration of Advances

		Amount in Rs. crores)
Particulars	31-Mar-23	31-Mar-22
Total Advances to twenty largest borrowers	75.39	249.39
Percentage of Advances to twenty largest borrowers to Total Advances	100%	100%

#### ii) Concentration of Exposures

	(Amount in Rs. crores)
31-Mar-23	31-Mar-22
75.39	249.39
100%	100%
	75.39

#### iii) Concentration of NPAs

		(Amount in Rs. crores)
Particulars	31-Mar-23	31-Mar-22
Total of Exposures to top four NPA accounts	27.02	15.58

#### iv) Sector-wise NPAs (% of NPA to Total Advances in that sector)

Particulars	31-Mar-23	31-Mar-22
Agriculture & allied activities	4	
MSME	- 15 C7+00	- 10
Corporate horrowers	27.02	15.58
Services	34 1	- 3
Unsecured personal loans	2	9.0
Auto loans		- 30
Other personal loans		- 27

v) Mo	Movement of NPAs		(Amount in Rs. crores)			
Partic	culars	31-Mar-23	31-Mar-22			
(i)	Net NPAs to Net Advances (%)		· · · · · · · · · · · · · · · · · · ·			
(11)	Movement of NPAs (Gross):					
(a)	Opening balance	17.35	× ×			
(b)	Additions during the year	30.64	107.53			
(c)	Reductions during the year (loans written-off)	12.94	.90,18			
(d)	Closing balance	35,05	17.35			
(iii)	Movement of Net NPAs		S			
(a)	Opening balance	15.58				
(b)	Additions during the year	29.93	72.65			
(c)	Reductions during the year	18.48	57.08			
(d)	Closing balance	27.02	15.58			
(iv)	Movement of provisions for NPAs (excluding provisions on standard assets)					
(a)	Opening balance	1.78	V 40			
(b)	Provisions made during the year	6.25	34.87			
(c)	Write-off / write-back of excess provisions	9	33.10			
(d)	Closing balance	8.03	1.78			







Notes to the standalone financial statements as at 31st March,2023 (All amounts are in Indian Rupees unless otherwise stated)

vi) Reconcilization of Asset Classification as per provisions required under Income Recognition, Asset Classification and Provisioning ("IRACP") and impairment allowances as per Ind AS 109

Asset Classification as per RBI Norms	Asset Classification as per Ind AS 109	Gross earrying Amount as per Ind AS	Loss Allowances (Previsions) as required under Ind AS 109	Net Currying Amount	Provisions required as per IRACP norms	Ind AS 109 provisions and IRACP norms
(1)	(2)	(3)	(4)	(5) ~ (3) - (4)	(6)	(7) = (4) + (6)
Performing Assets	3	0.000	1 9			
Standard	Stage 1	48,71,03,590	34,04,919	48,36,98,671	19,50,291	14,54,628
Standard	Stage 2		300	- 22		
Subtotal		48,71,03,590	34,64,919	48,36,98,671	19,50,291	14,54,628
Non-Performing Assets (NPA)		7				
Substandard	Stage 3	25,46,97,858	5,85,80,509	19,61,17,349	5,09,39,572	76,40,937
Doubtful - up to 1 year	Stage 3	9,58,17,264	2,17,24,801	7,40,92,463	1,38,90,726	28,34,074
I to 3 years	Stage 3				1000000	
More than 3 years	Stage 3	<ul> <li>ingend@bt</li> </ul>	C SSACONE C	20000000		
Subtotal for doubtful	7,000,000	9,58,17,264	2,17,24,801	7,40,92,463	1,88,99,726	28,34,074
Loss	Stage 3			201	(4)	- V
Subtotal for NPA			8.0	- 50	14	
Other items such as guarantees, loan commitments, etc. which are in the	Stage 1		***	- 40	- 400	
scope of Ind AS 109 but not covered under carnet Income Recognition,	Stage 2			*00		2.5
Asset Classification and Provisioning (IRACP) norms	Stage 3		20	5.		10*
Subtotal					74.7	
	Stage 1	48,71,03,590	34,04,919	45,36,98,671	19,50,291	14.54.628
Losses	Stage 2	103192003009	240.4545	- cabachanda. r	10,000,000	7454
Total	Stage 3	35,05,15,122	8,03,05,309	27,02,09,813	6,98,30,298	1,94,75,011
k - 1	Total	83,76,18,712	8,37,10,228	75,39,08,484	7,17,89,589	1,19,29,640

q. Overseas Assets (for those with Joint Ventures and Subsidiaries abroad).
The Company has not invested in overseas assets in the current and previous year. There are no outstanding investments from earlier years.

Off-balance Sheet SPVs aparament by the Company
The Company has no off-balance sheet SPV in the current and previous year.

b Disclosure of Complaints
The Company has not received any complaints in the current and previous year.



Notes to the standalone fluorial statements as at 31st March,2023 (All annuats are in Indian Rupees unless otherwise stated) Nander Figures Private Limited

t. Ratings assigned by credit rating agencies and migration of ratings during the year

Instruments	Credit Rating Agency	As on March 31, 2023	As on March 31, 2022
Long Term Borrowing Programme	KRA Limited	*	[DCRA] BBB+ (Stable).
Short Term Borrowing Programme	KRA Lented		A CONTRACT OF CONT

a. Statement on Asset Liability Management

Maturity pattern of certain items of assets and liabilities as at 31 March 1923

			The same of the sa			-					ŀ	
Sr.No	m m	0-7 days	8-14 days	15 days to 1 month	Over I month to 2	Over 2 months up to 3 months	Over 3 months to 6 months	Over 6 months to 1 year	Door 1 year to 5 years	Over 3 years to 5 years	Over 5 years	Total
-	Deposits	*		1	*	×	*		200		35340	0.00
-	Advances	900	0.48	277		3,14	39'62	24.40	20.86			78.39
3	Investments	2	6				7.73	89.25	42.33		12.00	151,31
TT.	Benowings	200		2.4		30	27 F					
	Foreign Cummos assets	228	25				+			N. Contract of the contract of	V.	
9	Foreign Common habilities				*	35	•			20.0	100	70

Restructured advances
The Company has retriactured the following accounts paramete to RBI notification - RBI2000-21116 DOR No BP BC3721 04 048/2000-21 dated 6 August 2020
Disclosure parameter to RBI notification - RBI2000-217 6 DOR No BP BC3721 04 048/2010-21 dated 6 August 2020

Type of barrawer	(A)	(8)	(0)	(0)	(3)
	Number of accounts where resolution plus has been implemented under this window	Exposure to secousts mentioned at (A) before implementation of the plan	Of (B), aggregate ansual of debt that was converted into other ascartities	Additional funding sarctioned, if any, including between invocation of the plan and implementation	Increase in provisions on account of the implementation of the resolution plan
Personal Loans				2	50
Carporate persons	8	105.86			
of which, MSMEs	1.00				30
Others	S	105.86		12	
Total		105,86			

this facility, half of the provisions may be written back upon the borrower paying at least 20 per cent of the residual debt without slipping into NPA year implementation of the plan, and the remaining half may be written back upon the homower paying another 10 per cent of the residual debt without alipping into NPA subsequently. The above berossers have paid more than 20 per cent of the residual debt and brace \* As per the RBII mortification - RBI2000-21/16 DOR, No. RP BC/3/21 04 048/2000-21 dated 6 August 2000, in case of futura resolved under the additional provision required under the resolution plan has been written back.

Freed Reporting 5

As required to be reported by the Chapter II paragraph 5 fee Monitoring of fleads in NBFCs (Reserve Bank) Directions, 2016, there have been no thanks noticed / reported during current and previous year

The Company has not disbursed any loans against the security of gold ď.





Xander Finance Private Limited Amender to the standarous financial statements as at 31 March 2023

Schedule to the Statesial statements or required under Master Direction - Non-Banking Financial Computy - Systemically Important Non-Deposit taking Computy and Deposit taking Company (Reserve Bank) Directions, 2016.

	Particulars			UNIVERSITY 1	ACC. 10 CO. 10 C
	Liabilities Side				
90	Loans and advances assited by the neo- banking financial company inclusive of informal accrused thereon but not paid:	Amount Outstanding			
	(a) Debentures: Second		8	80,40,38,814	100
	( Other than fiding within the meaning of public decemb)	120	35:	1.0	
	(h) Deferred Credits	8	12	10	0.55
	(c ) Term Louis	(%)	- 92	59	5.285
	(d) Inter-corporate loans and horrowing	33	⊕	- 9	
	(e) Conspectal Paper	(8)	35	N*	
	(f) Other Louis (Cash Credit/ Working Capital Demand Louis Facilities)	22	- 89	49,90,42,066	530
	Assets Side				
2)	Break-up of Luses and Advances including bills receivables (other thus those included in (4) below) (a) Secured (b) Unsecured				,78,435
3)	Break up of Lessee Assets and stock on hire and other sosets counting sowards AFC activities			8	5
	Conse assets including lease restals under tander debtors     (a) Financial losse     (b) Operating lease     (ii) Stock on hire including hire charges under ready debtors     (a) Assets on hire     (b) Repossessed Assets     (iii) Other loans counting rewards AFC activities				
	(a) Louns where assets have been represented (b) Louns ofter than (a) above				



ax

Xunder Finance Private Limited
American is the standahore financial statements as at 31 March 2023 Schedule to the financial statements as required under Master Direction - Non-Banking Financial Company - Systemically Important Non-Deposit taking Company and Deposit taking Company (Reserve Bank) Directions, 2016 4) Break-up of Investments Amount Outstanding

Current Investments	3.9		
1. Quested:			
(0 Shares : (a) Equity	3	2	
(b) Preference		22	
(ii) Debensurer and Bonds	100	- 23	
(iii) Units of routeal funds	38	23	
(iv) Government Securities	28	22	
(v) Others (please specify)	@ I	<b>a</b>	
2. Unasanol.			
(i) Shares : (a) Equity	8	28	
(b) Preference	- 62	100	
(ii) Dehestures and Bonds	83	8	
(iii) Units of mutual funds	- 8	55	
(iv) Government Securities	59	8	
(*) Others (please specify)	8	(16)	
Long Term investments			
I. Quanti			
(i) Sharon : (a) Equity	2	48	
(b) Preference	- F	0	
(ii) Dehentares and Bonds	3	(3)	
(iii) Units of mutual funds	\$ T		
(iv) Government Securities	32	-	
(v) Others (pikase specify)	- 8	160	
2 Linquited.	4305000000	000000000000000000000000000000000000000	
(i) Shares : (a) Equity	12,80,00,900	12,00,00,000	
(b) Preference	3	160	
(ii) Dehectures and Bonds	3	120	
(iii) Units of mutual funds	- 32	123	
(iv) Government Securities	85	4-3	
(x) Others	1,99,31,34,799	186,47,41,928	



Number Physics Private Limited American to the standalone Sciencial Statements as at 31 Merch 2023

Schedule to the financial statements as required under Manter Direction - Non-Banking Financial Company - Systemically Important Non-Deposit taking Company and Deposit taking Company (Reserve Bank) Directions, 2016

5)					0		
	Catagory	Amen	t set of provisions 31 March 2023	as at	Amour	ot act of pravisions 31 March 2022	45 M.
	1. Related Partice	Secured	Unsecured	Total	Secured	Unseruned	Tens
	(a) Subsidiaries (b) Companies in the same group (c) Other related parties			Ů.	19	9	- 5
	Total	- 2	9		13	\$	- 5
	Other than related parties     Less: Provision for sub-standard assets:	75,39,98,484		75,39,08,484	2,49,38,78,435	8	2,49,38,78,435
	Total	75,39,85,484	38	75,30,68,684	2,49,38,78,435	2	2,49,38,78,435
	Total	75,39,85,484	-	75,39,08,484	2,49,38,79,435	- 30	3,49,38,78,435
0	Investor group-wise classification of all investments (current and long term) in shares	henesse of	At at 31 March 2023		poeta o mesta	As at 31 March 2022	
	Category	Musket Value / Break NAT		Book Value (Net of Provisions)	Market Value / Break NA		Book Value (Net of Provisions)
	1. Related Parties						
	(a) Subsidiaries (b) Companies in the same group (c) Other related parties		12,00,00,000	12,66,01,000	2.	12,00,00,000	12,00,00,000
	2. Other than related parties		1,39,31,34,739	1,39,31,34,739	8	186,47,41,928	186,47,41,528
	Tetal		151,31,34,739	1,51,31,34,739	4,739 195,47,41,938		1,98,47,41,528
7)	Other Information			900			
	- Construction			As at 31 March 2023	As at 31 March 2022		
00	Gross Non-Performing Assets						
_{	(a) Related parties (b) Other then related parties			35,05,15,122	17,35,18,111		
60-	Net Non-Performing Assets						
	(a) Related parties (b) Other than related parties			27,02,09,812	15,57,53,615		
00	Assets acquired in satisfaction of debt		- 31	21,84,76,558	32,79,28,652		

For RAVI RAZAN & CO. LLP ICAI Firm's Regelection number: 009073N/NS00320 Chartered Againstants

New Dally

Ravi Gottal

Partner Membership No. 514254 UDIN 23514254BGSKYP2010

For and on behalf of the Board of Directors of Xander Finance Private Limited Maga

Tariq Chinay Director DIN No. 08830666

Major Sogi Director DIN No.: 63341036

Marsi Gaudhi Corgany See

Place Murrhu

Place - New Delhi Date - June 28, 2023

Date - June 28, 2023

Notes to the standalone financial statements as at 31st March, 2023

(All amounts are in Indian Rupees unless otherwise stated)

#### Note 48: Public disclosure on Liquidity Risk Management of the Company

#### (i) Funding concentration based on significant counterparty (both deposits and borrowings)

(Amount in Rs. crores)

Sr. No.	Number of Significant Counterparties	Amount	% of total deposits	% of total borrowings
E	2.1		0%	100%

Note: A "Significant counterparty" is defined as a single counterparty or group of connected or affiliated counterparties accounting in aggregate for more than 1% of the NBFC-NDSI's,

#### (ii) Top 20 large deposits (amount in Rs. crores and % of total deposits)

The Company is a non-deposit taking systemically important non banking finance company and does not accept any deposits from the public

#### (iii) Top 10 borrowings (amount in Rs. crores and % of total borrowings)

Type	Sanctioned	Drawn	Outstanding	% of total borrowing
3240	- Differential	Diamo	Caccanaing	An on some positioning

#### (iv) Funding concentration based on significant instrument/product

(Amount in Re conce)

Name of the Instrument	Amount	% of total borrowings
	0.00	

A 'significant instrument/product' is defined as a single instrument/product of group of similar instruments/products which in aggregate amount to more than 1% of the NBFC-NDSI's, NBFC-Ds total liabilities and 10% for other non-deposit taking NBFCs

#### (v) Stock Ratios:

#### (a) Commercial papers as a % of total public funds, total liabilities and total assets

The Company has not raised any funds through issuance of Commercial Papers (CPs) and hence this disclosure is not applicable.

#### (b) Non-convertible debentures (original maturity of less than one year) as a % of total public funds, total liabilities and total assets The Company does not have any Non-convertible debentures with original maturity of less than one year and hence this disclosure is not applicable

# (c) Other short-term liabilities, if any as a % of total public funds, total liabilities and total assets (Amount in Rs. crores)

Short term liabilities (Amount in Rs. Crores)	% of Total Liabilities	% of Total Assets	% of Public Funds
3.98	0.99%	0.99%	0.00%

The above stated 'Other short-term liabilities' do not include each credit facilities.

### (vi) Institutional set-up for liquidity risk management

The Company has a board approved Asset - Liabilities Management Policy which outlines various parameters for Liquidity Risk Management.



Notes to the standalone financial statements as at 31st March,2023

(All amounts are in Indian Rupees unless otherwise stated)

Note 49: Earnings and expenditure in foreign currency (on accrual basis)

During the year, the Company has incurred foreign currency expenditure of Rs 17,05,138 (Previous year Rs 3,91,230). The Company did not have any foreign exchange earnings.

Note 50: Net dividend remitted in foreign exchange

Year of remittance (ended on)	March 31, 2023	March 31, 2022
Period to which it relates	1 April 2022 to 31	1 April 2021 to 31
	March 2023	March 2022
Number of non-resident shareholders	4	
Number of equity shares held on which dividend was due	14,72,40,866	14,72,40,866
Amount remitted (in USD)	46.87,010	1,50,02,570
Amount remitted (in INR)	38,78,50,110	111,84,41,619
Amount remitted is not of applicable witholding taxes		

Note 51: Segment information

The Company is primarily engaged in the business of financing and accordingly there are no separate reportable segments as per Ind AS 108 dealing with Operating segment.

Note 52: Dues payable to Micro, Small and Medium Enterprises

There are no amounts that need to be disclosed in accordance with the Micro Small and Medium Enterprise Development Act, 2006 (the 'MSMED') pertaining to micro or small enterprises, as no supplier has intimated the Company about its status as micro or small enterprises or its registration with the appropriate authority under MSMED.

Particulars	As at March 31, 2023	As at March 31, 2022
Principal and interest amount remaining ungoid	-	
Interest due thereon remaining unpaid		

Note 53:

The Code on Social Security, 2020 ('Code') relating to employee benefits during employment and post-employment benefits received Presidential assent in September 2020. The Code has been published in the Gazette of India. However, the date on which the Code will come into effect has not been notified and the final rules/interpretation have not yet been issued. The Company will assess the impact of the Code when it comes into effect and will record any related impact in the period the Code becomes effective.

Note 54:

The Board of Directors at its meeting held on 28th April, 2023 approved buy-back of equity shares amounting to INR 75 crores subject to approval of the members of the Company (Maximum buy-back size, excluding transaction costs and tax on buy-back) at a price of INR 21 per equity share (Maximum buy-back price). The buy-back was offered to the equity shareholders of the Company in proportion of the shares held by each shareholder.

Shareholders' approval was obtained on May 2, 2023

The said buy-back was made out of the Securities Premium account. The buyback of equity shares commenced on May 6, 2023 and was completed on May 12, 2023

Note 55:

The Company forsess that the business will require lesser capital as it plans to disburse loans of a lower ticket size along with syndication and advisory deals.

Note 56

Figures for the previous year have been regrouped, rearranged or reclassified, where necessary to conform to the current year's classification.

For RAVI RAJAN & CO. LLP

ICAI Firm's Registration number: 009073N/N500320

New Delhi

Chartered Accountants

Ravi Gejrat Partner

Place:- New Delhi

Date: - June 28, 2023

Membership No. 514254

UDIN:23514254BGSKYP2010

For and on behalf of the Board of Directors of Xander Finance Private Limited

Tariq Chinoy Director

DIN No.: 08830666

Mansi Gandhi Company Secretary

Place: Mumbai Date:- June 28, 2023 Hajesh Jogi Director

DIN No.: 03341036